Manuscript

Click here to view linked References

1	Changing knowledge, attitudes and behaviours towards cytomegalovirus in
2	pregnancy through film-based antenatal education: A feasibility randomised
3	controlled trial of a digital educational intervention
4	Anna Calvert, MRCPCH, ^{1,2} Tushna Vandrevala, PhD, ³ Robin Parsons MSc, ^{1,2} Victoria Barber,
5	PhD, ³ Alex Book, MBA, ⁴ Gayle Book, BSc, ⁴ David Carrington, FRCPath, ² Vanessa Greening
6	BSc ^{1,2} Paul Griffiths, FRCPath, DSc, ⁵ Danielle Hake, ^{1,2} BSc, BSocSc, Asma Khalil, MD(Res),
7	MRCOG, ^{1,2} Suzanne Luck MD (Res), ^{1,6} Amy Montague MSc, ³ Caroline Star BA, ⁷ Irina Chis Ster
8	PhD, ⁸ Sharon Wood BA (Hons), ⁷ Paul T. Heath FRCPCH, ^{1,2} Christine E. Jones FRCPCH, PhD, ^{1,9}
9	¹ Paediatric Infectious Diseases Research Group, St George's, University of London, London,
10	UK
11	² St George's University Hospitals NHS Foundation Trust, London, UK
12	³ Department of Psychology, Kingston University, Kingston-Upon-Thames, UK
13	⁴ Parent caring for a child with congenital CMV infection, UK
14	⁵ University College London, Medical School, Institute of Immunity and Transplantation,
15	London, UK
16	⁶ Kingston Hospital NHS Foundation Trust, Kingston-Upon-Thames, UK
17	⁷ CMV Action
18	⁸ Institute of Infection and Immunity, St George's University of London
19	⁹ Faculty of Medicine and Institute for Life Sciences, University of Southampton and NIHR
20	Southampton Clinical Research Facility and NIHR Southampton Biomedical Research Centre,
21	University Hospital Southampton NHS Foundation Trust, Southampton, UK
22	Address for correspondence: Anna Calvert, Paediatric Infectious Diseases Research Group,
23	St George's, University of London, Cranmer Terrace, London, SW17 ORE, UK. E-mail:
24	acalvert@sgul.ac.uk. Phone number: 02087253887
	2 3 4 5 6 7 8 9 10 11 12 13 14 15 16 17 18 19 20 21 22 23

1 Abstract

2 Background

Congenital cytomegalovirus (CMV) is the most common congenital infection globally, however information about CMV is not routinely included in antenatal education in the United Kingdom. This feasibility study aimed to gather the essential data needed to design and power a large randomised controlled trial (RCT) to investigate the efficacy of a digital intervention in reducing the risk of CMV acquisition in pregnancy. In order to do this, we carried out a single-centre RCT, which explored the knowledge, attitudes and risk reduction behaviours in women in the intervention and treatment as usual groups, pre- and post-intervention. Methods

12 CMV seronegative women living with a child less than four years of age, receiving antenatal 13 care at a single UK tertiary centre, were randomised to the digital intervention or 'treatment 14 as usual' groups. Participants completed questionnaires before the digital intervention and 15 after, at 34 gestational weeks, and responses within groups and between groups were 16 compared using tailored randomisation tests. CMV serology was tested in the first trimester 17 and at the end of pregnancy.

Results

Of the 878 women screened, 865 samples were analysed with 43% (n=372) being CMV seronegative and therefore eligible to take part in the RCT; of these, 103 (27.7%) women were enrolled and 87 (84%) of these completed the study. Most participants (n=66; 64%) were unfamiliar with CMV at enrolment, however at 34 gestational weeks, women in the intervention group (n= 51) were more knowledgeable about CMV compared to the treatment as usual group (n=52) and reported engaging in activities that may increase the

	-		
1 2	2	pregnant women. Overall, four participants seroconverted over the course of the study: tw	wo
3 4 5	3	from each study group.	
5 6 7	4	Conclusions	
8 9 10	5	A large multi-centre RCT investigating the efficacy of a CMV digital intervention is feasible	in
11 12	6	the United Kingdom; this study has generated essential data upon which to power such a	
13 14 15	7	study. This single-centre feasibility RCT demonstrates that a digital educational intervention	on
16 17	8	is associated with increase in knowledge about CMV and can result in behaviour change	
18 19 20	9	which may reduce the risk of CMV acquisition in pregnancy.	
21 22 23	10	Trial registration: Clinicaltrials.gov: NCT03511274	
24 25	11		
26 27 28	12	Key Words:	
29 30	13	Cytomegalovirus; congenital infection; pregnancy; antenatal education; feasibility	
31 32 33	14		
34 35	15	Background	
36 37 38	16	Congenital cytomegalovirus (CMV) is the commonest congenital infection globally and has	; a
39 40 41	17	birth prevalence of 0.3-1% (1-3). Congenital CMV (cCMV) can occur following the first	
42 43	18	infection with CMV during pregnancy (primary CMV infection), after reactivation of CMV	
44 45 46	19	acquired previously or following infection with a different strain of CMV (secondary CMV	
47 48	20	infection). The risk of transmission to the fetus is significantly higher in primary infection	
49 50 51	21	than in secondary infection (4). Despite this, globally more infants with cCMV are born to	
52 53	22	mothers with secondary infection than with primary infection due to the high CMV	
54 55 56	23	seroprevalence in many parts of the world (4). CMV is transmitted through contact with	
57 58	24	infected bodily fluids and those people who have a child, or children, already are at	
59 60 61			
62 63 64			3
b4			-

3

1 risk of CMV transmission less frequently. The digital intervention was highly acceptable to increased risk of acquiring the infection, primarily through contact with infected saliva or urine from their young child (5).

The clinical spectrum of cCMV at birth is wide: around 85% of infants will be 'asymptomatic' and 15% will have symptoms at birth (6). Long term sequelae occur in about 40-60% of babies who are symptomatic at birth, and 10-15% of babies who are asymptomatic (2). The most common long-term effect of cCMV is sensorineural hearing loss, with cCMV being the most frequent non-genetic cause of sensorineural hearing loss and the only preventable cause (7). cCMV represents a significant public health problem, but there are currently no licensed vaccines and no routinely recommended treatments for antenatal CMV infection. The United Kingdom (UK) has no national screening programme for CMV for pregnant women or infants and women are not routinely counselled about CMV risk reduction measures.

Antenatal education about CMV risk reduction may provide a significant opportunity to reduce CMV infection in pregnancy and consequently reduce the incidence of cCMV. In a recent systematic review, seven studies were identified which investigated preventative hygiene-based interventions in pregnancy or in women of child-bearing age (8). This concluded that hygiene-based interventions in pregnancy could play a useful role in primary prevention of CMV infection in pregnancy, however the studies were too heterogeneous in terms of study population, intervention and outcome to form firm conclusions on the relative impact of such interventions. Additionally, the majority of interventions would not be easily translatable to routine antenatal care, without the provision of significant additional resources.

	1	A randomised controlled trial (RCT) using an acceptable educational intervention - which
1 2	2	can be subsequently integrated into routine care in the UK - is urgently needed.
3 4	3	RACE FIT (Reducing Acquisition of CMV through antenatal Education) was designed to
5 6 7	4	inform the feasibility and design of a large-scale RCT in a UK setting to investigate the
8 9 10	5	efficacy of the educational intervention on the risk of acquiring CMV infection in pregnancy.
11 12	6	It was designed in two phases, the first of these involved in-depth interviews with pregnant
13 14 15	7	women and the families of children affected by cCMV. These interviews explored their
16 17	8	knowledge and attitudes about CMV, and perspectives on infection prevention in
18 19 20	9	pregnancy, in order to prioritise themes to include in the intervention (9, 10). From these
21 22 23	10	findings, a script was produced and the digital intervention developed as a short educational
24 25	11	film through an iterative process involving review by pregnant or recently pregnant women,
26 27 28	12	families affected by CMV, and knowledge experts. The aim of this second phase of RACE FIT
29 30	13	was to test the digital intervention in a feasibility study where women were randomised to
31 32 33	14	the intervention or 'treatment as usual' groups, in order to provide information about
34 35 36	15	recruitment and conduct of a future trial, assess the acceptability of the educational
37 38	16	intervention and explore changes in knowledge, attitudes and behaviours in the two groups.
39 40 41	17	We also determined CMV seroconversion in both groups. The overarching aim was to
42 43	18	inform the feasibility and design of a large-scale randomised controlled trial (RCT) in a UK
44 45 46	19	setting to investigate the efficacy of the digital, antenatal educational intervention on the
47 48 49	20	risk of acquiring CMV infection in pregnancy.
50 51	21	
52 53 54	22	Methods
55 56 57	23	Study setting and screening
58 59		
60 61 62		
63 64		5

We recruited from a single teaching hospital in an ethnically diverse area of South-West London. We approached women in their first trimester of pregnancy who were attending antenatal clinics between September 2018 and September 2019; women who lived with a child or children less than four years of age were asked for their consent for CMV serology to be undertaken on an additional blood sample. All women in the study were tested for both CMV IgG and IgM antibodies. Women who were seronegative (no evidence of previous CMV infection; IgG negative) were invited to take part in the RCT; those who were CMV IgG positive and CMV IgM negative were not eligible to take part and those who were CMV IgM positive had additional serology undertaken including CMV IgG avidity testing. Women with serological evidence of recent CMV infection were referred for counselling and further investigation under an established routine clinical pathway. Eligibility Women were considered to be eligible for the RCT if they were aged over 18, pregnant, willing and able to provide informed consent, seronegative for CMV, having no documented immunodeficiency, living with at least one child aged less than four and willing to be followed up until delivery. Randomisation After providing informed consent, participants were randomised in a 1:1 ratio to the intervention or treatment as usual group using the randomisation service provided by the King's College Clinical Trials Unit. The randomisation sequence was computer generated.

21 Neither the participant nor the researcher was blinded to group allocation.

22 Study materials

23 Participants who were randomised to the intervention group watched the educational film -

24 developed in phase one - at their first study visit. The film was made up of three parts: a

presentation of facts about CMV, including prevalence and routes of transmission; families of affected children telling their stories; and advice provided about how the risk of infection could be reduced. Participants in the treatment as usual group viewed a series of slides about influenza vaccination in pregnancy. Influenza vaccination is routinely recommended in pregnancy in the UK and all pregnant women receive information about this as part of routine care.

7 Study design

8 The study was approved by the NHS Health Research Authority and South-Central Oxford
9 Research Ethics Committee (16/SC/0683).

Women had their first study visit at home or in clinic before 16 gestational weeks. Following informed written consent, all participants completed a questionnaire and were then randomised into either the intervention or treatment as usual groups. Participants then either watched the digital educational intervention (intervention group) or reviewed a series of slides about influenza vaccination in pregnancy (treatment as usual group) and then immediately completed a second questionnaire about the materials they had been presented with. At 34 gestational weeks, participants completed a final online questionnaire. Within two weeks of delivery a blood sample was obtained from all participating mothers. This was tested for CMV specific IgG and IgM antibody to assess for seroconversion over the study period. Clinical follow up was organised for those participants and their infants who were found to have seroconverted since initial screening.

22 Measures

23 Participant demographics

	1	Information was collected about age, marital status, ethnicity, length of residence in the UI	٢,
1 2	2	qualifications, number of previous pregnancies, number of children under four years of age	ē
3 4 5	3	and whether participants worked regularly with children as part of their job.	
6 7	4	Familiarity with CMV	
8 9 0	5	At baseline, participants indicated how familiar they were with a range of conditions	
	6	affecting newborns, including CMV, and about how common they thought these conditions	5
1 2 3 4 5 6 7	7	were (11).	
_6 _7 _8	8	Response to materials	
-9 20	9	At the first study visit, the intervention group provided their responses to the educational	
21 22 23	10	film by indicating their level of agreement with a range of statements.	
24 25 26	11	For the following domains, participants in both groups were asked for their responses at	
27 28	12	baseline and at 34 weeks:	
29 30 31	13	Knowledge of CMV:	
32 33	14	Participants were asked to specify their level of agreement with 12 statements about CMV	
34 35 36	15	(11). These included both true and false statements.	
37 38 39	16	Perceived severity and susceptibility	
10 11	17	Participants were asked to indicate their level of agreement with statements about the	
12 13 14	18	severity of CMV and their perceived susceptibility to CMV.	
15 16	19	Anxiety and depression scores	
17 18 19	20	Participants were asked to indicate how they had been feeling recently using the Kessler	
50 51	21	Psychological Distress Scale (12) and the Edinburgh Postnatal Depression Scale (13).	
52 53 54	22	Daily activities	
55 56 57			
57 58 59			
50 51			
52 53			
54 54			8

	1	Participants were asked how often they engaged in a range of behaviours (11) relating to
2	2	contact with a child's saliva, urine or faeces. At 34 gestational weeks, participants were
3	3	asked to indicate how hard it had been to make the suggested behavioural changes.
5	4	Laboratory methods
3 9)	5	CMV IgM and IgG were measured using the Roche Elecsys assay, according to
2	6	manufacturer's instructions. For individuals who were found to be CMV IgM positive
3 1 5	7	further testing was performed for IgG avidity using the VIDAS CMV IgG avidity 11 assay.
5	8	Data collection and analysis
)	9	Study data were collected and managed using REDCap electronic data capture tools hosted
2	10	at St George's, University of London.
1	11	Statistical analyses
5 7 3	12	Data were graphically explored and summarised. Anxiety and depression scores, which
)	13	exhibited a wide range of values (additive scores), were treated as continuous data.
2	14	Outcomes reflecting measurements for familiarity, attitudes, behaviour and knowledge
1 5 5	15	were of ordinal type. Missing responses were assessed for each variable of interest. Both
7	16	per-protocol (PP) and intention-to-treat (ITT) analyses were conducted (14). Given the
) _	17	randomisation, permutation tests have been conducted for between groups comparisons
23	18	assuming that the missing observations were completely at random (14-18). Similar
5	19	assumptions were considered for within groups' comparisons. The PP and ITT analyses did
7 3 2	20	not show markable qualitative differences for any of the outcomes.
)	21	This study aimed to detect potentially important signals to be investigated in a larger trial
2 3 1	22	and was not designed as a hypotheses testing study. Given the exploratory phase of this
5	23	research, classical Bonferroni corrections for multiple outcome testing were not applied.
/ 3 9		
)		
3		

	1	All analyses and graphics have been produced using STATA 16 (StataCorp. 2019. Stata
1 2	2	Statistical Software: Release 16. College Station, TX: StataCorp LLC).
3 4 5	3	
6 7	4	Results
8 9 0	5	Screening for participation
1 2 3	6	A large number of women were approached about the study (n=3975), of whom 878 (22%)
4 5 6	7	had a blood sample taken for CMV serology, Figure 1.
7 8 9 0 1	8 9 10 11	<figure 1=""> CMV Cytomegalovirus; FMU Fetal Medicine Unit Figure 1: CONSORT flow diagram</figure>
2 3 4	12	The most common reason for ineligibility for blood sampling was not living with a child aged
5 6 7	13	less than four (n=2751; 88.8%).
8 9	14	Overall, 43% (n=372) of participants were seronegative and eligible to be approached about
0 1 2	15	participation in the RCT and 57% (n=493) of women were seropositive. Of all the women
3 4 5	16	screened, ten (1.16%) had evidence indicating recent infection, within the last three
6 7	17	months, and were referred to the Fetal Medicine Unit for further clinical investigation.
8 9 0	18	Details of ethnicity were available for 532 women screened. The proportion of women who
1 2	19	were seronegative varied by self-defined ethnicity: 61% White British (n=172), 39% White
3 4 5	20	Other (n=32), 6% Black (n=3), 22% South Asian (n=21), 14% Asian Other (n=2), 46% Mixed
6 7 8	21	(n=6).
9 0	22	Feasibility randomized controlled trial
1 2 3	23	Of the 372 women who were CMV seronegative, 103 women consented to participate in the
4 5	24	RCT (27.7%), of whom 87 (84%) participants completed the study (Figure 1). Study
6 7 8	25	completion was defined as collection of a final blood sample or completion of a 34-week
9 0 1 2	26	questionnaire. Recruitment ended at the conclusion of the pre-defined recruitment period
∠ 3 4		10

2 number.

3 Participant characteristics

4 The demographic characteristics of the participants are shown in Table 1.

5 Table 1: Demographic characteristics of participants

<Table 1>

7 INT Intervention group; TAU Treatment As Usual group

8 Familiarity with CMV and other conditions

9 On enrolment to the study, most participants who responded were unfamiliar with CMV;

10 64% (n=66) of participants reported that they were 'not at all familiar' with CMV compared

11 with 1% (n=1) for Trisomy 21, 9% for rubella (n=9), 13% (n=13) for listeria and 32% (n=32)

12 for toxoplasmosis. There was no evidence to suggest any difference between the

13 distribution of the responses in the two randomisation groups (Supplementary Figure 1).

14 Participant's knowledge about CMV

Knowledge about how CMV is transmitted and what effect congenital CMV can have on infants was consistent between randomisation groups, with no differences at baseline. At 34 gestational weeks, knowledge about CMV was significantly different between participants in the intervention group and participants in the treatment as usual group; a higher proportion of participants in the intervention group correctly agreed that CMV can be spread through saliva and urine, and could cause hearing loss and adverse neurodevelopmental outcomes, Table 2. Within the intervention group, there was a significant difference in knowledge about transmission of CMV and the potential consequences of congenital CMV for the infant or child, at baseline compared to 34 gestational weeks, Table 2. Knowledge about how CMV can be transmitted was also different at 34 gestational weeks compared to baseline in the treatment as usual group,

however there was not a significant difference in knowledge about the impact of CMV on hearing and development in this group, suggesting the participants gained some knowledge

about CMV during the study period, despite not being exposed to the intervention, Table 2.

Table 2: Knowledge of CMV in participants at baseline and 34 weeks <Table 2>

CMV Cytomegalovirus; INT Intervention group; TAU Treatment As Usual group

Perception of severity and susceptibility

At baseline, participants' perceptions about the severity of CMV and susceptibility to CMV

were similar in the intervention and treatment as usual groups, Figure 2. After the

intervention (34 gestational weeks), a higher proportion of participants in the intervention

group were likely to consider CMV to be serious and themselves personally susceptible to

CMV, and to agree that advice about CMV should be given to pregnant women, compared

to before the intervention (at baseline), Figure 2. In contrast, the attitudes of pregnant

women towards CMV in the treatment as usual group were similar at baseline and 34

gestational weeks, Figure 2.

<Figure 2>

Figure 2: Attitudes of pregnant women toward the severity of CMV and their susceptibility to CMV at baseline and 34 gestational weeks in the treatment as usual group and the intervention group.

CMV Cytomegalovirus; INT Intervention group; TAU Treatment As Usual group; Intention to treat analyses between intervention and treatment as usual groups at baseline (pre-intervention) and at 34 weeks gestation (post-intervention) and within intervention and treatment as usual groups comparisons between baseline and 34 weeks gestation

Risk behaviours for CMV

1 2	2	At baseline, participants in the treatment as usual and intervention groups reported similar
3 4 5	3	engagement with activities which might expose them to saliva or urine of children, for
6 7	4	example commonly reporting eating left-over food from a child's plate, Table 3. Within the
8 9 0	5	intervention group, women reported eating left-over food, drinking from a child's cup or
	6	kissing their child directly on the lips, less frequently after the intervention compared to
.1 .2 .3 .4 .5 .6	7	before the intervention, Table 3. Differences in behaviours of women in the treatment as
.6 .7	8	usual group were also observed between baseline and 34 gestational weeks, Table 3.
.8 .9 20	9	Despite some differences in the frequency at which participants engaged in these activities
21 22 23	10	in both groups, there was a difference between the two groups at 34 gestational weeks,
24 25	11	with women in the intervention group reporting eating left-over food and kissing on the lips
26 27 28	12	less frequently than women in the treatment as usual group, Table 3.
29 80	13 14	Table 3: Engagement with activities that potentially expose women to saliva or urine of children.
81 82 83	14 15	<table 3=""></table>
84 85	16	INT Intervention group; TAU Treatment As Usual group; Intention to treat analysis between
86 87	17	intervention and treatment as usual groups at baseline (pre-intervention) and at 34 gestational weeks
8 8 9	18	(post-intervention) and within intervention and treatment as usual groups at baseline and 34 gestational
40 41	19	weeks.
12 13 14	20	Acceptability of educational intervention
15 16	21	Participants in the intervention group responded positively to the educational film,
17 18 19	22	reporting that they felt motivated to change activities and felt confident that they could do
50 51 52	23	so and would recommend the film to friends, Table 4.
53	24	Table 4: Reported responses to the educational intervention from participants in the
54 55	25	intervention group
5 5 5 7	26	<table 4=""></table>
57 58	27	INT Intervention group; CMV Cytomegalovirus
59	28	
50 51		
52 53		
53 54		13

1 Anxiety, depression

Distress Scale or the Edinburgh Postnatal Depression Scale between the intervention and treatment as usual groups at baseline or at 34 weeks (Supplementary table 1). Seroconversion Seroconversion between the end of the first trimester (baseline) and 34 gestational weeks was 4.55% in the intervention group and 4.65% in the treatment as usual group. There was one newborn infant, born to a mother in the intervention group who had seroconverted during pregnancy, who tested CMV PCR positive in urine at birth and therefore had congenital infection. The infant had no clinical features of cCMV and no treatment was required. The infant remained well with no clinical features of congenital CMV at 12 months

There were no significant differences observed between scores on the Kessler Psychological

13 of age.

Discussion

This feasibility study demonstrates that recruitment to a future randomised controlled trial investigating the efficacy of a film-based educational intervention in reducing the risk of acquiring CMV infection in pregnancy would be feasible and has generated essential data upon which to design and power a larger RCT. This single-centre randomised controlled trial has shown that digital antenatal education about CMV is acceptable and accessible to pregnant women and does increase knowledge about CMV, attitudes towards personal susceptibility and severity, and that pregnant women were willing to adopt risk-reducing behaviour change to reduce exposure to saliva and urine of young children. A future large multi-centre randomised controlled trial would be needed to determine whether such

changes in knowledge, attitudes and behaviour would have an impact on seroconversion in pregnancy and therefore prevention of congenital CMV.

In this feasibility study, we have been able to identify factors which would be crucial to the design of a multi-centre randomised controlled trial. To determine the efficacy of an educational intervention, it is necessary to identify and enrol seronegative women in order to demonstrate seroconversion – thus acquisition of infection. We have shown that testing for CMV serology is highly acceptable to pregnant women in the first trimester of pregnancy; 2.86% (n=144) of women declined testing for CMV antibodies, suggesting that the vast majority of women would be willing to be screened for CMV infection in pregnancy, in the NHS setting, and is consistent with that reported in other studies (19). Multiparous seronegative women who have young children are at the highest risk of acquiring infection and transmitting this to their fetus, therefore these women would be the target population for future studies. We have demonstrated the challenges in identifying and enrolling this target population. A large number of women were ineligible for the study (n= 2320; 58.4%) because they were primiparous (this was their first pregnancy) and of those that were multiparous, a further 431 women were excluded because they did not have a child <4 years of age. Together with the women who were ineligible for other reasons (n=202) or for whom no sample was obtained (n=13), only 878 (22%) of the 3975 women approached had a blood sample for CMV screening obtained. These factors are critical to take into account when designing and assessing the feasibility of future studies. Of the women who consented for CMV screening, 43% were seronegative and therefore at risk of primary CMV infection and eligible for the study, and 57% of women were seropositive. The proportion of women who were seropositive varied considerably with

ethnicity. The seropositivity in white women of 39% is similar to that seen in previous studies (45.9% Tookey, 1992; 49% Pembrey, 2013) (20, 21). However, we found lower seropositivity in women from South Asian ethnicity (78%) compared to that seen in the cohort of pregnant women in Bradford (89% - 98%) (21) and higher seropositivity in black women (94%) than has been observed in a population of women attending antenatal care in London in the 1990s (77%) (20). Both Tookey et al. and Pembrey et al. found place of birth, as well as ethnicity to be important in seroprevalence, with British born women less likely to be seropositive (20, 21). We did not collect information about place of birth and so were unable to investigate this aspect. Because of the eligibility requirements of the studies being recruited for, we only screened women living with a child aged less than four years, which may mean that this population is not completely representative of the pregnant population as a whole, but does represent women who are likely to be at the highest risk of infection in pregnancy. A total of ten women (1.16%) had evidence indicating recent primary CMV infection within

the first trimester of pregnancy, this is higher than that observed in an unselected population in a single centre in France (0.42% seroconversion) (19), but consistent with proportions seen in a population of women in Italy who had a young child or worked with young children (1.2%) (22). Although this is a small proportion of women, this results in a large number of infants born each year with CMV. Vertical transmission in the first trimester of pregnancy is estimated at 36.8% with nearly 20% of fetuses from these women showing evidence of being affected by CMV (23). Without interventions to reduce the risk of acquisition of CMV or transmission of CMV, these infants will continue to acquire CMV and a significant proportion of them continue to suffer long term adverse sequelae as a result of congenital CMV infection.

As well as generating essential data to inform a future larger study, we have also been able to describe important differences in knowledge about CMV, perceived severity,

susceptibility and CMV risk reducing behaviour of pregnant women in the two study groups
before the intervention in early pregnancy and at 34 gestational weeks. By collecting postintervention data at 34 gestational weeks, we are able to show that these differences were
evident even at the end pregnancy, suggesting that women were able to sustain these
changes throughout pregnancy.

Before the intervention, most women were unfamiliar with CMV. Previous studies have also shown that only a minority of pregnant women have heard of CMV: 16% in an Australian study, (24) 18% in a Japanese study (25) and 20% in two separate studies in Singapore (26), and the US (27), and that the level of knowledge about CMV is less than for other conditions which affect newborn infants (24, 25, 27, 28). Despite the fact that CMV is the most common congenital infection in the UK, pregnant women in our study were also less knowledgeable about CMV than other conditions affecting newborns. In our study, 34.7% of women reported being 'somewhat' or 'very' familiar, a higher proportion than in other studies. This may reflect volunteer bias in which those individuals who are better informed about CMV are more likely to take part in research about it, or it may have been a product of the screening process in which it was necessary to provide some information about CMV in the process of obtaining consent for serological screening.

Participants in the intervention group showed a greater awareness of the ways in which
CMV can be transmitted and ways in which congenital CMV can affect children following the
intervention, at 34 gestational weeks, compared to those women in the treatment as usual
group. This is in agreement with the study by Price et al, who also included change in
knowledge as an outcome following an antenatal educational intervention (11).

The ultimate aim of a CMV educational intervention in pregnancy is not acquisition of facts, but rather to modify behaviours that would place a woman at increased risk of exposure to CMV. In agreement with other studies (11, 19, 22, 29-31), we found that an educational intervention in pregnancy was associated with a reduction in the frequency of activities which could expose women to saliva and urine of young children, compared to before the intervention and compared to the treatment as usual group, specifically a reduction in participants eating leftovers from their child's plate and kissing their child on the lips. These behaviours have previously been identified as being most difficult to change (32). These changes in reported behaviours may relate to the change in the perception of severity and susceptibility which was seen in the intervention group; change in perception of severity of the condition and an individual's susceptibility to it has been shown to be an important mediator of behaviour change (31). As far as possible, we wanted to have a single intervention early in pregnancy in order to create circumstances as similar as possible to clinical practice, and we therefore provided no reminders to participants about risk reduction, we did not ask them about their behaviours between the first appointment and the questionnaire at 34 weeks and we did not use any objective measures of adherence which is in contrast to some other studies (29, 30, 33). Whilst all of these measures were important to our ultimate goal of investigating an intervention which would have clinical utility in a routine setting, there are also limitations associated with this approach. Self-reported behaviour may not be the same as actual

23 period. This may particularly be the case for those behaviours for which there is a perceived

behaviour, especially when asking participants about their activities over a prolonged

24 'right' answer, for example washing hands after changing a nappy. We were unable to

	1	completely simulate real life conditions; in order to screen for the serostatus of potential
1 2	2	participants it was necessary to provide some information about CMV which caused many
3 4 5	3	of the participants to seek further information. This may have led to our whole study
5 6 7	4	population being better informed about CMV than the general population and may have
8 9 10	5	limited our ability to detect differences between the groups - although this would have led
11 12	6	to an underestimation of the effect of the intervention and if such an intervention were
13 14 15	7	used in routine care there might be an even greater impact on behaviours.
16 17	8	In this study we used a film as our educational intervention that had been designed in
18 19 20	9	partnership with pregnant women and families of affected children. The feedback we
21 22 23	10	received from study participants suggests that this was highly accessible and acceptable to
24 25	11	them. Importantly, participants in the intervention group had similar scores on a global
26 27 28	12	measure of distress and on a screening tool designed to identify individuals at risk of
29 30	13	perinatal depression compared to those in the treatment as usual group – both pre- and
31 32 33	14	post-intervention.
34 35 36	15	This study confirmed a finding which has been shown in repeated studies which is that
37 38	16	pregnant women want to know about CMV and are often shocked that this has not been
39 40 41	17	discussed with them before (25, 26, 33). This reinforces the importance of a future large
42 43 44	18	trial to determine the efficacy of an educational intervention to reduce the risk of CMV
45 46	19	acquisition in pregnancy and the optimal implementation strategy for CMV antenatal
47 48 49	20	education in routine clinical practice.
50 51	21	
52 53 54	22	Conclusions
55 56 57	23	We have demonstrated that a randomised controlled trial of a film-based educational
57 58 59 60 61 62 63 64 65	24	intervention is feasible in the UK and generated essential data upon which to power such
0.5		

1	\mathbf{O}	
L	9	

necessary to provide some information about CMV which caused many o seek further information. This may have led to our whole study etter informed about CMV than the general population and may have o detect differences between the groups - although this would have led on of the effect of the intervention and if such an intervention were there might be an even greater impact on behaviours. d a film as our educational intervention that had been designed in egnant women and families of affected children. The feedback we participants suggests that this was highly accessible and acceptable to participants in the intervention group had similar scores on a global and on a screening tool designed to identify individuals at risk of n compared to those in the treatment as usual group – both pre- and d a finding which has been shown in repeated studies which is that ant to know about CMV and are often shocked that this has not been n before (25, 26, 33). This reinforces the importance of a future large ne efficacy of an educational intervention to reduce the risk of CMV ancy and the optimal implementation strategy for CMV antenatal e clinical practice.

	1	studies. This single-centre randomised controlled trial has also shown that the intervention
1 2	2	was associated with differences in knowledge, attitudes and behaviours before and after
3 4 5	3	the intervention. This gives confidence that it may be possible to reduce the risk of
6 7	4	acquisition of CMV in pregnancy using a film-based educational intervention. The efficacy of
8 9 10	5	this needs to be tested in a future multi-centre randomised controlled trial.
11 12	6	
13 14 15	7	List of abbreviations
16 17 18	8	CMV: Cytomegalovirus
19 20	9	cCMV: Congenital cytomegalovirus
21 22 23	10	ITT: Intention To Treat
24 25 26	11	PCR: polymerase chain reaction
27 28	12	PP: Per protocol
29 30 31	13	RACE-FIT: Reducing Acquisition of CMV through antenatal Education study
32 33	14	RCT: Randomised controlled trial
34 35 36	15	TAU: Treatment as usual
37 38 39	16	UK: United Kingdom
40 41	17	
42 43 44 45	18	Declarations
46 47	19	Ethics approval and consent to participate
48 49	20	The study was approved by the NHS Health Research Authority and South-Central Oxford
50 51 52	21	Research Ethics Committee (16/SC/0683). All women provided written informed consent for
53 54 55 56	22	CMV screening and prior to enrolment in the RCT.
57 58	23	Consent for publication
59 60 61	24	Not applicable
62 63 64		20

Availability of data and materials

The datasets analysed during the current study are available from the corresponding author on reasonable request

Competing interests

The authors declare that they have no competing interests

8 Funding

9 This project is funded by the National Institute for Health Research (NIHR) under its

10 Research for Patient Benefit (RfPB) Programme (Grant Reference Number PB-PG-0215-

11 36120) to CEJ. The views expressed are those of the author(s) and not necessarily those of

12 the NIHR or the Department of Health and Social Care. The funding body had no role in the

13 design of the study, or the collection, analysis, and interpretation of data, or in the writing

14 of the manuscript.

15 Authors contributions

CEJ conceived the study. CEJ, PTH, SL, CS, SW, AC, PG, VB, TV, AB, GB, AK designed the
study. AC, RP, DC, DH, VG acquired the data. ICS led all the statistical aspects of the paper
and AC, CEJ, TV, AM, PG, DC, ICS were involved with the interpretation of the data analysis.
The paper was drafted by AC, CEJ, TV, ICS and all authors approved the final manuscript.

21 Acknowledgments

22 This study was supported by the United Kingdom Clinical Research Collaboration-registered

King's Clinical Trials Unit at King's Health Partners, which is part funded by the NIHR

- 1 Biomedical Research Centre for Mental Health at South London and Maudsley NHS
- 2 Foundation Trust and King's College London and the NIHR Evaluation, Trials and Studies
- 3 Coordinating Centre. The authors thank all those who participated in the trial and who

supported data collection.

6 References

1

2 3

4 5 6

7 8

9 10 11

12 13 14

15

16

17 18

19

20 21 4

5

Griffiths PD, Baboonian, C., Rutter, D., Peckham, C. . Congenital and maternal
 cytomegalovirus infections in a London population. British Journal of Obstetrics and
 Gynaecology. 1991;98:135-40.

Dollard SC, Grosse SD, Ross DS. New estimates of the prevalence of neurological
 and sensory sequelae and mortality associated with congenital cytomegalovirus infection.
 Rev Med Virol. 2007;17(5):355-63.

13 3. Mussi-Pinhata MM, Yamamoto AY, Moura Brito RM, de Lima Isaac M, de Carvalho
14 e Oliveira PF, Boppana S, et al. Birth prevalence and natural history of congenital
15 cytomegalovirus infection in a highly seroimmune population. Clin Infect Dis.
26 16 2009;49(4):522-8.

- ²⁸ 17
 ²⁹ 18
 ²⁹ 18
 ²⁰ 18
 ²¹ Congenital cytomegalovirus (CMV) infection. Rev Med Virol. 2007;17(4):253-76.
- 19 5. Staras SAS, Dollard, S.C., Radford, K.W., Flanders, K.W., Pass, R.F., Cannon, M.J.
 20 Seroprevalence of Cytomegalovirus Infection in the United States, 1988-1994. Clinical
 21 Infectious Diseases. 2006;43:1143-51.
- ³⁵ 22
 ³⁶ 37
 ³⁶ 23
 ³⁶ diagnosis, prevention and treatment. Ital J Pediatr. 2017;43(1):38.
- 24 7. Morton CC, Nance, W.E. Newborn Hearing Screening- A Silent Revolution. New
 25 England Journal of Medicine. 2006;354:2151-64.

8. Barber V, Calvert, A., Vandrevala, T., Star, C., Khalil, A., Griffiths, P., Heath, P.T.,
Jones, C.E. Prevention of Acquisition of Cytomegalovirus Infection in Pregnancy Through
Hygiene-based Behavioral Interventions: A Systematic Review and Gap Analysis. The

- 45 29 Pediatric infectious disease journal. 2020;39(10):949-54.
- ⁴⁶ 30
 ⁴⁷ 30
 ⁴⁸ 30
 ⁴⁹ 32
 ⁴⁹ 32
 ⁴⁹ 32
 ⁴⁰ 31
 ⁴¹ Vandrevala T, Barber, V., Calvert, A., Star, C., Khalil, A., Griffiths, P., Heath, P.T., Jones, C.E. Understanding pregnant women's readiness to engage in risk-reducing measures to prevent infections during pregnancy. Journal of Health Psychology. 2019.
- ⁵⁰ 33
 ⁵¹ 33
 ⁵² 34
 ⁵³ Parenting a child with congenital cytomegalovirus infection: a qualitative study. BMJ
 ⁵³ 35
 ⁵⁴ Paediatr Open. 2020;4(1):e000844.
- ⁵⁴ bb a rational open 2020, (()) booton in
 ⁵⁵ 36 11. Price SM, Bonilla, E., Zador, P., Levis, D.M., Kilgo, C.L., Cannon, M.J. Educating
 ⁵⁶ 37 women about congenital cytomegalovirus: assessment of health education materials through
 ⁵⁷ 38 a web based survey. BMC Women's Health. 2014;14(144).
- 59 39 12. R. K. Kessler Psychological Distress Scale (K10) [Available from:
- ⁶⁰ 40 https://www.tac.vic.gov.au/files-to-move/media/upload/k10_english.pdf.
- 62 63
- 64 65

Cox JL, Holden, J.M., Sagovsky, R. Edinburgh Postnatal Depression Scale 13. [Available from: https://www.fresno.ucsf.edu/pediatrics/downloads/edinburghscale.pdf. White IR, Horton, N.J., Carpenter, J., Pocock, S.J. Strategy for intention to treat 14. analysis in randomised trials with missing outcome data. British Medical Journal. 2011;342(d40). 15. Hess S. Randomization inference with Stata: A guide and software. The Stata Journal. 2017;17(3):630-51. Kaiser J. An exact and a Monte Carlo proposal to the Fisher-Pitman permutation tests 16. for paired replicates and for independent samples. The Stata Journal. 2007;7(3):402-12. 17. Harris T. Exact Wilcoxon signed-rank and Wilcoxon Mann-Whitney ranksum tests. The Stata Journal. 2013;13(2):337-43. Chatfield M, Mander, A. The Skillings-Mack test (Friedman test when there are 18. missing data). The Stata Journal. 2009;9(2):299-305. Vauloup-Fellous C, Picone O, Cordier AG, Parent-du-Chatelet I, Senat MV, Frydman 19. R, et al. Does hygiene counseling have an impact on the rate of CMV primary infection during pregnancy? Results of a 3-year prospective study in a French hospital. J Clin Virol. 2009;46 Suppl 4:S49-53. Tookey PA AA, Peckham C. . Cytomegalovirus prevalence in pregnant women: the 20. influence of parity. Arch Dis Child. 1992;67:779-83. Pembrey L, Raynor P, Griffiths P, Chaytor S, Wright J, Hall AJ. Seroprevalence of 21. cytomegalovirus, Epstein Barr virus and varicella zoster virus among pregnant women in Bradford: a cohort study. PLoS One. 2013;8(11):e81881. 22. Revello MG, Tibaldi C, Masuelli G, Frisina V, Sacchi A, Furione M, et al. Prevention of Primary Cytomegalovirus Infection in Pregnancy. EBioMedicine. 2015;2(9):1205-10. 23. Chatzakis C, Ville Y, Makrydimas G, Dinas K, Zavlanos A, Sotiriadis A. Timing of primary maternal cytomegalovirus infection and rates of vertical transmission and fetal consequences. Am J Obstet Gynecol. 2020;223(6):870-83 e11. Lazzaro A, Vo ML, Zeltzer J, Rawlinson W, Nassar N, Daly K, et al. Knowledge of 24. congenital cytomegalovirus (CMV) in pregnant women in Australia is low, and improved with education. Aust N Z J Obstet Gynaecol. 2019;59(6):843-9. 25. Morioka I, Sonoyama A, Tairaku S, Ebina Y, Nagamata S, Morizane M, et al. Awareness of and knowledge about mother-to-child infections in Japanese pregnant women. Congenit Anom (Kyoto). 2014;54(1):35-40. 26. Lim SL, Tan WC, Tan LK. Awareness of and attitudes toward congenital cytomegalovirus infection among pregnant women in Singapore. Int J Gynaecol Obstet. 2012;117(3):268-72. 27. Jeon J, Victor M, Adler SP, Arwady A, Demmler G, Fowler K, et al. Knowledge and awareness of congenital cytomegalovirus among women. Infect Dis Obstet Gynecol. 2006;2006:80383. 28. Cannon MJ. Congenital cytomegalovirus (CMV) epidemiology and awareness. J Clin Virol. 2009;46 Suppl 4:S6-10. Adler SP, Finney, J.W., Manganello, A.M., Best, A.M. Prevention of chid-to-mother 29. transmission of cytomegalovirus by changing behaviors: a randomized controlled trial. The Pediatric infectious disease journal. 1995;15(3):240-6.

- Adler SP, Finney JW, Manganello AM, Best AM. Prevention of child-to-mother
 transmission of cytomegalovirus among pregnant women. J Pediatr. 2004;145(4):485-91.
- 3 31. Hughes BL, Gans KM, Raker C, Hipolito ER, Rouse DJ. A Brief Prenatal
- 4 Intervention of Behavioral Change to Reduce the Risk of Maternal Cytomegalovirus: A
- 5 Randomized Controlled Trial. Obstet Gynecol. 2017;130(4):726-34.
- 6 32. Thackeray R, Magnusson BM. Women's attitudes toward practicing cytomegalovirus
 7 prevention behaviors. Prev Med Rep. 2016;4:517-24.
- 8 33. Finney JW, Miller, K.M., Adler, S.P. Changing Protective And Risky Behaviors To
- 9 Prevent Child-To-Parent Transmission of Cytomegalovirus. Journal of Applied Behavior
- 10 Analysis. 1993;26(4):471-2.

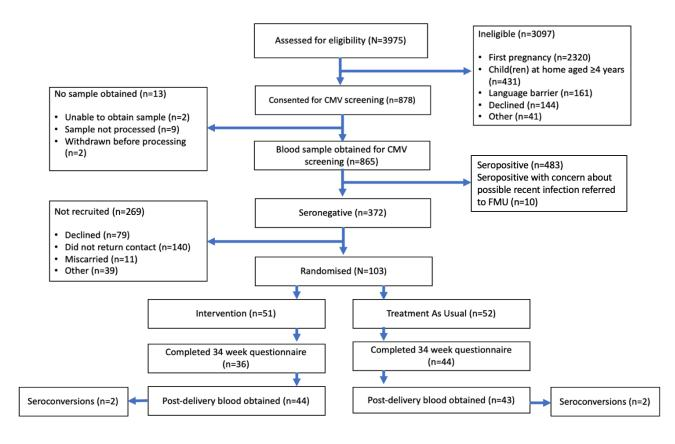
Characteristic	INT	TAU	
	n=51 (%)	n= 52 (%)	
Age			
26-30 years	4 (7.8%%)	4 (7.7%)	
31-34 years	9 (17.6%)	25 (48.1%)	
35-40 years	34 (66.7%)	21 (40.4%)	
41-45 years	4 (7.8%)	2 (3.8%)	
Ethnicity			
White	46 (90.2%)	47 (90.4%)	
Asian	1 (2.0%)	2 (3.8%)	
Black	1 (2.0%)	1 (1.9%)	
Mixed	3 (5.9%)	2 (3.8%)	
Time in the UK			
Born in the UK	44 (86.3)	39 (75.0)	
>15 years	2 (3.9)	4 (7.7)	
5-15 years	5 (9.8)	8 (15.4)	
Missing	0 (0)	1 (1.9)	
Education			
GCSE/BTEC or equivalent	1 (2.0)	2 (3.8)	
A levels, Scottish Highers or equivalent	1 (2.0)	2 (3.8)	
Undergraduate degree or equivalent	26 (51.0)	23 (44.2)	
Postgraduate certificate, diploma or equivalent	9 (17.6)	2 (3.8)	
Masters degree or equivalent	14 (27.5)	21 (40.4)	
PhD or equivalent	0 (0)	2 (3.8)	
Employment with chil	dren		
Not working with children	43 (84.3)	45 (86.5)	
Working as a childminder	1 (2.0)	1 (1.9)	
Working in a hospital (excluding neonatal unit)	0 (0)	2 (3.8)	
Working in a primary school	3 (5.9)	1 (1.9)	
Working in a secondary school	4 (7.8)	2 (3.8)	
Working in another setting with children	0 (0)	1 (1.9)	
Family information	n		
How many times have you been pregnant? Median	2(2-6)	2 (2->6)	
How many children under the age of 4 do you have?	1	1	

		BASELINE			34 WEEKS			INT	TAU
	Category	INT n=51	TAU n= 52	Between groups p	INT n=51	TAU n= 52	Between groups p	Within group p	Within group p
	Strongly disagree	2 (4%)	0 (0%)	value 0.926	0 (0%)	0 (0%)	value 0.188	value 0.010	value 0.018
	Somewhat disagree	5 (10%)	8 (15%)	0.520	3 (6%)	4 (8%)	0.100	0.010	0.010
CD (1)	Neither agree nor disagree	13(25%)	13 (25%)		5 (0%) 5 (10%)	13 (25%)			
CMV is preventable	Somewhat agree	27 (%)	25 (%)		19 (37%)	20 (38%)			
preventable	Strongly agree	3 (6%)	5 (9%)		9 (18%)	8 (15%)			
	Missing	1 (2%)	1 (2%)		15 (29%)	7 (13%)			
	Strongly disagree	1 (2%)	0 (0%)	0.728	0 (0%)	1 (2%)	0.012	<0.0001	<0.0001
	Somewhat disagree	1 (2%)	1 (2%)	0.720	0 (0%)	0 (0%)	0.012	<0.0001	\0.0001
CMV can be	Neither agree nor disagree	18 (35%)	20 (38%)		0 (0%) 0 (0%)	3 (6%)			
spread through	Somewhat agree	18 (35%) 12 (24%)	15 (29%)		0 (0%) 4 (8%)	3 (0%) 11 (21%)			
saliva	5					. ,			
	Strongly agree	18 (35%)	15 (29%)		32 (63%)	30 (58%)			
	Missing	1 (2%)	1 (2%)	0.222	15 (29%)	7 (13%)	0.002	10 0001	-0.0001
	Strongly disagree	0 (0%)	1 (2%)	0.222	0 (0%)	2 (4%)	0.002	<0.0001	<0.0001
CMV can be	Somewhat disagree	5 (10%)	6 (12%)		2 (4%)	2 (4%)			
spread through	Neither agree nor disagree	22 (43%)	26 (50%)		1 (2%)	9 (17%)			
urine	Somewhat agree	10 (10%)	9 (17%)		4 (8%)	9 (17%)			
	Strongly agree	13 (25%)	9 (17%)		29 (57%)	23 (44%)			
	Missing	1 (2%)	1 (2%)	0.000	15 (29%)	7 (13%)	0.200	.0.0001	
	Strongly disagree	0 (0%)	3 (6%)	0.200	3 (6%)	2 (4%)	0.308	<0.0001	<0.0001
CMV can be	Somewhat disagree	4 (8%)	6 (12%)		2 (4%)	3 (6%)			
spread through	Neither agree nor disagree	25 (49%)	25 (48%)		3 (6%)	8 (15%)			
faeces (poo)	Somewhat agree	13 (25%)	11 (21%)		3 (6%)	7 (14%)			
	Strongly agree	8 (16%)	6 (12%)		25 (49%)	25 (48%)			
	Missing	1 (2%)	1 (2%)		15 (29%)	7 (13%)			
	Strongly disagree	13 (25%)	9 (17%)	0.456	22 (43%)	16 (31%)	0.016	<0.0001	0.085
CMV can be	Somewhat disagree	12 (24%)	14 (27%)		7 (14%)	13 (25%)			
CMV can be spread through	Neither agree nor disagree	20 (39%)	22 (42%)		5 (10%)	8 (15%)			
ugging or cuddling	Somewhat agree	4 (8%)	5 (10%)		2 (4%)	7 (13%)			
	Strongly agree	1 (2%)	1 (2%)		0 (0%)	1 (2%)			
	Missing	1 (2%)	1 (2%)		15 (29%)	7 (13%)			
	Strongly disagree	11 (22%)	10 (19%)	0.516	14 (27%)	13 (25%)	0.542	0.0640	0.034
CM// and an and	Somewhat disagree	13 (25%)	7 (13%)		12 (24%)	16 (31%)			
CMV can spread by casual contact	Neither agree nor disagree	16 (31%)	26 (50%)		2 (4%)	10 (19%)			
with someone	Somewhat agree	7 (14%)	6 (12%)		6 (12%)	5 (10%)			
	Strongly agree	3 (6%)	2 (4%)		2 (4%)	1 (2%)			
	Missing	1 (2%)	1 (2%)		15 (29%)	7 (13%)			
	Strongly disagree	3 (6%)	8 (15%)	0.122	10 (20%)	9 (17%)	0.578	0.284	0.334
Down syndrome	Somewhat disagree	16 (31%)	18 (35%)		8 (16%)	9 (17%)			
affects	Neither agree nor disagree	30 (59%)	24 (46%)		13 (25%)	23 (44%)			
babies as often	Somewhat agree	1 (2%)	0 (0%)		4 (8%)	4 (8%)			
as CMV infection	Strongly agree	0 (0%)	1 (2%)		1 (2%)	0 (0%)			
	Missing	1 (2%)	1 (2%)		15 (29%)	7 (13%)			
	Strongly disagree	0 (0%)	0 (0%)	0.870	1 (2%)	0 (0%)	<0.001	<0.0001	0.479
	Somewhat disagree	1 (2%)	1 (2%)		0 (0%)	1 (2%)			
CMV can cause	Neither agree nor disagree	9 (18%)	13 (25%)		0 (0%)	17 (33%)			
hearing loss n a newborn baby	Somewhat agree	23 (45%)	18 (35%)		4 (8%)	10 (19%)			
	Strongly agree	17 (33%)	19 (37%)		31 (61%)	17 (33%)			
	Missing	1 (2%)	1 (2%)		15 (29%)	7 (13%)			
CMV can cause	Strongly disagree	1 (2%)	1 (2%)	0.480	1 (2%)	3 (6%)	<0.001	<0.0001	0.034

intellectual	Somewhat disagree	3 (6%)	2 (4%)		1 (2%)	2 (4%)			
disability in a	Neither agree nor disagree	18 (35%)	17 (33%)		2 (4%)	21 (40%)			
newborn baby	Somewhat agree	17 (33%)	18 (35%)		5 (10%)	11 (21%)			
	Strongly agree	10 (20%)	13 (25%)		27 (53%)	8 (15%)			
	Missing	1 (2%)	1 (2%)		15 (29%)	7 (13%)			
CMV can cause physical disability in a newborn baby	Strongly disagree	0 (0%)	2 (4%)	0.086	1 (2%)	2 (4%)	<0.001	<0.0001	0.208
	Somewhat disagree	1 (2%)	4 (8%)		3 (6%)	5 (10%)			
	Neither agree nor disagree	20 (39%)	26 (50%)		3 (6%)	25 (48%)			
	Somewhat agree	22 (43%)	8 (15%)		8 (16%)	5 (10%)			
	Strongly agree	7 (14%)	11 (21%)		21 (41%)	8 (15%)			
	Missing	1 (2%)	1 (2%)		15 (29%)	7 (13%)			
CMV can cause heart defects in a newborn baby	Strongly disagree	0 (0%)	2 (4%)	0.922	3 (6%)	3 (6%)	<0.001	0.0461	0.088
	Somewhat disagree	8 (16%)	4 (8%)		3 (6%)	7 (13%)			
	Neither agree nor disagree	29 (57%)	34 (65%)		12 (24%)	29 (56%)			
	Somewhat agree	12 (24%)	10 (19%)		8 (16%)	4 (8%)			
	Strongly agree	1 (2%)	1 (2%)		10 (20%)	2 (4%)			
	Missing	1 (2%)	1 (2%)		15 (29%)	7 (13%)			
CMV can cause hearing loss in a pregnant woman	Strongly disagree	10 (20%)	13 (25%)	0.258	21 (41%)	17 (33%)	0.062	<0.0001	0.016
	Somewhat disagree	9 (18%)	12 (23%)		8 (16%)	12 (23%)			
	Neither agree nor disagree	29 (57%)	25 (48%)		5 (10%)	16 (31%)			
	Somewhat agree	1 (2%)	1 (2%)		1 (2%)	0 (0%)			
	Strongly agree	1 (2%)	0 (0%)		1 (2%)	0 (0%)			
	Missing	1(2%)	1 (2%)		15 (29%)	7 (13%)			

		BASELINE		34 WEEKS			INT	TAU	
	Category	INT	TAU	Between	INT	TAU	Between	Within	Within
	eureger,	(n=51)	(n= 52)	groups	(n=51)	(n= 52)	groups	group	group
		n (%)	n (%)	0	n (%)	n (%)	0	0.001	0.00
				р		. ,	р	р	р
	Never	0 (0%)	0 (0%)	0.250	0 (0%)	0 (0%)	0.750	0.668	0.021
l wash my hands after changing a dirty (poo) nappy	Rarely	0 (0%)	1 (2%)		0 (0%)	0 (0%)			
	Occasionally		1 (2%)		1 (2%)	0 (0%)			
	Usually	12 (24%)	5 (10%)		3 (6%)	6 (12%)			
	Always	39 (76%)	45 (87%)		32 (63%)	39 (75%)			
	Missing	0 (0%)	0 (0%)		15 (29%)	7 (13%)			
	Never	0 (0%)	0 (0%)	0.622	0 (0%)	0 (0%)	0.392	0.544	0.384
	Rarely	2 (4%)	3 (6%)		0 (0%)	2 (4%)			
I wash my hands after changing	Occasionally	8 (16%)	5 (10%)		3 (6%)	4 (8%)			
a wet (urine only) nappy	Usually	14 (27%)	14 (27%)		13 (25%)	18 (35%)			
	Always	27 (53%)	30 (58%)		20 (39%)	21 (40%)			
	Missing	0 (0%)	0 (0%)		15 (29%)	7 (13%)			
	Never	3 (6%)	2 (4%)	0.470	2 (4%)	4 (8%)	0.230	0.320	0.024
	Rarely	13 (25%)	17 (33%)		5 (10%)	12 (23%)			
I wash my hands after wiping	Occasionally		16 (31%)		11 (22%)	11 (21%)			
my child's nose	Usually	16 (31%)	15 (29%)		14 (27%)	13 (25%)			
	Always	4 (8%)	2 (4%)		4 (8%)	5 (10%)			
	Missing	0 (0%)	0 (0%)		15 (29%)	7 (13%)			
	Never	38 (75%)	32 (62%)	0.182	31 (61%)	39 (75%)	0.324	0.004	0.016
	Rarely	5 (10%)	3 (6%)		0 (0%)	2 (4%)			
I put my child's dummy in my	Occasionally	4 (8%)	6 (12%)		0 (0%)	1 (2%)			
mouth	Usually	0 (0%)	4 (8%)		0 (0%)	0 (0%)			
(i.e. after falling on the floor)	Always	1 (2%)	1 (2%)		1 (2%)	1 (2%)			
	Missing	3 (6%)	6 (12%)		19 (37%)	9 (17%)			
	Never	4 (8%)	10 (19%)	0.588	14 (27%)	10 (19%)	0.048	0.012	<0.001
	Rarely	9 (18%)	4 (8%)		10 (20%)	14 (27%)			
I eat left-overs	Occasionally	20 (39%)	21 (40%)		10 (20%)	9 (17%)			
from my child's plate	Usually	14 (27%)	14 (27%)		2 (4%)	10 (19%)			
	Always	4 (8%)	3 (6%)		0 (0%)	2 (4%)			
	Missing	0 (0%)	0 (0%)		15 (29%)	7 (13%)			
	Never	20 (39%)	15 (29%)	0.716	22 (43%)	21 (40%)	0.212	0.004	0.012
	Rarely	12 (24%)	15 (29%)		7 (14%)	9 (17%)			
I drink from my child's cup	Occasionally	8 (16%)	17 (33%)		4 (8%)	13 (25%)			
or bottle after they did	Usually	9 (18%)	4 (8%)		3 (6%)	2 (4%)			
	Always	2 (4%)	1 (2%)		0 (0%)	0 (0%)			
	Missing	0 (0%)	0 (0%)		15 (29%)	7 (13%)			
	Never	4 (8%)	10 (19%)	0.448	12 (24%)	10 (19%)	0.018	0.032	<0.001
	Rarely	8 (16%)	6 (12%)		9 (18%)	7 (13%)			
I kiss my children on the lips	Occasionally	8 (16%)	8 (15%)		11 (22%)	10 (19%)			
	Usually	17 (33%)	14 (27%)		3 (6%)	11 (21%)			
	Always	14 (27%)	14 (27%)		1 (2%)	7 (13%)			
	Missing	0 (0%)	0 (0%)		15 (29%)	7 (13%)			
	Never	0 (0%)	0 (0%)	0.266	0 (0%)	0 (0%)	0.060	0.034	0.524
	Rarely	0 (0%)	1 (2%)		0 (0%)	0 (0%)			
Line my children and the family of	Occasionally	4 (8%)	4 (8%)		1 (2%)	0 (0%)			
I kiss my children on the forehead	Usually	18 (35%)	11 (21%)		13 (25%)	9 (17%)			
	Always	29 (57%)	36 (69%)		22 (43%)	36 (69%)			
	Missing	0 (0%)	0 (0%)		15 (29%)	7 (13%)			

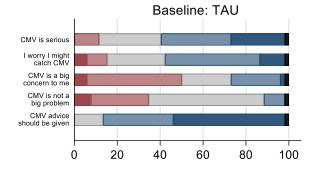
	Category	INT n=51 n (%)
I feel motivated to adapt everyday activities	Strongly agree/ agree	50 (98%)
during my pregnancy	Neither	0 (0%)
	Strongly disagree/disagree	0 (0%)
	Missing	1 (2%)
I would recommend the film to other	Strongly agree/ agree	49 (96%)
pregnant women and their families	Neither	1 (2%)
	Strongly disagree/disagree	0 (0%)
	Missing	1 (2%)
I found the film interesting	Strongly agree/ agree	50 (98%)
	Neither	0 (0%)
	Strongly disagree/disagree	0 (0%)
	Missing	1 (2%)
I learnt something new about CMV from the	Strongly agree/ agree	50 (98%)
film	Neither	0 (0%)
	Strongly disagree/disagree	0 (0%)
	Missing	1 (2%)
I feel confident that I can adapt my everyday	Strongly agree/ agree	49 (96%)
activities during my pregnancy	Neither	1 (2%)
	Strongly disagree/disagree	0 (0%)
	Missing	1 (2%)
I found the film watchable	Strongly agree/ agree	44 (86%)
	Neither	4 (8%)
	Strongly disagree/disagree	2 (4%)
	Missing	1 (2%)
I have not learnt anything new from the film	Strongly agree/ agree	50 (98%)
	Neither	0 (0%)
	Strongly disagree/disagree	0 (0%)
	Missing	1 (2%)
I did not find the film helpful	Strongly agree/ agree	50 (98%)
	Neither	0 (0%)
	Strongly disagree/disagree	0 (0%)
	Missing	1 (2%)

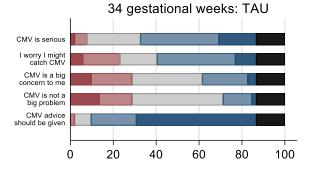


Strongly

disagree

Baseline: Intervention



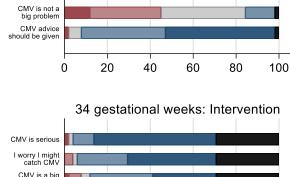


Somewhat

disagree

Neither disagree

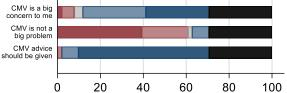
nor agree



CMV is serious

I worry I might catch CMV

CMV is a big concern to me





Supplementary Material

Click here to access/download Supplementary Material RACE FIT_supp mat_figure 1.pdf