

Original Article



An online game-based intervention using quizzes to improve nutrition and physical activity outcomes among university students

Health Education Journal
I-15
© The Author(s) 2023
CC

Article reuse guidelines: sagepub.com/journals-permissions DOI: 10.1177/00178969231179032 journals.sagepub.com/home/hej



Katerina Belogianni^{a,b,c}, Ann Ooms^a, Anastasia Lykou^d, Dimitra Nikoletou^{a,c} and Hannah Jayne Moir^a

^aFaculty of Health, Science, Social Care and Education, Kingston University, London, UK

Abstract

Background: Adopting healthy weight-related behaviours in emerging adulthood has long-term health benefits. Digital interventions using game-elements have the potential to improve diet and physical activity outcomes. Universities are influential settings in shifting emerging adults' behaviour and can deliver health-promoting interventions to young adults.

Objectives: To investigate the effect of an online intervention using quiz-games on nutrition knowledge, diet quality, physical activity and sitting time in a sample of university students.

Design: Randomised, single-blind, controlled trial.

Setting: Two UK Universities including a total of 88 students from different faculties.

Method: The intervention group (n=50) had access to 10 quiz-games and a website for 10 weeks. The control group (n=38) received no such resources. Main outcomes were nutrition knowledge, diet quality, physical activity and sitting time assessed by self-administered questionnaires. Frequency and performance of the quizgames played, and the effect of time (days) on performance after playing a quiz-game for the second time, were also investigated.

Results: No significant differences were found between groups over time in any of the outcomes. The outcomes remained non-significant when engagement rates with the quiz-games were considered. Among the 35 game-players (n = 15 did not play any game), 15 played at least one quiz-game. Frequency of playing a quiz-game by all students ranged from 43 to 17 times, and mean scores (% of correct answers) ranged from 55% to 82%. When repeating a quiz-game within 8 days, the performance (score) was improved while after that point, performance remained the same or decreased.

Conclusion: Online game-based interventions can be easily implemented in university settings. However, further research is needed on their design to enhance engagement and identify key factors affecting students' behaviour to increase their effectiveness.

Keywords

Dietary behaviour change, games, nutrition education, young adults, university students

Corresponding author:

Katerina Belogianni, Faculty of Life Sciences and Medicine, King's College London, 150 Stamford Street FWB, Room 4.103, London SE1 9NH, UK.

Email: Katerina.belogianni@kcl.ac.uk

^bFaculty of Life Sciences and Medicine, King's College London, London, UK

^cCentre for Allied Health, St George's University of London, London, UK

^dDepartment of Education, University of Nicosia, Nicosia, Cyprus

Introduction

Emerging adulthood, defined as the period from the late teens until early adulthood (18–25 years) has been described by Arnett (2000) as a distinct period in the life course characterised by higher independency, exploration and experimentation that may determine life choices in later adulthood. For many, it is also a period for weight-related behaviour changes as pooled evidence from longitudinal studies have shown changes in physical activity (Corder et al., 2019; Gropper et al., 2020) and dietary behaviour (Winpenny et al., 2017, 2018). The Project EAT among US adolescents showed a decrease in fruit and vegetable intake (FVI) (by $>\frac{1}{2}$ serving/day, N=2,105) (Larson et al., 2007) and an increase in fast-food consumption (by 0.4 times per week in girls) (Bauer et al., 2009, N=2,516) during the transition from high school to adolescence. The same cohort also showed a decline in weekly hours of moderate-to-vigorous activity (from 5.1 to 3.5 hours/week for girls) and an increase in time of computer use (from 10.4 to 14.2 hours/week for boys) (Nelson et al., 2006).

Adopting unhealthy eating and physical activity habits in early adulthood can have long-term health implications. The Adolescent Health study, also in the USA, which followed high school participants aged 16–17 years for 5 years, found an increase in obesity prevalence (from 13.1% to 23.6%, N=3,657) which remained high 12 years later from baseline (Gordon-Larsen et al., 2010). The US CARDIA study showed that young adults aged 18–30 years with poor diets (e.g. high intakes of fast-food, meat and snacks) at baseline had a higher incidence of cardiometabolic risk over a 20-year study period when compared with participants following a diet closer to guidelines (Duffey et al., 2012). Engaging in regular physical activity also has long-term benefits, including reduced risks of obesity, coronary heart disease, type 2 diabetes and mental health conditions (Reiner et al., 2013) while long-term health benefits have been found in adults who became active in early adulthood and remained active over time despite being inactive as adolescents (Rangul et al., 2012).

Data from the 39 member countries of the Organisation for Economic Co-operation and Development (OECD, 2014) showed that about 58% of emerging adults entered tertiary education in 2012 with evidence suggesting unfavourable changes in weight-related behaviours during the transition from high school to tertiary education (Deforche et al., 2015; Gropper et al., 2020). An epidemiological study in Spain has found that two out of three university students failed to meet the recommended levels of physical activity (Arias-Palencia et al., 2015) while another cross-sectional study in the USA showed that about one-third of students consumed confectionary and fastfood once to twice a week, and less than 10% consumed more than two portions of fruit and vegetable per day (Yahia et al., 2015). In addition, a meta-analysis by Vadeboncoeur et al. (2015) including data from longitudinal studies (22 studies, N=5,489) demonstrated that students gained an average of 1.36 kg during their first year of studies with similar individual studies indicating that weight gain (Pope et al., 2017) and unhealthy weight-related behaviours remained throughout university years (Small et al., 2013). University students have reported that a cluster of personal (e.g. previous habits, self-efficacy), social (e.g. behaviour and support of peers or close ones) and environmental (e.g. availability and accessibility of food or exercise facilities, living arrangements) factors impact their eating and physical activity behaviour (Deliens et al., 2014, 2015; Pelletier et al., 2014). Increased nutrition knowledge in students has also been associated with the development of healthy eating behaviours (Cooke and Papadaki, 2014; Kolodinsky et al., 2007); however, cross-sectional data indicate gaps in students' knowledge in relation to foods containing fat, salt and fibre and optimal weight-management behaviours (Belogianni et al., 2021).

Digital interventions have been used to target dietary and physical activity behaviour in nonclinical populations (Gold et al., 2021). Examples include the use of mobile phones (e.g. texting), digital devices (e.g. pedometers) and Internet-based interventions. Gamification refers to the use of

game-elements such as videos, rewards and social features in non-gaming systems to enhance user experience, motivation and engagement (Chan et al., 2019; Deterding et al., 2011). In the UK, emerging adults are peak users of video games (Statista, 2021) while the time users spent on gaming has been associated with adverse health indicators such as increased caffeine and junk food intake (Ream et al., 2013) and higher body mass index (BMI) (Huard Pelletier et al., 2020). Universities are influential settings in shifting emerging adults' behaviour (Micallef et al., 2021) and therefore can favourably use the time young adults spend on gaming to deliver health-promoting interventions (Nelson et al., 2008). Digital interventions have the potential to improve diet and physical activity outcomes. However, more research is needed targeting specific populations and using designs that enhance motivation and adherence to the intervention (Gold et al., 2021). Due to its underpinning characteristics, gamification can be used in health-related contexts and as part of online interventions to make the learning process more appealing and increase participation (Kapp, 2012; Pereira et al., 2014).

Considering the weight-related behavioural changes occurring in emerging adulthood and the associated long-term health implications, emerging adulthood is an important timeframe for health promotion. The primary objective of this study was to investigate the short-term effect of an online intervention using game-elements (quiz-games) on nutrition knowledge, diet quality and physical activity in a sample of university students. Quiz-games' characteristics including adherence (frequency) and performance (score) of games played and the effect of time (days) on performance after repeating a quiz-game were also investigated.

Materials and methods

Design and study population

A single-blind, randomised controlled trial (RCT) with two data collection points and two parallel arms was used to engage with the research questions and test the hypotheses – that university students' engagement with playing the quiz-games as part of the online intervention would improve their nutrition knowledge, diet quality and physical activity behaviour. A detailed description of the study methodology can be found elsewhere (Belogianni et al., 2019).

Eligible students were those aged 18–34 years enrolled at the time of the study (2017–2018) in two London-based universities, and free of any medical or other condition that required special dietary treatment. Recruitment was open throughout the academic year. Students were screened for their readiness to perform a safe level of physical activity (Thomas et al., 1992) and their potential risk of having an eating disorder (Morgan et al., 1999) and those at risk were excluded from the study (n=0). The sample size was calculated based on nutrition knowledge score using Kliemann et al.'s (2016) method. Kliemann et al. (2016) found that mean scores in nutrition knowledge were 79.3 (SE=0.51, SD=5) for students studying Dietetics and 67.7 (SE=0.97, SD=9) for students studying English in the UK, and the overall score difference was 11.5 points (95% confidence interval [CI]: 9.3–13.7). Additional evidence suggests that an 8%–9% (7.0–8.0 points) increase on the initial knowledge score significantly improves diet quality (Kullen et al., 2016). In the current research, students from all university faculties were invited to participate in this study; therefore, a standard deviation between 7 and 9 was expected in the mean scores of this mixed population. Setting the power at a 90% level and significance threshold at p < .05, a sample size of at least 35 participants in each group would satisfy the preceding criteria. Considering a 25% dropout rate, the overall sample size needed for this study was 88 participants.

A convenience sample of 88 participants entered the study and were randomly assigned to the intervention or the control group (Figure 1). Computer-generated random numbers (Urbaniak and

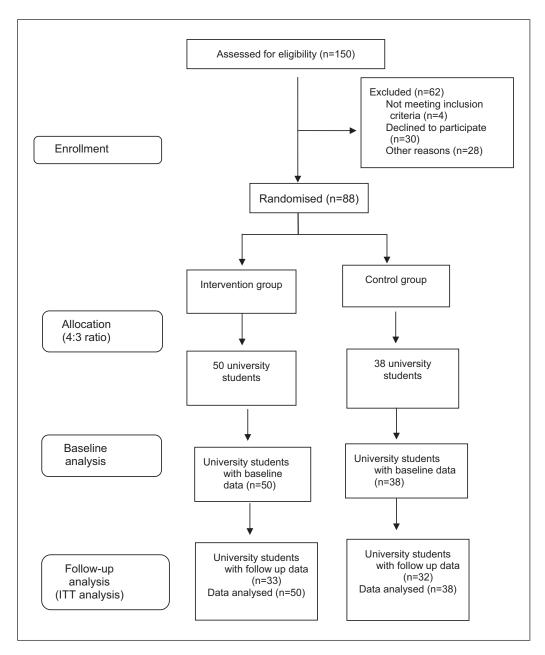


Figure 1. CONSORT flow diagram for the randomised controlled trial.

Plous, 2015) based on a 4:3 allocation ratio (intervention: control) were used for randomisation as a higher dropout rate was expected from participants in the intervention group. Written consent was provided before students entered the study. The data collection points were at baseline and after a 10-week interventional period. Participants in the intervention group received access to the intervention while the control group had no access and did not receive any other educational materials. The study obtained approval by the Faculty Research Ethics Committee of Kingston

University and St George's, University of London (FREC 2017-12-009), and was registered in the ClinicalTrials.gov database (identifier NCT03028714). Students who completed the study received a £10 Amazon voucher token at the end.

Intervention

The intervention included access to a website which contained information about the following topics: Activity and Exercise, Alcohol, Body weight, Eating on a budget, Fast-food, Fat, Food labels, Fruit and Vegetables, Meals and Snacks, Meat, Salt, Sugars and Sugary Drinks. Ten quizgames relevant to the website content (one quiz for each topic except for Body weight and Eating on a Budget topics) were also included (Belogianni et al., 2019). Each quiz-game included 10 multiple-choice questions with a range of two to four answer options with only one correct response (see online Supplemental Table). The Kahoot! game-based learning platform was used to develop the online quiz-games (Dellos, 2015).

Gamification theory was informed the design of the intervention (Kapp, 2012), as the quizzes included the following game-elements: *time* – students had 30 seconds to answer each question; *reward* – students received points which increased their score when choosing the right answer; *feedback* – right and wrong answers appeared at the end of the quiz-game; *social interaction* – students could compete with each other when playing the same game (invited by the same host); and *replay* – students could repeat the quiz-game to improve their scores. Students were encouraged to play as many times as they wished to improve their knowledge and scores, as well as use the website as a reference tool to look for the correct answers. Music, videos and animated pictures were added to make the games more entertaining and engaging. Any electronic device was able to host the quizzes, and HTML iframes were used to pinch the quizzes to the website for easy access. Customised usernames and passwords were provided to students to access and play the games.

Prior to the study, the quiz-games were piloted with a class of undergraduate students to assess their feasibility. Electronic messages were sent twice per month to encourage students to play and improve their scores.

Outcome measures

Nutrition knowledge was assessed using the revised validated General Nutrition Knowledge Questionnaire (GNKQ-R) (Kliemann et al., 2016). The GNKQ-R tool includes questions in relation to dietary recommendations, food groups, healthy food choices, diet, disease and weight associations, and overall nutrition knowledge score ranging from 0 to 88. Each correct answer accounts for one point (otherwise null) and a higher score indicates higher nutrition knowledge.

Diet quality was assessed using a validated semi-quantitative food frequency questionnaire (FFQ) which calculates an index of diet quality (IDQ) (Leppälä et al., 2010). The FFQ includes 18 questions about frequency and amount of intake of whole grain products, fat-containing foods, dairy products, vegetables and fruits, sugary foods, and number of main meals skipped during the week. The IDQ score ranges from 0 to 15 points, with a higher score indicating higher diet quality.

Physical activity was assessed using the short form of the validated International Physical Activity Questionnaire (IPAQ-SF) (Craig et al., 2003). The IPAQ-SF includes questions about the frequency (days per week) and duration (minutes per day) of different types of activities (vigorous, moderate, walking) as well as sitting time (minutes per day). Physical activity was measured as total metabolic equivalent task (MET-minutes per week) from all types of activities (vigorous, moderate, walking).

Demographic and academic characteristics, including age, gender, ethnicity, study status (undergraduate/postgraduate), Faculty of study, being on a special diet (e.g. yes/no and type of diet if answered 'yes') and holding a nutrition qualification (yes/no and specific qualification if answered 'yes'), were collected at baseline. Body mass (kg) and stature (m) were also measured by the principal investigator and BMI (kg/m²) was calculated at baseline.

Engagement with the quiz-games

Engagement was based on the frequency of playing the quiz-games (*n*). As the total number of quiz-games was 10, participants who played at least five quiz-games were considered adherent to the intervention. Because students were given the choice to play (or not) any quiz-game as many times as they wished, *n* (times playing) was calculated by adding the total number of quiz-games played, irrespective of whether it was the same or a different quiz-game.

Statistical analyses

IBM SPSS Statistics version 24 was used for the analysis of the data (IBM Corp, 2016). The significance level was set at p < .05. Descriptive statistics were used to describe the main characteristics of the study population and chi-square tests (or the Fisher's exact test) and t-tests were performed to explore whether the two groups differed significantly on key variables at baseline. Descriptive statistics were also used to calculate the number of participants who played each quiz-game, the number of times each quiz-game was played, and the mean scores (% of correct answers) of each quiz-game. A receiver operating characteristic (ROC) analysis was undertaken to estimate the cut-off point (time in days) where the differences in scores ceased to improve for participants who played a quiz-game twice. The normality of variables were tested using the Kolmogorov–Smirnov test. The Mann–Whitney test was used to test for differences in outcomes between the two groups over time, and the Wilcoxon signed rank test was used to test for differences in outcomes within each group over time, using an intention to treat analysis. A mixed-design two-way repeated-measures analysis of variance (ANOVA) using a per protocol analysis was applied to investigate the effect of engagement rate with the quiz-games on the outcomes of measure over time.

Results

At baseline, participants of the two groups of the study did not significantly differ by age, gender, ethnicity, study status, faculty of study, BMI and following a special diet (Table 1). However, a higher number of participants holding a nutrition qualification was assigned to the control group (p=.033). Nutrition knowledge (p=.861), diet quality (p=.958), physical activity (p=.667) and sitting time (p=.237) also did not significantly differ between the two groups at baseline.

Of the 50 participants in the intervention group, 15 did not play any game and 35 were engaged to some extent with the quiz-games. On average, students played 6 out of 10 games with the Activity quiz-game being played by almost all students (n=34) (Figure 2). Fast-food and Alcohol quiz-games were also played by a high number of students (n=24), while Food labels and Salt quiz-games were played by the lowest number of participants (n=16). Among the 35 game-players, 15 played at least one quiz-game. Activity was the most frequently played quiz-game being played 43 times in contrast with Food labels and Fruit and Vegetables quiz-games, which were only played 17 times each (Figure 2). The mean scores (as measured by % of correct answers) of

Table 1. Baseline demographic, academic and anthropometric characteristics of study participants.

	<u>'</u>		, , ,
Variables	Control group $(n=38)$	Intervention group $(n=50)$	p value for difference between groups
Age (years) (mean ± SD)	22.53 (3.28)	23.38 (4.14)	.284
Gender, n (%)			
Male	15 (39.5)	14 (28.0)	.257
Female	23 (60.5)	36 (72.0)	
Ethnicity, n (%)			
White	25 (67.6)	27 (54.0)	.585
Black	2 (5.4)	5 (10.0)	
Asian	7 (18.9)	14 (28.0)	
Mixed	3 (8.1)	4 (8.0)	
Missing = I			
Study status, n (%)			
Undergraduate	27 (76.3)	38 (76.0)	.973
Postgraduate	9 (23.7)	12 (24.0)	
Faculty of study, n (%)			
Science, Engineering and Computing	17 (44.7)	21 (42.0)	.426
Arts and Social Sciences	5 (13.2)	6 (12.0)	
Art, Design and Architecture	2 (5.3)	7 (14.0)	
Business and Law	0	4 (8.0)	
Health, Social Care and Education	8 (21.1)	7 (14.0)	
Medicine	4 (10.5)	3 (6.0)	
Biomedical Sciences	2 (5.3)	2 (4.0)	
Has a nutrition qualification, n (%)			
No	30 (81.1)	48 (96.0)	.033
Yes	7 (18.9)	2 (4.0)	
n=1 missing			
Being on a special diet, n (%)			
No	31 (86.1)	45 (90.0)	.736
Yes	5 (13.9)	5 (10.0)	
n=2 missing			
BMI (kg/m ²) (mean \pm SD)	23.09 (3.32)	24.70 (5.31)	.085
Nutrition knowledge (median, IQR) (maximum score 88)	66.60 (17)	63.50 (12)	.861
Index of diet quality (median, IQR) (maximum score 15)	8.00 (3.94)	8.44 (3.40)	.958
Physical activity (MET-minutes/week) (median, IQR) (n = 10 missing)	3,217.50 (3,096.88)	3,238.48 (2,525.25)	.667
Sitting time (minutes per day) (median, IQR)	431.56 (255)	405.00 (180)	.237
(n=9 missing)			

SD: standard deviation; BMI: body mass index; IQR: interquartile range; MET: metabolic equivalent task.

the quiz-games ranged from 82% (Meals and Snacks) to 55% (Salt) (Figure 2). In total, 35 quiz-games were played twice, 6 quiz-games were played three times, one quiz-game was played four times and one quiz-game was played five times.

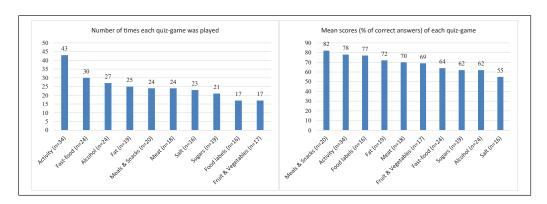


Figure 2. Number of times each quiz-game was played and mean scores (% of correct answers) on each quiz-game for participants in the intervention group who played each game (n).

Only the quiz-games which were played twice were used in the ROC analysis due to the low number of quiz-games played more than twice. The change in scores (score at second time minus score at first time) was converted into a new binary variable. When the second score was higher, the variable was coded as 'positive'. When the second score was lower or remained the same, the variable was coded as 'negative'. Based on this coding scheme, 18 students had a 'negative' change in scores, and their average number of days before repeating the quiz-game was 21.2 (SD=21.3) while 17 students had a 'positive' change in scores, and their average number of days before repeating the quiz-game was 5.9 (SD=9.3). The ROC curve analysis showed that 8 days was the cut-off point with the higher true positive rate (0.67) and lower false positive rate (0.29) (Figure 3), meaning that when participants played a quiz-game for the second time within 8 days, their performance (score) improved, while after that point, their performance remained the same or decreased.

No significant differences were found between the intervention and the control group over time on any of the outcomes of measure (Table 2). At the end of the intervention, students of both groups had significantly improved their nutrition knowledge compared to baseline (Table 2).

The engagement rate of the quiz-games had no effect on any of the outcomes of measure as no significant differences were found at the end of the intervention in nutrition knowledge, diet quality, physical activity and sitting time among adherent participants in the intervention group compared with those in the control group (Table 3).

Discussion

The current study found no significant impact of the online quiz-games on nutrition knowledge, diet quality and physical activity between the two groups of the study over time. There was no statistically significant difference in the outcomes between the two groups of the study even when engagement rates with the quiz-games were considered. Similar digital interventions in non-clinical populations targeting both physical activity and dietary outcomes have shown small positive effects; however, digital interventions targeting diet or exercise alone have been found to be ineffective in a pooled analysis of 92 reviews including 42 meta-analyses (Gold et al., 2021).

With regard to study population, the RCT by Greene et al. (2012) that used a structured online intervention to improve FVI and physical activity among US university students found a small but significant increase in daily FVI intake at follow-up; however, no improvements were found in physical activity. The findings by Greene et al. (2012) are in line with those of an RCT conducted

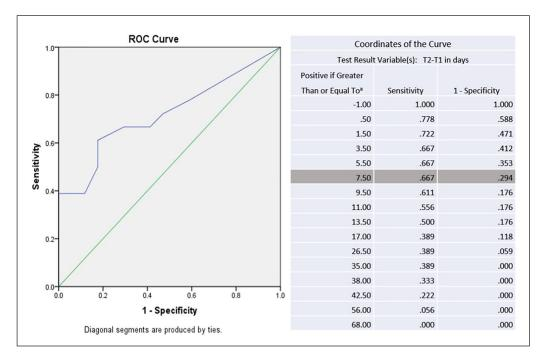


Figure 3. ROC curve used to estimate the cut-off point for the number of days where it was expected that when a player repeated the quiz-game, the score would remain the same or decrease. A cut-off point of 8 days seems to have the optimal sensitivity and one-specificity in this test.

among Chinese students who also received a structured web-based intervention targeting FVI and physical activity with significant improvements in FVI only (Duan et al., 2017) suggesting that the structured and focused design of the interventions may have facilitated the positive dietary outcomes. The same study also found that the baseline stage of behavioural change, motivational indicators and social support played a significant role in actual behaviour change. This is consistent with findings from an intervention among Japanese university students using online quizzes to increase physical activity where only students inactive at baseline significantly increased their physical activity at the end of the intervention and follow-up period (Okazaki et al., 2014). In the current UK-based study, students from both groups did not have very low scores of nutrition knowledge, diet quality and physical activity at baseline. As a result, ceiling effects may have influenced the effect of the intervention on study outcomes.

Among the 50 students in the intervention group, 15 did not play any game and only 35 students played at least one quiz-game. When comparing the frequency of playing a quiz-game with the performance of the same quiz-game (Figure 2), one can assume that increasing knowledge to collect points was the main motive of students as the most frequent played games (e.g. Activity) had high performance and vice versa (e.g. Salt). As a result, the quiz-games seemed to have promoted surface learning in this study. Surface learning is characterised by accepting new information without processing them as opposed to deep learning which is characterised by critical thinking of the acquired knowledge, connecting to previous knowledge and integration of knowledge into real life (Biggs and Tang, 2011; Ramsden, 1992). The speculation that students memorised the information for a short period of time without processing the learning material in depth is also confirmed by the ROC analysis and the fact that scores decreased when repeating a quiz-game after 8 days. These

Table 2. Comparison of nutrition knowledge, diet quality and physical activity outcomes of participants in the control and intervention groups over the study period.

Outcome		Time interactions						$Group \times time$ interactions	time ns
		Control group $(n=38)$	8)		Intervention group $(n=50)$	1=50)		Test	p value
		Median (IQR)	Difference (95% p value Median (IQR) CI)	p value	Median (IQR)	Difference (95% CI)	p value	statistic	
Nutrition knowledge	Baseline	64.00 (16)	2.50	110.	63.00 (11)	2.00	<.00 ×	0.262	.793
$(max. score 88)^a$	At 10 weeks	66.50 (13)	(0.50, 4.50)		67.00 (12)	(1.00, 4.00)			
Index of diet quality	Baseline	8.00 (4.00)	0.00	.863	8.00 (2.80)	0.00	.193	919.0	.538
(max. score 15) ^b	At 10 weeks	7.00 (3.56)	(-0.50, 0.50)		8.92 (3.06)	(0.00, 0.50)			
Physical activity (MET- Baseline	Baseline	3,217.50 (3,096.88)	0.00	.959	3,238.48 (2,525.25)	120.00	.126	-0.46	.643
minutes/week)	At 10 weeks	3,363.50 (4,578.75)	(-514.0, 774.50)		3,505.50 (4,066.50)	(0.00, 703.50)			
Sitting time	Baseline	431.56 (255)	-30.00	.135	405.00 (180)	-0.13	.333	-0.24	.812
(minutes per day)	At 10 weeks	375.00 (180)	(-90.00, 13.99)		375.00 (180)	(-65.51, 0.00)			

IQR: interquartile range; CI: confidence interval; MET: metabolic equivalent task.

Those holding a murrition qualification (n = 9) and mission values (n = 1) were excluded from the an

^aThose holding a nutrition qualification (n = 9) and missing values (n = 1) were excluded from the analysis. ^bThose on a special diet (n = 10) and missing values (n = 2) were excluded from the analysis.

Table 3. The effect of engagement with the quiz-games on nutrition knowledge, diet quality, physical	ιl
activity and sitting time over the study period. ^a	

Outcome	Post-intervention Control group vs adherents to quiz-games				
	Sample (n)	F statistic	Partial η ²	p value	
Nutrition knowledge (scores) ^b	44 (27 controls, 17 adherents)	1.474	0.034	.232	
Index of diet quality (scores) ^c	42 (27 controls, 15 adherents)	1.474	0.031	.268	
Physical activity (MET-minutes/week)	43 (26 controls, 17 adherents)	0.301	0.007	.586	
Sitting time (minutes per day)	41 (25 controls, 16 adherents)	0.174	0.004	.679	

^aA mixed-design two-way repeated-measures analysis of variance per protocol analysis was applied. The assumptions of normality, homoscedasticity and independence of samples were fulfilled in all models.

outcomes are in line with other studies that have used the same platform (Kahoot!) to enhance learning of university students (Felszeghy et al., 2019; Neureiter et al., 2020). The studies found positive changes in the learning outcomes and students reported positive experiences with the platform, indicating the potential to use game-based quizzes as an auxiliary tool to recall a high amount of information in the short term. However, none of the studies assessed the learning outcomes in the long-term or whether and how students used the gained knowledge in practice.

Motivation may also impact adherence to the intervention. Despite evidence suggesting a positive correlation between adherence to digital interventions and improved weight-related outcomes (Donkin et al., 2011), many studies fail to report adherence data (Gold et al., 2021). In this study, adherence was estimated by measuring the number of times games played, with those playing at least five games considered as adherents. However, exposure to the website was not measured and adherence may have been underestimated as students who did not play any game could still have increased their knowledge by visiting the website. In addition, none of the students made use of the social feature of competing with each other, and all chose to play the quiz-games individually. Competition is important to keep motivation and engagement high with many studies arguing that gamification contexts need to be enhanced with game-design elements and tailored characteristics to increase their effectiveness (Chan et al., 2019). Moreover, the voluntary nature of the intervention and the fact that students who did not play any game still received the financial compensation at the end of the study may also explain the low engagement rates with the quiz-games.

The short duration of the intervention and the lack of follow-up assessment are other study limitations as participants may have needed more time to engage with the intervention and process the given information before a measurable impact presents itself. The intention to treat analysis approach used in this study tends to de-emphasise the magnitude of the intervention on outcomes, and the use of self-reported questionnaires may have decreased the accuracy of the collected data. Despite the small sample size, an effort was made to recruit participants throughout the academic year to consider seasonal factors that have been found to affect weight-related behaviours of students (Deliens et al., 2014, 2015; Small et al., 2013). Finally, although positive associations have been found between knowledge and dietary changes (Spronk et al., 2014), dietary, physical activity and sedentary behaviour in university students is affected by a cluster of factors not considered in this study (e.g. social, financial and environmental) (Deliens et al., 2014, 2015) and therefore, multicomponent interventions may be more appropriate to achieve substantial lifestyle behaviour changes in this population (Belogianni and Baldwin, 2019).

^bThose holding a nutrition qualification were excluded from the analysis.

^cThose on a special diet were excluded from the analysis.

Conclusion

Online quiz-games seem to be well-accepted and easy to implement in student populations; however, they may not be sufficient to provide robust changes in knowledge and weight-related behavioural outcomes. Therefore, further investigation is needed to identify the specific gamification features that have the potential to promote dietary and physical activity outcomes. Researchers should further evaluate students' motivation to change their lifestyle behaviours as well as their motivation to engage with the games to get a better understanding of the characteristics of successful game-based interventions. Adding social and interactive activities (e.g. cooking classes, workshops), adjusting the university environment (e.g. by enhancing the availability of healthy foods in cafeterias and improving access to gyms) and using game-based learning with social features may be key elements in successful interventions to improve knowledge and promote healthy weight-related behaviours among university students.

Acknowledgements

The authors thank students and staff at the two universities involved in the study as well as the Kahoot! Support team.

Declaration of conflicting interest

The author(s) declared the following potential conflicts of interest with respect to the research, authorship and/or publication of this article: H.J.M. is a senior medical writer with EMJ, London, UK.

Funding

The author(s) disclosed receipt of the following financial support for the research, authorship and/or publication of this article: K.B. received a studentship by Kingston University to pursue a doctorate associated with this study; however, no external funding was received for the research itself.

ORCID iDs

Katerina Belogianni https://orcid.org/0000-0002-3634-7861
Ann Ooms https://orcid.org/0000-0002-5217-1907

Hannah Jayne Moir https://orcid.org/0000-0001-5039-4069

Supplemental material

Supplemental material for this article is available online.

References

Arias-Palencia NM, Solera-Martínez M, Gracia-Marco L, et al. (2015) Levels and patterns of objectively assessed physical activity and compliance with different public health guidelines in university students. *PLoS ONE* 10(11): e0141977.

Arnett JJ (2000) Emerging adulthood: A theory of development from the late teens through the twenties. *The American Psychologist* 55(5): 469–480.

Bauer KW, Larson NI, Nelson MC, et al. (2009) Fast food intake among adolescents: Secular and longitudinal trends from 1999 to 2004. *Preventive Medicine* 48(3): 284–287.

Belogianni K and Baldwin C (2019) Types of interventions targeting dietary, physical activity, and weightrelated outcomes among university students: A systematic review of systematic reviews. *Advances in Nutrition* 10(5): 848–863.

Belogianni K, Ooms A, Ahmed H, et al. (2019) Rationale and design of an online educational program using game-based learning to improve nutrition and physical activity outcomes among university students in the United Kingdom. *Journal of the American College of Nutrition* 38(1): 23–30.

- Belogianni K, Ooms A, Lykou A, et al. (2021) Nutrition knowledge among university students in the UK: A cross-sectional study. *Public Health Nutrition* 1: 91–98.
- Biggs J and Tang C (2011) *Teaching for Quality Learning at University*. Maidenhead: McGraw-Hill Education.
- Chan G, Arya A, Orji R, et al. (2019) Motivational strategies and approaches for single and multi-player exergames: A social perspective. *PeerJ. Computer Science* 5: e230.
- Cooke R and Papadaki A (2014) Nutrition label use mediates the positive relationship between nutrition knowledge and attitudes towards healthy eating with dietary quality among university students in the UK. *Appetite* 83: 297–303.
- Corder K, Winpenny E, Love R, et al. (2019) Change in physical activity from adolescence to early adult-hood: A systematic review and meta-analysis of longitudinal cohort studies. *British Journal of Sports Medicine* 53(8): 496–503.
- Craig CL, Marshall AL, Sjöström M, et al. (2003) International Physical Activity Questionnaire: 12-country reliability and validity. *Medicine & Science in Sports & Exercise* 35(8): 1381–1395.
- Deforche B, Van Dyck D, Deliens T, et al. (2015) Changes in weight, physical activity, sedentary behaviour and dietary intake during the transition to higher education: A prospective study. *International Journal of Behavioral Nutrition and Physical Activity* 15(12): 16.
- Deliens T, Clarys P, De Bourdeaudhuij I, et al. (2014) Determinants of eating behaviour in university students: A qualitative study using focus group discussions. *BMC Public Health* 14: 53.
- Deliens T, Deforche B, De Bourdeaudhuij I, et al. (2015) Determinants of physical activity and sedentary behaviour in university students: A qualitative study using focus group discussions. *BMC Public Health* 28(15): 201.
- Dellos R (2015) Kahoot! A digital game resource for learning. *International Journal of Instruction Technology* and Distance Learning 12(4): 49–52.
- Deterding S, Dixon D, Khaled R, et al. (2011) From game design elements to gamefulness: Defining 'gamification'. *Mindtrek: ACM* 1: 9–15.
- Donkin L, Christensen H, Naismith SL, et al. (2011) A systematic review of the impact of adherence on the effectiveness of e-therapies. *Journal of Medical Internet Research* 13(3): e52.
- Duan YP, Wienert J, Hu C, et al. (2017) Web-based intervention for physical activity and fruit and vegetable intake among Chinese university students: A randomized controlled trial. *Journal of Medical Internet Research* 19(4): e106.
- Duffey KJ, Steffen LM, VanHorn L, et al. (2012) Dietary patterns matter: Diet beverages and cardiometabolic risks in the longitudinal Coronary Artery Risk Development in Young Adults (CARDIA) Study. *The American Journal of Clinical Nutrition* 95(4): 909–915.
- Felszeghy S, Pasonen-Seppänen S and Koskela (2019) Using online game-based platforms to improve student performance and engagement in histology teaching. *BMC Medical Education* 19(1): 273.
- Gold N, Yau A, Rigby B, et al. (2021) Effectiveness of digital interventions for reducing behavioral risks of cardiovascular disease in nonclinical adult populations: Systematic review of reviews. *Journal of Medical Internet Research* 1423(5): e19688.
- Gordon-Larsen P, The NS and Adair LS (2010) Longitudinal trends in obesity in the United States from adolescence to the third decade of life. *Obesity (Silver Spring, Md.)* 18(9): 1801–1804.
- Greene GW, White AA, Hoerr SL, et al. (2012) Impact of an online healthful eating and physical activity program for college students. *American Journal of Health Promotion* 27(2): e47–58.
- Gropper H, John JM, Sudeck G, et al. (2020) The impact of life events and transitions on physical activity: A scoping review. *PLoS ONE* 15(6): e0234794.
- Huard Pelletier V, Lessard A, Piché F, et al. (2020) Video games and their associations with physical health: A scoping review. *BMJ Open Sport & Exercise Medicine* 6(1): e000832.
- IBM Corp (2016) IBM SPSS Statistics for Windows (Version 24.0). Armonk, NY: IBM Corp.

- Kapp K (2012) The Gamification of Learning and Instruction: Game-based Methods and Strategies for Training and Education. New York; John Wiley & Sons.
- Kliemann N, Wardle J, Johnson F, et al. (2016) Reliability and validity of a revised version of the General Nutrition Knowledge Questionnaire. *European Journal of Clinical Nutrition* 70(10): 174–1180.
- Kolodinsky J, Harvey-Berino JR, Berlin L, et al. (2007) Knowledge of current dietary guidelines and food choice by college students: Better eaters have higher knowledge of dietary guidance. *Journal of the American Dietetic Association* 107(8): 1409–1413.
- Kullen CJ, Farrugia JL, Prvan T, et al. (2016) Relationship between general nutrition knowledge and diet quality in Australian military personnel. *The British Journal of Nutrition* 115(8): 1489–1497.
- Larson NI, Neumark-Sztainer D, Hannan PJ, et al. (2007) Trends in adolescent fruit and vegetable consumption, 1999-2004: Project EAT. *American Journal of Preventive Medicine* 32(2): 147–150.
- Leppälä J, Lagström H, Kaljonen A, et al. (2010) Construction and evaluation of a self-contained index for assessment of diet quality. *Scandinavian Journal of Public Health* 38(8): 794–802.
- Micallef D, Brennan L, Parker L, et al. (2021) Where do online games fit into the health behaviour ecology of emerging adults: A scoping review. *Nutrients* 13(8): 2895.
- Morgan JF, Reid F and Lacey JH (1999) The SCOFF questionnaire: Assessment of a new screening tool for eating disorders. *BMJ*: 319: 1467–1468.
- Nelson MC, Neumark-Stzainer D, Hannan PJ, et al. (2006) Longitudinal and secular trends in physical activity and sedentary behavior during adolescence. *Pediatrics* 118(6): e1627–e1634.
- Nelson MC, Story M, Larson NI, et al. (2008) Emerging adulthood and college-aged youth: An overlooked age for weight-related behavior change. *Obesity (Silver Spring, Md.)* 16(10): 2205–2211.
- Neureiter D, Klieser E, Neumayer B, et al. (2020) Feasibility of Kahoot! as a Real-Time Assessment Tool in (Histo-)pathology Classroom Teaching. *Advances in Medical Education and Practice* 11: 695–705.
- OECD (2014) How many young people enter tertiary education? In: *Education at a Glance: Highlights 2014*. Paris: OECD Publishing, pp. 28–29. Available at: https://doi.org/10.1787/eag_highlights-2014-en
- Okazaki K, Okano S, Haga S, et al. (2014) One-year outcome of an interactive internet-based physical activity intervention among university students. *International Journal of Medical Informatics* 83(5): 354–360.
- Pelletier JE, Graham DJ and Laska MN (2014) Social norms and dietary behaviors among young adults. American Journal of Health Behavior 38(1): 144–152.
- Pereira P, Duarte E, Rebelo F, et al. (2014) A review of gamification for health-related contexts. In: *Lecture notes in computer science (including subseries lecture notes in artificial intelligence and lecture notes in bioinformatics)* 8518 LNCS(PART2), Heraklion, pp. 742–753. Available at: https://link.springer.com/book/10.1007/978-3-319-07626-3 (accessed 15 June 2023).
- Pope L, Hansen D and Harvey J (2017) Examining the weight trajectory of college students. *Journal of Nutrition Education and Behavior* 49(2): 137–141.
- Ramsden P (1992) Learning to Teach in Higher Education. London; New York: Routledge.
- Rangul V, Bauman A, Holmen TL, et al. (2012) Is physical activity maintenance from adolescence to young adulthood associated with reduced CVD risk factors, improved mental health and satisfaction with life: The HUNT Study, Norway. *International Journal of Behavioral Nutrition and Physical Activity* 14(9): 144.
- Ream GL, Elliott LC and Dunlap E (2013) Trends in video game play through childhood, adolescence, and emerging adulthood. *Psychiatry Journal* 2013: 301460.
- Reiner M, Niermann C, Jekauc D, et al. (2013) Long-term health benefits of physical activity a systematic review of longitudinal studies. *BMC Public Health* 8(13): 813.
- Small M, Bailey-Davis L, Morgan N, et al. (2013) Changes in eating and physical activity behaviors across seven semesters of college: Living on or off campus matters. *Health Education & Behavior* 40(4): 435–441.
- Spronk I, Kullen C, Burdon C, et al. (2014) Relationship between nutrition knowledge and dietary intake. *British Journal Nutrition* 111(10): 1713–1726.
- Statista (2021) Video games market in the United Kingdom Statistics & Facts. Available at: https://www.statista.com/topics/1763/gaming-in-the-united-kingdom/ (accessed 15 June 2023).

Thomas S, Reading J and Shephard RJ (1992) Revision of the Physical Activity Readiness Questionnaire (PAR-Q). Canadian Journal of Sport Sciences = Journal Canadian des Sciences du Sport 17(4): 338–345.

- Urbaniak GC and Plous S (2015) *Research Randomizer* (Version 4.0) [Computer software]. Available at: http://www.randomizer.org/about/ (accessed 20 January 2017).
- Vadeboncoeur C, Townsend N and Foster C (2015) A meta-analysis of weight gain in first year university students: Is freshman 15 a myth? *BMC Obesity* 2: 22.
- Winpenny EM, Penney TL, Corder K, et al. (2017) Change in diet in the period from adolescence to early adulthood: A systematic scoping review of longitudinal studies. *International Journal of Behavioral Nutrition and Physical Activity* 14(1): 60.
- Winpenny EM, Van Sluijs EMF, White M, et al. (2018) Changes in diet through adolescence and early adulthood: Longitudinal trajectories and association with key life transitions. *International Journal of Behavioral Nutrition and Physical Activity* 15(1): 86.
- Yahia N, Wang D, Rapley M, et al. (2015) Assessment of weight status, dietary habits and beliefs, physical activity, and nutritional knowledge among university students. *Perspectives in Public Health* 136(4): 231–244.