

► Additional supplemental

material is published online

only. To view, please visit the

journal online (http://dx.doi.

org/10.1136/bjsports-2021-

¹Faculty of Physical Education

and Sport, Charles University,

²Department of Epidemiology,

Promotion, National Institute of

Cardiology, Warsaw, Poland

³Population Health Research

Institute, St George's University

⁴Department of Demography,

⁵Department of Social and

Correspondence to

Preventive Medicine, Faculty of Health Sciences, Medical

University of Lodz, Lodz, Poland

University of Lodz, Lodz, Poland

Dr Tomas Vetrovsky, Faculty of

Physical Education and Sport,

Charles University, Praque,

tomas.vetrovsky@gmail.com

Accepted 24 August 2022

Check for updates

© Author(s) (or their

employer(s)) 2022. Re-use

permitted under CC BY-NC. No

commercial re-use. See rights

and permissions. Published

Borowiec A, Juřík R, et al.

Br J Sports Med Epub ahead

of print: [please include Day

Month Year]. doi:10.1136/

bjsports-2021-105198

To cite: Vetrovsky T.

16252, Czech Republic;

Prague, Czech Republic

Cardiovascular Disease

Prevention, and Health

of London, London, UK

105198).

Do physical activity interventions combining selfmonitoring with other components provide an additional benefit compared with self-monitoring alone? A systematic review and meta-analysis

Tomas Vetrovsky (a), ¹ Agnieszka Borowiec, ² Roman Juřík (a), ¹ Charlotte Wahlich, ³ Witold Śmigielski (a), ⁴ Michal Steffl, ¹ James J Tufano, ¹ Wojciech Drygas, ^{2,5} Petr Stastny (a), ¹ Tess Harris, ³ Łukasz Małek²

ABSTRACT

Objective To determine the net effect of different physical activity intervention components on step counts in addition to self-monitoring.

Design A systematic review with meta-analysis and meta-regression.

Data sources Five databases (PubMed, Scopus, Web of Science, ProQuest and Discus) were searched from inception to May 2022. The database search was complemented with backward and forward citation searches and search of the references from relevant systematic reviews.

Eligibility criteria Randomised controlled trials comparing an intervention using self-monitoring (active control arm) with an intervention comprising the same treatment PLUS any additional component (intervention arm).

Data extraction and synthesis The effect measures were mean differences in daily step count. Meta-analyses were performed using random-effects models, and effect moderators were explored using univariate and multivariate meta-regression models.

Results Eighty-five studies with 12 057 participants were identified, with 75 studies included in the metaanalysis at postintervention and 24 at follow-up. At postintervention, the mean difference between the intervention and active control arms was 926 steps/ day (95% CI 651 to 1201). At a follow-up, the mean difference was 413 steps/day (95% CI 210 to 615). Interventions with a prescribed goal and involving human counselling, particularly via phone/video calls, were associated with a greater mean difference in the daily step count than interventions with added print materials, websites, smartphone apps or incentives. Conclusion Physical activity interventions that combine self-monitoring with other components provide an additional modest yet sustained increase in step count compared with self-monitoring alone. Some forms of counselling, particularly remote phone/video counselling, outperformed other intervention components, such as websites and smartphone apps.

PROSPERO registered number CRD42020199482.

BACKGROUND

Given the high prevalence of physical inactivity and its associated public health burden,¹ it is not surprising that researchers continue to explore

WHAT IS ALREADY KNOWN

- ⇒ Self-monitoring of physical activity behaviour is a cornerstone of many complex physical activity interventions.
- ⇒ Self-monitoring using smartphone applications and activity trackers is effective in increasing physical activity levels.

WHAT ARE THE NEW FINDINGS

- ⇒ Additional intervention components further bolster the effect of self-monitoring.
- ⇒ Prescribed goal and human counselling are particularly effective in increasing physical activity above and beyond self-monitoring.
- ⇒ Remote phone/video counselling is a potentially highly effective and convenient component of physical activity interventions.

which interventions can effectively and sustainably increase physical activity (PA).² Such interventions are usually complex³ and consist of multiple components (eg, counselling, incentives, text messages and activity monitors).⁴⁻¹⁰ However, these complex interventions are typically assessed in parallel randomised controlled trials (RCTs) comparing an intervention arm to a usual care control arm. Consequently, these studies cannot determine which specific components actually contribute to the overall intervention effect and which components may have no effect or even a deleterious effect.¹¹ Despite implementing alternative study designs such as factorial RCTs¹² and microrandomised trials,¹³ the contribution of individual intervention components is still poorly understood.⁸

One of the most frequent components employed in complex PA interventions is self-monitoring,^{8 10} a crucial element of health promotion and disease prevention. Social cognitive theory states the importance of self-regulation as a source of behaviour change with self-monitoring one of the three core components.¹⁵ Historically, intervention participants recorded their daily PA in diaries,¹⁶ but selfmonitoring with pedometers, fitness trackers and smartphone apps (collectively called activity monitors) has now become a cornerstone of PA interventions.^{17–19} A succession of systematic reviews has demonstrated that self-monitoring using different

BMJ

by BMJ.



1

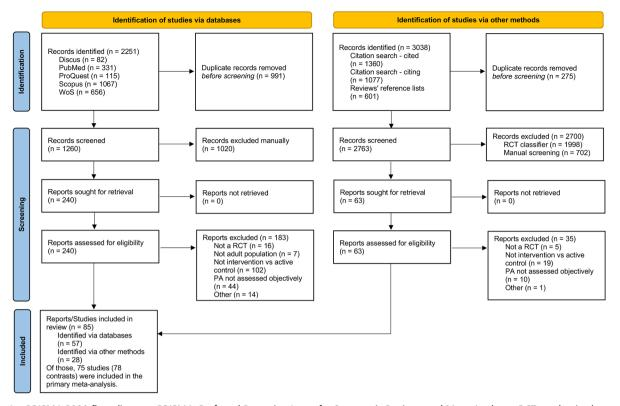


Figure 1 PRISMA 2020 flow diagram. PRISMA, Preferred Reporting Items for Systematic Reviews and Meta-Analyses; RCT, randomised controlled trial.

activity monitors leads to substantial PA increases which can be maintained long term. $^{9\ 10\ 16\ 19\ 20}$

Eligibility criteria

Considering the positive impact of self-monitoring on PA levels, it would be worth questioning if the effect of various complex PA interventions is primarily caused by self-monitoring alone and if additional components further bolster the effects or have no effects. For example, a recent meta-regression of step-count monitoring interventions compared with usual care suggested that interventions that also included counselling or incentives were not better than simpler interventions without counselling or incentives.¹⁰ Thus, it seems pertinent to question the net effect of various intervention components above and beyond the self-monitoring effects, especially as some of these components (eg, in-person counselling) are often resource-

intensive compared with self-monitoring.^{21 22} Ultimately, the net effect of additional components (ie, after subtracting the effect of self-monitoring) can only be isolated in RCTs comparing the complex intervention including selfmonitoring against self-monitoring alone (an 'active control' arm) rather than against a usual care control arm. Thus, this study's aim was to conduct a systematic review and meta-analysis of these RCTs to determine whether complex PA interventions that combine self-monitoring using activity monitors with other intervention components provide an additional benefit to selfmonitoring alone.

METHODS

This review was performed in accordance with the Preferred Reporting Items for Systematic Reviews and Meta-Analyses 2020 statement.²³ The protocol of this review can be found in the supplemental file online.

This review included RCTs that compared an intervention using self-monitoring with an activity monitor to increase PA (active control arm) to an intervention that comprised precisely the same treatment as the active control PLUS any additional component intended to increase PA above the levels achieved in the active control condition (intervention arm).

The term 'component' is commonly used in the literature on complex interventions; however, it has no conventional definition.^{3 24} For the purpose of this study, we have introduced a working definition of a 'component' as a self-contained tool or channel that requires additional effort and cost to be developed, delivered and maintained. Examples of these components typically involve tools such as financial incentives or smartphone apps and channels such as in-person counselling or text messages.

Our use of the terms 'active control' and 'intervention' does not necessarily align with other authors' labels. For example, studies often compared three arms: (1) usual care control, (2) pedometer-only intervention and (3) pedometer-plus-counselling intervention. In this specific case, the first arm would not be included in our review, the second arm would be labelled as 'active control', and the third arm as 'intervention'. Furthermore, using the term 'active control' does not imply that this arm did not receive anything else other than the self-monitoring device. Active control arms often received print materials, education, etc, but they could still be eligible provided that the intervention arm received everything the active control arm received, plus some additional 'intervention' component(s). Studies where the active control arm received anything that was not also contained in the intervention arm were excluded, even when study authors labelled it as 'active control'.

Studies comparing different intensities of the same component (eg, low vs greater frequency of counselling, or sum of incentives), different types of the same component (eg, individual vs team-based incentives), or additional behaviour change techniques within the same component (eg, the addition of social comparison feature to an app) were ineligible. Studies were also excluded when active control participants were specifically instructed not to increase their PA despite receiving the activity monitor, or when they received a blinded monitor (for PA recording, but not for self-monitoring). Studies of dietary interventions where PA self-monitoring was also performed were included, provided that the intervention arm received an additional component with the aim to increase PA and not just to improve diet.

Studies in adults aged 18 or over, both healthy subjects and patients with specific diseases and conditions, were eligible. Both individually and cluster randomised trials were eligible. Finally, only studies that reported objectively assessed PA outcomes (eg, step count, minutes of moderate-to-vigorous PA (MVPA)) were eligible.

Information sources, search strategy and selection process

An initial search of five databases (PubMed, Scopus, Web of Science, ProQuest, Discus) was performed in July 2020 and updated in May 2022. Search strings combined terms related to the domain being studied (eg, "physical activity" or "steps") AND intervention of interest (eg, "monitor" or "pedometer") AND terms signalling the presence of the active control arm (eg, "active control" or "three arms"). Searches were limited to articles in English published in peer-reviewed journals but did not include any date limits. Details on the search strategy are presented in a supplemental file online.

Records were uploaded to EndNote VX9, where duplicates were removed. Title and abstract and full-paper screening were conducted independently by two reviewers (ŁM and RJ) and discrepancies were resolved through discussion and consultation with the wider author team (TV, TH and PS).

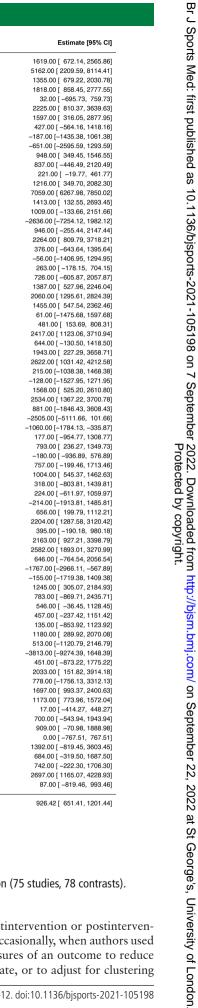
In addition, backward and forward citation searches for the included articles²⁵ and a search of the reference lists of the relevant systematic reviews were performed.^{10 17 18 26-28} The resulting records were uploaded to EndNote V.X9, deduplicated and screened for RCTs with an RCT classifier (https://robotsearch.vortext.systems) using the balanced machine learning model.²⁹ Following the automatic screening, the remaining records were screened manually using the same strategy as with the database search.

Data collection process and data items

Data from included studies were extracted using a prepiloted Excel spreadsheet. Sample characteristics were jointly extracted by PS and RJ. A description of the active control and intervention conditions were first jointly extracted by ŁM, AB and WS. Using these excerpts, we (TV, ŁM and MS) developed a coding scheme by grouping the components into commonlanguage categories such as 'text messages', 'human counselling' or 'website'. For example, the 'text messages' category included traditional mobile phone SMSes but also tweets and push notifications. The 'human counselling' category was further divided into subcategories according to the mode of contact (eg, face to face, email, and phone and video calls). The interventions were then coded for the presence of these components jointly by ŁM, AB, WD and WS., and independently in duplicate by TV. The discrepancies were resolved by consensus. In addition, whether



Figure 2 Risk of bias judgements.



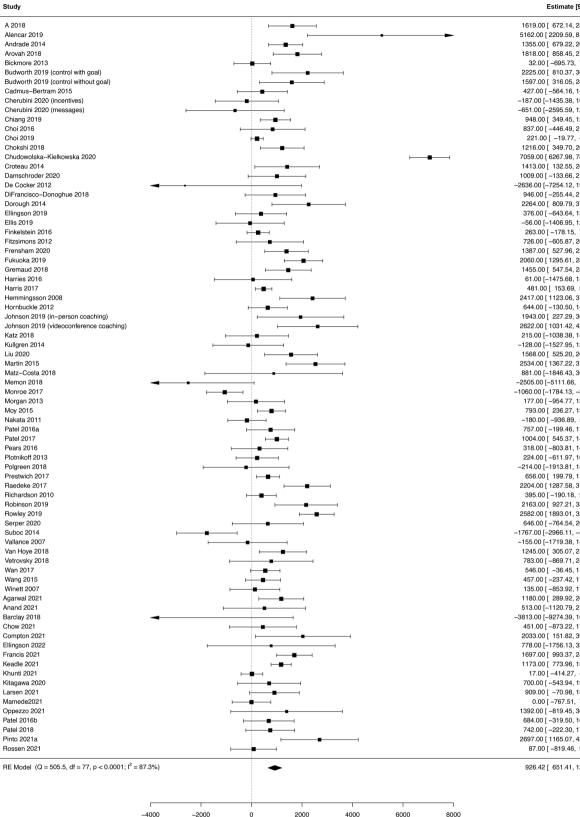


Figure 3 Mean difference in daily step count between the intervention and active control arms at postintervention (75 studies, 78 contrasts).

Mean difference [steps]

the participants received a specific goal for PA (eg, 10 000 steps/ day) was also coded.

PA outcomes were extracted by TV. Preferably, change scores from baseline to postintervention were extracted. When not

available, preintervention and postintervention or postintervention only values were extracted. Occasionally, when authors used models to adjust for baseline measures of an outcome to reduce risk of bias due to high attrition rate, or to adjust for clustering

| Table 1 Population-related effect moderators analysed as covariates in a series of univariate meta-regression models | | | | | | | | |
|---|---------------------|---------------------------------|---------|--------------------|--------------------|--|--|--|
| Covariate in the univariate model | No of contrasts (k) | Regression coefficient (95% CI) | p-value | l ² (%) | R ² (%) | | | |
| Age (years) | 76 | 12.0 (-9.3 to 33.4) | 0.269 | 87 | 0.4 | | | |
| Percentage of females (%) | 72 | -0.83 (-12.6 to 11.0) | 0.891 | 88 | 0.0 | | | |
| Body mass index (kg/m ²) | 55 | 64.4 (-32.2 to 161) | 0.192 | 89 | 0.1 | | | |
| Sedentariness* (1=sedentary) | 78 | -28 (-588 to 530) | 0.920 | 87 | 0.0 | | | |
| Health status* (1=chronically ill) | 78 | 111 (-443 to 665) | 0.695 | 87 | 0.0 | | | |
| Healthcare setting* (1=from healthcare settings) | 78 | 247 (-322 to 817) | 0.395 | 87 | 0.0 | | | |

Each row represents a single univariate meta-regression model with an intercept and the covariate of interest. The regression coefficients for the intercepts are not reported. For continuous covariates, the regression coefficients express an average change in the mean difference between intervention groups' and active controls' daily step count for a one-unit increase in the mean value of the covariate. For binary covariates, the regression coefficients express a change in the mean difference between intervention groups' and active controls' daily step count associated with the presence of the covariate.

*These covariates entered the models as binary variables (1=studies that specifically recruited participants who were sedentary, chronically ill and from healthcare settings, respectively; 0=studies that did not specifically recruit these patients).

in cluster RCTs, estimates of effect were extracted directly. In addition, PA outcomes at the longest follow-up were extracted using the same strategy as for the outcomes at postintervention.

Risk of bias assessment

The risk of bias for each study was assessed by CW and independently assessed again by ŁM, WS, RJ or TV; disagreements were resolved through discussions with TH. The Cochrane Risk of Bias tool was used to assess the risk of bias (low, unclear or high risk) in each study for the following six domains: random sequence generation, allocation concealment, blinding of participants and personnel, blinding of outcome assessment, incomplete outcome data and selective reporting.³⁰

Effect measures and synthesis methods

The effect measures were the mean differences (MDs) in the daily step count between active control arms and intervention arms. The effect measures of cluster randomised trials were adjusted for clustering effects as recommended by the Cochrane Handbook.³¹ Meta-analyses were performed using random-effects models with a restricted maximum-likelihood estimator. Meta-analyses findings were presented using forest plots. The presence of publication bias was assessed using visual inspection of a funnel plot and random-effects version of Egger's regression test. To check the robustness of the primary analysis, sensitivity analyses were carried out by excluding studies with active control arms (A) not having a set goal, (B) receiving an additional PA intervention component beyond activity monitor and a set goal, (C) receiving a non-PA intervention and (D) studies with small sample size (<40 participants).

The existence of heterogeneity was assessed using the I^2 statistic, which describes the percentage of total variation across studies that is due to heterogeneity rather than chance.³² The I² values were interpreted according to the Cochrane Handbook as not important (0% -40%), moderate (30%-60%), substantial (50%-90%) and considerable (75%-100%) heterogeneity.³¹ In case of substantial to considerable heterogeneity, effect moderators were explored using a series of univariate and multivariate meta-regression models. Potential moderators involved population characteristics (age, sex, body mass index (BMI), sedentariness, health status and healthcare setting) and intervention characteristics (intervention duration, presence of a set goal, intervention components including diary, print materials, website, smartphone app, text messages, incentives and human counselling). The amount of heterogeneity explained by the moderators included in the meta-regression models was expressed using R² statistics.³³

The significance level for all statistical tests was set at a p < 0.05. All analyses were performed using the metafor package (V.2.0–0) in R V.3.4.4 (The R Foundation for Statistical Computing, Vienna, Austria).

Differences from published protocol

The final protocol of this review and meta-analysis slightly deviated from the originally registered protocol (online supplemental file 1, PROSPERO CRD42020199482) in the following aspects: (1) The EMBASE database was not searched because we lost access to it. However, Web of Science and ProQuest databases were searched instead of EMBASE; (2) As nearly all the studies reported daily step count as the PA outcome, we did not perform meta-analyses with minutes of MVPA and other outcomes as originally intended. Only 19 studies reported minutes of MVPA, and 15 of these also reported step count; (3) Consequently, not mixing step count and minutes of MVPA in one meta-analysis allowed us to use an absolute MD in daily steps instead of a standardised MD (Hedge's g) as the measure of effect; and (4) The moderator analysis was performed using the meta-regression instead of subgroup analysis.

RESULTS

Study selection

We identified 57 eligible reports via the database search, 24 reports via backward and forward citation searches, and four reports by searching reference lists of relevant reviews. Altogether, 85 studies were included in the systematic review (figure 1).^{34–118}

Of those 85 studies, 75 studies provided sufficient details on the primary outcome at postintervention and were included in the primary meta-analysis. In most studies, multiple relevant arms were aggregated; however, in three studies, ⁵⁶ ⁵⁷ ⁶⁵ we chose to analyse the arms separately as they differed in factors explored in meta-regression (eg, in-person vs video coaching). In these three studies, we split the comparator group between the two arms to avoid double-counting it.³¹ Consequently, 78 contrasts were analysed in the primary meta-analysis at the end of the intervention.

Twenty-three studies also provided outcome data at follow-up. In addition, one study⁹⁷ reported follow-up data in a separate report.¹¹⁹ In total, 24 studies and 25 contrasts were analysed in the meta-analysis at follow-up.

Study characteristics

Full details of the 85 studies included in the review are shown in the online supplemental file 3. The studieswere published

| Table 2 | Intervention-related effect moderators analysed as |
|------------|--|
| covariates | s in multivariate meta-regression models |

| Covariates in the multivariate model | Regression coefficient (95% Cl) | p-value | l ² (%) | R ² (%) |
|--------------------------------------|------------------------------------|---------|--------------------|--------------------|
| Model 1 | | | 84 | 13.9 |
| Intercept | 334 (-268 to 937) | 0.277 | | |
| Intervention duration (weeks) | -11.2 (-21.3 to -1.1) | 0.030 | | |
| Set goal | 548 (-46 to 1142) | 0.071 | | |
| Counselling* | 1025 (321 to 1730) | 0.004 | | |
| Diary | 521 (-566 to 1608) | 0.348 | | |
| Print materials | 235 (-611 to 1081) | 0.586 | | |
| Website | -149 (-910 to 612) | 0.701 | | |
| Mobile app | -150 (-1170 to 872) | 0.774 | | |
| Text messages | 498 (-322 to 1730) | 0.234 | | |
| Incentives | 524 (-250 to 1298) | 0.185 | | |
| Model 2 | | | 84 | 17.6 |
| Intercept | 612 (224 to 1000) | 0.002 | | |
| Intervention duration (weeks) | -9.9 (-19.0 to -0.7) | 0.035 | | |
| Set goal | 600 (44 to 1155) | 0.034 | | |
| Counselling* | 795 (254 to 1336) | 0.004 | | |
| Model 3 | | | 84 | 16.2 |
| Intercept | 708 (320 to 196) | < 0.001 | | |
| Intervention duration (weeks) | -12.4 (-22.2 to -2.5) | 0.014 | | |
| Set goal | 564 (-14 to 1143) | 0.056 | | |
| Phone/video counselling | 1129 (303 to 1954) | 0.007 | | |
| Group counselling | 745 (-188 to 1677) | 0.118 | | |
| Email counselling | 518 (-381 to 1417) | 0.259 | | |
| In-person counselling | 72 (-741 to 885) | 0.862 | | |
| | | | | |

The models included all 78 contrasts. Intervention duration entered the models as a continuous variable. Its regression coefficient expresses an average change in the mean difference between intervention groups' and active controls' daily step count for a 1-week increase in the intervention duration. All other covariates entered the models as binary variables (0 = not present, 1 = present). Their regression coefficients express a change in the mean difference between intervention groups' and active controls' daily step count associated with the presence of the component. Bold numbers correspond to statistically significant p-values.

*The term 'counselling' comprises all forms of human counselling, that is, in-person, phone/video, group and email counselling.

between 2007 and 2022. The majority of the studies were conducted in the USA (n=52), followed by the UK (n=10), Canada (n=3), Australia, Belgium, Japan, Singapore, Sweden (n=2 per country), Czechia, Denmark, Indonesia, Malaysia, the Netherlands, Pakistan, Poland, South Korea, Switzerland and Taiwan (n=1 per country). Thirty-five studies were conducted in healthcare settings, 18 at the university or college, and the remaining 32 studies were conducted in community or mixed settings. Three studies were cluster randomised trials.^{38 91 117}

The studies compared two (n=47), three (n=27), four (n=10) and five (n=1) arms. However, only 10 studies had 3 or more arms relevant to, and included in, the review. The number of study participants (counting only those from the relevant arms) ranged from 9 to 906 (median 80). In total, 12 057 participants were included in the review (9300 in the primary meta-analysis); of those, 60% were female. Participants' mean age ranged from 20 to 76 (median 50), and their mean BMI ranged from 22 to 47 (median 30). Thirty-four studies specifically reported recruiting sedentary adults. Forty-four studies recruited adults with chronic conditions (type 2 diabetes, overweight or obesity, hypertension, ischaemic heart disease, chronic obstructive pulmonary disease, breast cancer or Parkinson's disease).

Intervention duration ranged from 1 week to 48 months (median 12 weeks); only 26 studies were longer than 3 months. Length of follow-up beyond the intervention ranged from 4 to 48 weeks (median 12 weeks). The types of self-monitoring devices used as the active control included pedometers (n=36),

represented by predominantly Yamax (n=19) and Omron (n=13) brands; wearable fitness trackers (n=39) dominated by various models of Fitbit (n=27); and smartphone apps (n=8). In 55 studies, the active control arms received a specific goal of increasing PA. In 53 studies, the active control arms received at least one additional component intended to increase PA beyond self-monitoring: print materials (n=23); instructions to keep a step count diary (n=31); education and/or counselling (n=38). In 14 studies, the active control arms were exposed to a dietary (n=13) or sleep and stress (n=1) intervention. The contrasts between intervention and active control arms included addition of a set goal (n=27), print materials (n=12), step count diary (n=7), incentives (n=19), website (n=19), smartphone app (n=8), text messages (n=15), structured exercise (n=5) or human counselling (n=36). Counselling was provided in-person (n=10), as group counselling (n=7), via emails (n=9) or via phone or video calls (n=15).

Risk of bias

Risk of bias judgements are presented in figure 2 with supporting quotes and justifications provided in the online supplemental file 4. Random sequence generation and reporting bias varied a lot between studies (54 low, 14 unclear and 17 high risk of bias). Allocation concealment was generally poorly reported, with a large number of studies being assessed as having an 'unclear' risk of bias for this domain (34 low, 49 unclear and 2 high risk of bias). Given the unavoidable risks associated with trials of behavioural interventions, which makes blinding unlikely, the majority of studies were judged to be at high risk of performance bias (7 low, 4 unclear and 74 high risk of bias). Outcome assessment (detection bias) was generally rated as low, due to the objective PA measures used (78 low and 7 high risk of bias). Most studies were judged to be at low risk of attrition bias; studies with high attrition rates (>20%),¹²⁰ unclear reasons for drop-outs and disproportional incomplete outcome data across trial arms were deemed to be at high risk (62 low, 11 unclear and 12 high risk of bias). Finally, the risk of selective reporting of the outcome (reporting bias) varied between studies (53 low, 9 unclear and 23 high risk of bias).

Effects at postintervention

At postintervention, the MD in daily step count between the intervention and active control arms (number of contrasts included in the analysis k=78) was 926 steps (95% CI 651 to 1201; I² 87%) (figure 3). The visual inspection of the funnel plot (online supplemental file 5) complemented Egger's regression test for funnel plot asymmetry (p=0.498) and indicated that publication bias was unlikely to have influenced the results.

Sensitivity analyses showed little change to the pooled effect sizes when excluding studies with active control arms receiving an additional PA intervention component beyond activity monitor and a set goal (k=32; MD 1023, 95% CI 772 to 1275; I² 52%), studies with active control arms receiving a non-PA intervention (k=66; MD 915, 95% CI 613 to 1217; I² 87%), studies with intervention duration <4 weeks (k=74; MD 883, 95% CI 599 to 1166; I² 88%), and studies with sample size<40 (k=63; MD 824, 95% CI 523 to 1125; I² 89%). However, when removing studies with active control arms not having a set goal, the MD between the intervention and active control arms substantially decreased (k=48; MD 710, 95% CI 459 to 961; I² 78%). Excluding studies judged as low risk of bias in less than three of the six domains did not affect the pooled effect size (k=61, MD 912, 95% CI 587 to 1237, I² 89%). However,

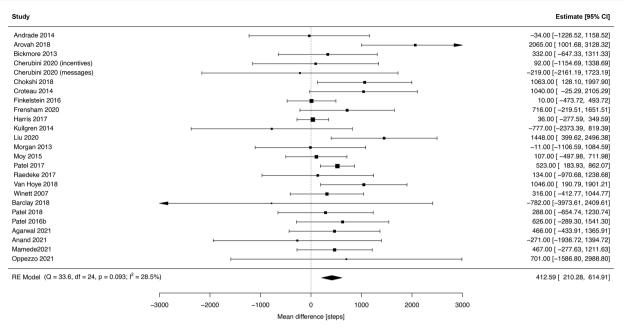


Figure 4 Mean difference in daily step count between the intervention and active control arms at follow-up (24 studies, 25 contrasts).

applying more stringent criteria and excluding studies with low risk of bias in less than four domains resulted in a decrease in the pooled effect size (k=41, MD 776, 95% CI 570 to 982, I² 63%).

Moderator analysis

Of the potential effect moderators related to the study population, neither age, percentage of females, BMI, being sedentary, suffering from chronic conditions, nor being recruited in a healthcare setting had a significant effect on daily step count in the univariate meta-regression models (table 1).

In the full multivariate meta-regression model that included intervention characteristics, only the intervention duration and addition of human counselling demonstrated significant moderating effects on daily step count (model 1, table 2). Starting with this model, we removed the non-significant variables one by one, starting with the one with the highest p-value, and the final model demonstrated a significant positive effect of a presence of a set goal and additional counselling and a significant negative effect of longer intervention duration on daily step count (model 2, table 2). To further explore the effect of different types of human counselling, we replaced the 'counselling' variable in this final model with dummy-coded binary variables representing individual counselling types. Of those, the addition of phone/ video counselling had the largest effect on daily step count, followed by group counselling which, however, did not fall within the predefined statistical significance level. The addition of email and in-person counselling had small and non-significant moderating effects (model 3, table 2).

Effects at follow-up

At follow-up, the MD in daily step count between intervention and active control arms (k=25) was 413 steps (95% CI 210 to 615; I² 29%) (figure 4). Visual inspection of the funnel plot (online supplemental file 5) complemented Egger's regression test for funnel plot asymmetry (p=0.767) and indicated that publication bias was unlikely to have influenced the results.

DISCUSSION

Combining other intervention components with self-monitoring using activity monitors provided an additional benefit of approximately 1000 steps/day compared with self-monitoring alone when assessed postintervention. At follow-up postintervention, this benefit reduced to less than half, but remained statistically significant at various time points.

Our findings are in contrast to Chaudhry et al's conclusion that additional counselling/incentives offer no further benefit over simple self-monitoring interventions.¹⁰ However, their meta-regression primarily searched for studies examining the effects of step count monitoring devices compared with usual care; hence, their conclusion was based on indirect comparison of studies with and without counselling/incentives. In contrast, our systematic review and meta-analysis directly compared interventions combining self-monitoring and counselling/incentives with self-monitoring alone.¹²¹

However, the net effect of additional components in our review (approximately 1000 steps/day) was substantially smaller than the effects of many complex interventions that also included self-monitoring, commonly ranging between 1500 and 2500 steps/day.^{17 18 122} Taken together with the previous evidence of the effect of self-monitoring alone (500–2000 steps/day),^{10 123} we can conclude that complex PA interventions owe part of their benefits to simple self-monitoring and their net effect is actually smaller than reported.

This conclusion is aptly illustrated by PACE-UP, the largest PA intervention trial to date.⁸³ This 3-month complex intervention comprising three practice nurse consultations and pedometer self-monitoring increased PA by 1172 steps/day compared with usual care. A third active control arm, in which participants received a pedometer with a set step count goal, delivered by post without any counselling or support, increased their PA by 692 steps/day compared with usual care controls. Consequently, the nurse consultation net effect was only 480 steps/day, less than half of the intervention effect when compared with usual care. Thus, we argue that all studies exploring complex PA interventions that combine self-monitoring with other components should compare their intervention against an active control

arm of self-monitoring with a set goal to isolate the additional components' net effects, particularly as these additional components are often costly and resource-intensive.

The active control arm's importance is further emphasised when addressing the maintenance of the intervention effect. At the 9-month follow-up of PACE-UP, the MDs between usual care and the (1) nurse counselling intervention and the (2) self-monitoring alone (active control group) were 677 steps/day and 642 steps/day, respectively. The nurse counselling net effect completely disappeared by the 9-month follow-up, while the pedometer-based self-monitoring effect was maintained in the same period⁸³ and up to 3 years.¹²⁴ Unlike PACE-UP, our meta-analysis demonstrated that the net effect of additional intervention components could be maintained for a certain period of time (median 3 months) if only reduced by half. Still, this finding does not weaken but rather supports our call for designing studies with active control arms.

Moderator analysis

Only intervention duration, the presence of a set goal, and the addition of human counselling (especially via phone/video calls) demonstrated significant moderating effects in the metaregression models. However, none of these models explained more than 18% of the heterogeneity (as measured by R^2 statistics), which suggests that the between-study variability in effect sizes is being driven by other sources, which were not captured in the models.

Intervention duration had a negative effect on increases in step count: each additional week decreased the step count on average by approximately 10 steps/day. Even though this finding may seem intuitive as participant engagement can decrease over time,^{28 125} most meta-analyses did not detect any effect of intervention duration,^{5 9 16 19 126} and some found that longer interventions had a greater effect on PA.¹²⁷ Thus, the impact of intervention duration on PA outcomes remains to be elucidated.

Our finding that setting a specific goal was associated with an increase of approximately 600 steps/day supports Bravata *et al*'s 2007 finding that 'having a step goal is the key predictor of increased PA',¹⁶ as well as numerous subsequent metaanalyses.^{8 9 17} Indeed, given that provision of a set goal is so powerful, does not require any additional resources, and is closely interconnected with self-monitoring, we argue that a set goal should be an integral part of active control arms together with self-monitoring.

Human counselling was the only intervention component with a significant moderating effect with phone/video counselling having the greatest effect. We are unaware of any review directly comparing phone/video with in-person or other types of human PA counselling. However, several remote feedback reviews indicated that phone/video calls are indeed a promising way of PA counselling.^{128 129} Thus, the use of phone/video counselling in PA interventions should be further explored as it offers a potentially highly effective and flexible tool, especially useful during the COVID-19 pandemic.¹³⁰

It is important to realise that not having a significant moderating effect, as was the case for financial incentives, text messages or in-person counselling, does not mean that the addition of these components had no impact on PA. The regression coefficients and their p-values reported in table 2 represent the moderating effect of the intervention component on the MD between the intervention and active control arms, not the total effect of interventions including this component. Therefore, the results of our moderator analyses do not contradict previous meta-analyses that demonstrated a significant effect of text messages,⁵ ¹³¹ in-person counselling,¹³² financial incentives⁴ ¹²⁷ ¹³³ and smart-phone apps¹⁷ ¹³⁴ on PA levels.

Studies exploring the financial incentives commonly use some form of objective self-monitoring and a set goal (frequently expressed in daily step count), as the incentives are usually contingent on meeting this goal. Similarly, most smartphone apps aimed to increase PA also include self-monitoring, either using internal smartphone accelerometers or accompanying wearables. However, unlike studies of financial incentives that almost always use self-monitoring alone as the active control arm,^{4 127 133} studies of smartphone apps rarely do.¹⁷ ¹²⁵ ¹³⁴ Therefore, the previous meta-analyses of smartphone apps17 125 134 could not distinguish whether the effect of the apps resulted mostly from self-monitoring alone or other additional features of the app. Thus, in line with our previous reasoning, we argue that future RCTs of smartphone apps should always consider including an active control arm (using an app with stripped features but still allowing the self-monitoring) as is already common in RCTs of financial incentives.

Strength and limitations

This is the first meta-analysis capable of isolating the additional benefit of various intervention components above and beyond simple self-monitoring. The high number of included studies allowed for robust detection of the net effect of these components at both the postintervention and follow-up time points. Additionally, we conducted a series of meta-regression models sufficiently powered to demonstrate the moderating effect of intervention duration, set goal and additional human counselling, especially phone/video counselling, supporting the findings of previous meta-analyses.

A potential limitation is in our identification of all eligible studies. As there is no easy way to detect studies comparing a PA intervention against an active control arm (only 11 out of 85 included studies used the term 'active control'), our search relied on proxy terms, such as 'three arms', 'with and without' or 'self-monitoring alone'. Thus, we could not be sure that our initial database search identified all eligible studies. We, therefore, applied a rigorous backward and forward citation search and also searched reference lists of six relevant systematic reviews to strengthen the database search. Even if we cannot ensure that we identified all eligible studies, the high number of studies included in the meta-analysis (n=75) makes it unlikely that a few more studies would have considerably affected our findings, as suggested by the series of sensitivity analyses.

A further limitation is the lack of clarity around the term 'component'. Our review identified studies employing conceptually very different approaches (eg, text messages, counselling, and financial incentives). While the scheme developed for coding the components is well fit for the purpose of this study, it has not been rigorously validated and limits comparability with other studies. Furthermore, some codes are very broad and involve components with various levels of sophistication (eg, the 'website' category spans simple educational websites as well as advanced gamified online programmes). Thus, future research would benefit from the development of a standardised taxonomy of intervention components, analogous to Michie's taxonomy of behaviour change.¹³⁵ While it was not the objective of this study, a refined coding of the intervention components using Michie's taxonomy could also provide us with a more robust insight into precisely which behaviour change techniques act as moderators. It might also be interesting to explore whether interventions are

based on theories (ie, the social cognitive theory) and explore the associated mechanisms that have been addressed with particular intervention characteristics.

Next, our findings that resulted from the meta-regression models need to be interpreted with caution due to the observational nature of meta-regression. Indeed, meta-regression can be subject to many pitfalls,¹²¹ and our conclusions on the differential effect of various components must be considered preliminary and need to be confirmed in future RCTs isolating the effects of individual components using active control arms or a factorial design.

In addition, the active control arms of many of the studies included in the meta-analysis also included some intervention components in addition to self-monitoring. Even though these components were usually minimal (eg, a leaflet with general information on the benefits of PA, one short educational session), they might have reduced the estimated effect of the additional component in intervention arms. However, the results of the sensitivity analysis excluding studies with active control arms receiving an additional PA intervention component beyond activity monitor and a set goal showed only a little increase in the pooled effect sizes when compared with the primary analysis (1023 vs 926 steps/day).

Finally, the findings of this meta-analysis can be inflated by low-quality studies. In fact, only 39 of 75 studies included in the meta-analysis at post-intervention were judged as having a low risk of bias in at least four out of six domains. The sensitivity analysis limited to these high-quality studies showed a considerable decrease in the pooled effect of additional components by approximately 150 steps/day when compared with the meta-analysis of all studies. Thus, the importance of using selfmonitoring with a set goal as active control groups seems to be all the more pertinent.

Implications for practice, policy and future research

Findings from this review and other literature⁸⁻¹⁰ ¹⁶ suggest that researchers should consider including self-monitoring using a simple activity monitor (or a smartphone app) together with a set goal (eg, adding 3000 steps/day to usual PA levels) as a fundamental component of all complex PA interventions. Furthermore, researchers assessing complex PA interventions in RCTs should compare the intervention arm against an active control arm consisting of self-monitoring and a set goal to isolate the net effects of additional intervention components. Along the same lines, policy-makers and practitioners should prioritise simple self-monitoring interventions (eg, pedometerbased or via smartphone apps) unless the effects of additional resource-intensive components above and beyond selfmonitoring alone are rigorously demonstrated. Specifically, advanced smartphone apps should be researched to determine whether they are a cost-effective means of increasing PA, as their effects might predominantly result from their selfmonitoring capacities.¹⁰

Finally, this review indicated that some forms of human counselling, particularly remote phone/video counselling, can be potentially very effective components of PA interventions. Given their lower costs compared with in-person counselling, and considering their convenience and suitability in times of pandemics and other scenarios that do not allow for face-to-face contact, remote counselling (complemented with self-monitoring and a set goal) should be further explored as a promising way of combatting yet another pandemic—that of physical inactivity. Complex PA interventions that combine self-monitoring using activity monitors with other intervention components provide an additional benefit above and beyond self-monitoring alone. Some forms of human counselling, particularly remote phone/ video counselling, outperformed other intervention components such as websites and smartphone apps.

Twitter Tomas Vetrovsky @tomasvet, Petr Stastny @SPetr66 and Łukasz Małek @ukaszMaek4

Contributors TV, ŁM and WD conceived the work; TV did the searches; ŁM, RJ, TV, TH and PS screened the records; ŁM, AB, WS, PS, WD, RJ and TV extracted the data; CW, ŁM, TV, RJ and TH assessed the risk of bias, TV and MS did the statistical analysis; TV, JT and TH wrote the manuscript. All authors read and approved the final manuscript.

Funding This work was supported by the Czech Health Research Council of the Ministry of Health of the Czech Republic (Grant Number NU21-09-00007).

Competing interests None declared.

Patient consent for publication Not applicable.

Ethics approval Not applicable.

Provenance and peer review Not commissioned; externally peer reviewed.

Supplemental material This content has been supplied by the author(s). It has not been vetted by BMJ Publishing Group Limited (BMJ) and may not have been peer-reviewed. Any opinions or recommendations discussed are solely those of the author(s) and are not endorsed by BMJ. BMJ disclaims all liability and responsibility arising from any reliance placed on the content. Where the content includes any translated material, BMJ does not warrant the accuracy and reliability of the translations (including but not limited to local regulations, clinical guidelines, terminology, drug names and drug dosages), and is not responsible for any error and/or omissions arising from translation and adaptation or otherwise.

Open access This is an open access article distributed in accordance with the Creative Commons Attribution Non Commercial (CC BY-NC 4.0) license, which permits others to distribute, remix, adapt, build upon this work non-commercially, and license their derivative works on different terms, provided the original work is properly cited, appropriate credit is given, any changes made indicated, and the use is non-commercial. See: http://creativecommons.org/licenses/by-nc/4.0/.

ORCID iDs

Tomas Vetrovsky http://orcid.org/0000-0003-2529-7069 Roman Juřík http://orcid.org/0000-0002-9645-2110 Witold Śmigielski http://orcid.org/0000-0002-5239-2988 Petr Stastny http://orcid.org/0000-0003-2841-374X

REFERENCES

- Katzmarzyk PT, Friedenreich C, Shiroma EJ, et al. Physical inactivity and noncommunicable disease burden in low-income, middle-income and high-income countries. Br J Sports Med 2022;56:101–6.
- 2 DiPietro L, Al-Ansari SS, Biddle SJH, et al. Advancing the global physical activity agenda: recommendations for future research by the 2020 who physical activity and sedentary behavior guidelines development group. Int J Behav Nutr Phys Act 2020;17:143.
- 3 Skivington K, Matthews L, Simpson SA, et al. A new framework for developing and evaluating complex interventions: update of medical Research Council guidance. BMJ;2021:n2061.
- 4 Luong M-LN, Hall M, Bennell KL, *et al.* The impact of financial incentives on physical activity: a systematic review and meta-analysis. *Am J Health Promot* 2021;35:236–49.
- 5 Smith DM, Duque L, Huffman JC, et al. Text message interventions for physical activity: a systematic review and meta-analysis. Am J Prev Med 2020;58:142–51.
- 6 Oliveira JS, Sherrington C, Amorim AB, et al. What is the effect of health coaching on physical activity participation in people aged 60 years and over? a systematic review of randomised controlled trials. Br J Sports Med 2017;51:1425–32.
- 7 Peachey MM, Richardson J, Tang AV. Environmental, behavioural and multicomponent interventions to reduce adults' sitting time: a systematic review and meta-analysis. *Brit J Sport Med* 2018;54:315.
- 8 McEwan D, Beauchamp MR, Kouvousis C, et al. Examining the active ingredients of physical activity interventions underpinned by theory versus no stated theory: a meta-analysis. *Health Psychol Rev* 2019;13:1–552.
- 9 Samdal GB, Eide GE, Barth T, et al. Effective behaviour change techniques for physical activity and healthy eating in overweight and obese adults; systematic review and meta-regression analyses. Int J Behav Nutr Phys Act 2017;14:42.

- 10 Chaudhry UAR, Wahlich C, Fortescue R, *et al.* The effects of step-count monitoring interventions on physical activity: systematic review and meta-analysis of community-based randomised controlled trials in adults. *Int J Behav Nutr Phys Act* 2020;17:129.
- 11 Chevance G, Perski O, Hekler EB. Innovative methods for observing and changing complex health behaviors: four propositions. *Transl Behav Med* 2020;11:ibaa026.
- 12 Schroé H, Van Dyck D, De Paepe A, *et al*. Which behaviour change techniques are effective to promote physical activity and reduce sedentary behaviour in adults: a factorial randomized trial of an E- and m-health intervention. *Int J Behav Nutr Phys Act* 2020;17:127.
- 13 Klasnja P, Rosenberg DE, Zhou J, et al. A quality-improvement optimization pilot of BariFit, a mobile health intervention to promote physical activity after bariatric surgery. Transl Behav Med 2021;11:530–9.
- 14 Howlett N, Trivedi D, Troop NA, et al. Are physical activity interventions for healthy inactive adults effective in promoting behavior change and maintenance, and which behavior change techniques are effective? a systematic review and meta-analysis. *Transl Behav Med* 2019;9:147–57.
- 15 Bandura A. Health promotion from the perspective of social cognitive theory. *Psychol Health* 1998;13:623–49.
- 16 Bravata DM, Smith-Spangler C, Sundaram V, et al. Using pedometers to increase physical activity and improve health: a systematic review. JAMA 2007;298:2296–304.
- 17 Laranjo L, Ding D, Heleno B, et al. Do smartphone applications and activity trackers increase physical activity in adults? systematic review, meta-analysis and metaregression. Br J Sports Med 2021;55:422–32.
- 18 S Oliveira J, Sherrington C, R Y Zheng E, Zheng ERY, et al. Effect of interventions using physical activity trackers on physical activity in people aged 60 years and over: a systematic review and meta-analysis. Br J Sports Med 2020;54:1188–94.
- 19 Compernolle S, DeSmet A, Poppe L, et al. Effectiveness of interventions using self-monitoring to reduce sedentary behavior in adults: a systematic review and meta-analysis. Int J Behav Nutr Phys Act 2019;16:63.
- 20 Wahlich C, Chaudhry UAR, Fortescue R, et al. Effectiveness of adult communitybased physical activity interventions with objective physical activity measurements and long-term follow-up: a systematic review and meta-analysis. *BMJ Open* 2020;10:e034541.
- 21 Johnson ST, Lier DA, Soprovich A, et al. How much will we pay to increase steps per day? examining the cost-effectiveness of a pedometer-based lifestyle program in primary care. Prev Med Rep 2015;2:645–50.
- 22 Anokye N, Fox-Rushby J, Sanghera S, et al. Short-term and long-term costeffectiveness of a pedometer-based exercise intervention in primary care: a within-trial analysis and beyond-trial modelling. BMJ Open 2018;8:e021978.
- 23 Page MJ, McKenzie JE, Bossuyt PM, et al. The PRISMA 2020 statement: an updated guideline for reporting systematic reviews. BMJ 2021;372:n71.
- 24 Skivington K, Matthews L, Simpson SA, et al. Framework for the development and evaluation of complex interventions: gap analysis, workshop and consultationinformed update. *Health Technol Assess* 2021;25:1–132.
- 25 Bramer WM. Reference checking for systematic reviews using endnote. J Med Libr Assoc 2018;106:542–6.
- 26 Larsen RT, Wagner V, Korfitsen CB, et al. Effectiveness of physical activity monitors in adults: systematic review and meta-analysis. BMJ 2022;376:e068047.
- 27 Kanejima Y, Kitamura M, Izawa KP. Self-monitoring to increase physical activity in patients with cardiovascular disease: a systematic review and meta-analysis. *Aging Clin Exp Res* 2019;31:163–73.
- 28 Patel ML, Wakayama LN, Bennett GG. Self-monitoring via digital health in weight loss interventions: a systematic review among adults with overweight or obesity. *Obesity* 2021;29:478–99.
- 29 Marshall IJ, Noel-Storr A, Kuiper J, *et al*. Machine learning for identifying randomized controlled trials: an evaluation and practitioner's guide. *Res Synth Methods* 2018;9:602–14.
- 30 Higgins JPT, Altman DG, Gøtzsche PC, et al. The cochrane collaboration's tool for assessing risk of bias in randomised trials. BMJ 2011;343:d5928.
- 31 Higgins J, Thomas J, Chandler J, eds. *Cochrane Handbook for Systematic Reviews of Interventions version 6.3 (updated February 2022)*. Cochrane, 2022. www.training. cochrane.org/handbook
- 32 Higgins JPT, Thompson SG, Deeks JJ, *et al*. Measuring inconsistency in meta-analyses. *BMJ* 2003;327:557.
- 33 Aloe AM, Becker BJ, Pigott TD. An alternative to R(2) for assessing linear models of effect size. *Res Synth Methods* 2010;1:272–83.
- 34 Ellingson LD, Lansing JE, Perez ML, et al. Facilitated health coaching improves activity level and chronic low back pain symptoms. *Transl J Am Coll Sports Med* 2022;7:e000192.
- 35 Compton P, Chaiyachati KH, Dicks T, *et al*. A randomized controlled trial to evaluate a behavioral economic strategy for improving mobility in veterans with chronic pain. *PLoS One* 2021;16:e0257320.
 26 Piete DM Viele Market F.
- 36 Pinto BM, Kindred M, Franco R, et al. A 'novel' multi-component approach to promote physical activity among older cancer survivors: a pilot randomized controlled trial. Acta Oncol 2021;60:968–75.

- Keadle SK, Meuter L, Phelan S, *et al.* Charity-based incentives motivate young adult cancer survivors to increase physical activity: a pilot randomized clinical trial. *J Behav Med* 2021;44:682–93.
 Menucle A, Marcella E, Carlos A, Carlos
- 38 Mamede A, Noordzij G, Jongerling J, et al. Combining web-based Gamification and physical Nudges with an APP (MoveMore) to promote walking breaks and reduce sedentary behavior of office workers: field study. J Med Internet Res 2021;23:e19875.
- 39 Agarwal AK, Waddell KJ, Small DS, et al. Effect of Gamification with and without financial incentives to increase physical activity among veterans classified as having obesity or overweight: a randomized clinical trial. JAMA Netw Open 2021;4:e2116256.
- 40 Hajna S, Sharp SJ, Cooper AJM, *et al*. Effectiveness of minimal contact interventions: an RCT. *Am J Prev Med* 2021;60:e111–21.
- 41 Rossen J, Larsson K, Hagströmer M, et al. Effects of a three-armed randomised controlled trial using self-monitoring of daily steps with and without counselling in prediabetes and type 2 diabetes—the sophia step study. Int J Behav Nutr Phys Act 2021;18:121.
- 42 Chow EJ, Doody DR, Di C, et al. Feasibility of a behavioral intervention using mobile health applications to reduce cardiovascular risk factors in cancer survivors: a pilot randomized controlled trial. J Cancer Surviv 2021;15:554–63.
- 43 Oppezzo MA, Tremmel JA, Kapphahn K, et al. Feasibility, preliminary efficacy, and accessibility of a twitter-based social support group vs fitbit only to decrease sedentary behavior in women. Internet Interv 2021;25:100426.
- 44 Francis SL, Simmering JE, Polgreen LA, et al. Gamifying accelerometer use increases physical activity levels of individuals pre-disposed to type II diabetes. Prev Med Rep 2021;23:101426.
- 45 Anand S, Ziolkowski SL, Bootwala A, *et al*. Group-based exercise in CKD stage 3B to 4: a randomized clinical trial. *Kidney Med* 2021;3:951–61.
- 46 Pinto BM, Dunsiger SI, Kindred MM. Physical activity adoption and maintenance among breast cancer survivors: a randomized trial of peer mentoring. *Ann Behav Med* 2021.
- 47 Khunti K, Griffin S, Brennan A, *et al*. Promoting physical activity in a multi-ethnic population at high risk of diabetes: the 48-month propels randomised controlled trial. *BMC Med* 2021;19:130.
- 48 Larsen RT, Korfitsen CB, Keller C, et al. The MIPAM trial motivational interviewing and physical activity monitoring to enhance the daily level of physical activity among older adults – a randomized controlled trial. Eur Rev Aging Phys Act 2021;18:12.
- 49 Liu Y, Lachman ME. A group-based walking study to enhance physical activity among older adults: the role of social engagement. *Res Aging* 2021;43:368-377.
- 50 Chudowolska-Kiełkowska M, Małek Łukasz A. A nurse-led intervention to promote physical activity in sedentary older adults with cardiovascular risk factors: a randomized clinical trial (STEP-IT-UP study). *Eur J Cardiovasc Nurs* 2020;19:638–45.
- 51 Serper M, Barankay I, Chadha S, et al. A randomized, controlled, behavioral intervention to promote walking after abdominal organ transplantation: results from the lift study. *Transpl Int* 2020;33:632–43.
- 52 Guagliano JM, Armitage SM, Brown HE, *et al*. A whole family-based physical activity promotion intervention: findings from the families reporting every step to health (fresh) pilot randomised controlled trial. *Int J Behav Nutr Phys Act* 2020;17:120.
- 53 Damschroder LJ, Buis LR, McCant FA, et al. Effect of adding telephone-based brief coaching to an mHealth APP (stay strong) for promoting physical activity among veterans: randomized controlled trial. J Med Internet Res 2020;22:e19216.
- 54 Gell NM, Grover KW, Savard L, *et al*. Outcomes of a text message, fitbit, and coaching intervention on physical activity maintenance among cancer survivors: a randomized control pilot trial. *J Cancer Surviv* 2020;14:80–8.
- 55 Frensham LJ, Parfitt G, Dollman J. Predicting engagement with online walking promotion among metropolitan and rural cancer survivors. *Cancer Nurs* 2020;43:52–9.
- 56 Cherubini M, Villalobos-Zuñiga G, Boldi M-O. The unexpected downside of paying or sending messages to people to make them walk: comparing tangible rewards and motivational messages to improve physical activity. *Acm T Comput-hum Int* 2020;27:1–44.
- 57 Budworth L, Prestwich A, Sykes-Muskett B, et al. A feasibility study to assess the individual and combined effects of financial incentives and monetary contingency contracts on physical activity. *Psychol Sport Exerc* 2019;44:42–50.
- 58 Ellis TD, Cavanaugh JT, DeAngelis T, et al. Comparative effectiveness of mHealth-Supported exercise compared with exercise alone for people with parkinson disease: randomized controlled pilot study. *Phys Ther* 2019;99:203–16.
- 59 Choi J, Fukuoka Y. Does having a buddy help women with young children increase physical activity? lessons learned from a pilot study. *Women Health* 2019;59:115–31.
- 60 Rowley TW, Lenz EK, Swartz AM, et al. Efficacy of an individually tailored, internet-Mediated physical activity intervention in older adults: a randomized controlled trial. J Appl Gerontol 2019;38:1011–22.
- 61 Ellingson LD, Lansing JE, DeShaw KJ, *et al*. Evaluating motivational interviewing and habit formation to enhance the effect of activity Trackers on healthy adults' activity levels: randomized intervention. *JMIR Mhealth Uhealth* 2019;7:e10988.

- 62 Chiang T-L. Chen C. Hsu C-H. et al. Is the goal of 12.000 steps per day sufficient for improving body composition and metabolic syndrome? the necessity of combining exercise intensity: a randomized controlled trial. BMC Public Health 2019;19:1215.
- Fukuoka Y, Haskell W, Lin F, et al. Short- and long-term effects of a mobile phone 63 APP in conjunction with brief in-person counseling on physical activity among physically inactive women: the mPED randomized clinical trial. JAMA Netw Open 2019·2·e194281
- Kitagawa T, Higuchi Y, Todo E. Tailored feedback reduced prolonged sitting time and 64 improved the health of housewives: a single-blind randomized controlled pilot study. Women Health 2019;60:1-12.
- Johnson KE, Alencar MK, Coakley KE, et al. Telemedicine-based health coaching is 65 effective for inducing weight loss and improving metabolic markers. Telemed J E Health 2019;25:85-92.
- Alencar MK, Johnson K, Mullur R, et al. The efficacy of a telemedicine-based weight 66 loss program with video conference health coaching support. J Telemed Telecare 2019.25.151-7
- 67 Robinson SA, Bisson AN, Hughes ML, et al. Time for change: using implementation intentions to promote physical activity in a randomised pilot trial. Psychol Health 2019:34:232-54.
- 68 Vetrovsky T, Cupka J, Dudek M, et al. A pedometer-based walking intervention with and without email counseling in general practice: a pilot randomized controlled trial. BMC Public Health 2018;18:635.
- Matz-Costa C, Lubben J, Lachman ME, et al. A pilot randomized trial of an 69 intervention to enhance the health-promoting effects of older adults' activity portfolios: the engaged4Life program. J Gerontol Soc Work 2018;61:792-816.
- 70 Patel MS, Volpp KG, Rosin R, et al. A randomized, controlled trial of Lottery-based financial incentives to increase physical activity among overweight and obese adults. Am J Health Promot 2018;32:1568-75.
- 71 Gremaud AL, Carr LJ, Simmering JE, et al. Gamifying accelerometer use increases physical activity levels of sedentary office workers. J Am Heart Assoc 2018;7. doi:10.1161/JAHA.117.007735. [Epub ahead of print: 02 07 2018].
- 72 Chokshi NP, Adusumalli S, Small DS, et al. Loss-framed financial incentives and personalized goal-Setting to increase physical activity among ischemic heart disease patients using wearable devices: the active reward randomized trial. J Am Heart Assoc 2018;7. doi:10.1161/JAHA.118.009173. [Epub ahead of print: 13 06 2018].
- 73 NE A, Yaacob LH, Azidah A. Pedometer-based walking intervention with and without group support among sedentary adults in primary care patients in north-east Malaysia: a randomized controlled trial. Bangladesh J Medical Sci 2018;17:52-7.
- Katz P, Margaretten M, Gregorich S, et al. Physical activity to reduce fatigue in 74 rheumatoid arthritis: a randomized controlled trial. Arthritis Care Res 2018;70:1-10.
- Barclay R, Webber S, Ripat J, et al. Safety and feasibility of an interactive workshop 75 and facilitated outdoor walking group compared to a workshop alone in increasing outdoor walking activity among older adults: a pilot randomized controlled trial. Pilot Feasibility Stud 2018;4:179.
- 76 Polgreen LA, Anthony C, Carr L, et al. The effect of automated text messaging and goal setting on pedometer adherence and physical activity in patients with diabetes: a randomized controlled trial. PLoS One 2018;13:e0195797.
- 77 Memon AR, Masood T, Awan WA, et al. The effectiveness of an incentivized physical activity programme (active student) among female medical students in Pakistan: a randomized controlled trial. J Pak Med Assoc 2018;68:1438-45.
- DiFrancisco-Donoghue J, Jung M-K, Stangle A, et al. Utilizing wearable technology 78 to increase physical activity in future physicians: a randomized trial. Prev Med Rep 2018;12:122-7.
- Arovah NI, Kushartanti BMW, Washington TL, et al. Walking with diabetes 79 (WW-DIAB) programme a walking programme for Indonesian type 2 diabetes mellitus patients: a pilot randomised controlled trial. SAGE Open Med 2018;6:205031211881439.
- Van Hoye K, Wijtzes AI, Lefevre J, et al. Year-round effects of a four-week randomized 80 controlled trial using different types of feedback on employees' physical activity. BMC Public Health 2018;18:492.
- 81 Prestwich A, Conner M, Morris B, et al. Do web-based competitions promote physical activity? randomized controlled trial. Psychol Sport Exerc 2017;29:1-9.
- 82 Patel MS, Benjamin EJ, Volpp KG, et al. Effect of a game-based intervention designed to enhance social incentives to increase physical activity among families: the be fit randomized clinical trial. JAMA Intern Med 2017;177:1586.
- 83 Harris T, Kerry SM, Limb ES, et al. Effect of a primary care walking intervention with and without nurse support on physical activity levels in 45- to 75-year-olds: the Pedometer and consultation evaluation (PACE-UP) cluster randomised clinical trial. PLoS Med 2017:14:e1002210.
- Monroe CM, Bassett DR, Fitzhugh EC, et al. Effect of adding online social support 84 tools to an adult walking program. Health Promot Pract 2017;18:84-92.
- 85 Shin DW, Yun JM, Shin J-H, et al. Enhancing physical activity and reducing obesity through smartcare and financial incentives: a pilot randomized trial. Obesity 2017:25:302-10.
- Raedeke TD, Dlugonski D. High versus low theoretical fidelity pedometer intervention 86 using social-cognitive theory on steps and self-efficacy. Res Q Exerc Sport

- Wan ES, Kantorowski A, Homsy D, et al. Promoting physical activity in COPD: insights from a randomized trial of a web-based intervention and pedometer use. Respir Med 2017;130:102-10.
- 88 Richardson CR, Goodrich DE, Larkin AR, et al. A comparative effectiveness trial of three walking self-monitoring strategies. Transl J Am Coll Sports Med 2016.1.133-42
- 89 Pears S, Bijker M, Morton K, et al. A randomised controlled trial of three very brief interventions for physical activity in primary care. BMC Public Health 2016;16:1033.
- 90 Creel DB, Schuh LM, Reed CA, et al. A randomized trial comparing two interventions to increase physical activity among patients undergoing bariatric surgery. Obesity 2016.24.1660-8
- 91 Patel MS, Volpp KG, Rosin R, et al. A randomized trial of social comparison feedback and financial incentives to increase physical activity. Am J Health Promot 2016:30:416-24
- 92 Harries T, Eslambolchilar P, Rettie R, et al. Effectiveness of a smartphone APP in increasing physical activity amongst male adults: a randomised controlled trial. BMC Public Health 2016;16:925
- 93 Finkelstein EA, Haaland BA, Bilger M, et al. Effectiveness of activity trackers with and without incentives to increase physical activity (TRIPPA): a randomised controlled trial. Lancet Diabetes Endocrinol 2016;4:983-95.
- 94 Patel MS, Asch DA, Rosin R, et al. Individual versus team-based financial incentives to increase physical activity: a randomized, controlled trial. J Gen Intern Med 2016;31:746-54.
- Choi J, Lee JH, Vittinghoff E, et al. mHealth physical activity intervention: a 95 randomized pilot study in physically inactive pregnant women. Matern Child Health J 2016.20.1091-101
- 96 H-Jennings F, Clément M-V, Brown M, et al. Promote students' healthy behavior through sensor and game: a randomized controlled trial. Med Sci Educ 2016:26:349-55
- 97 Moy ML, Collins RJ, Martinez CH, et al. An internet-mediated pedometer-based program improves health-related quality-of-life domains and daily step counts in COPD: a randomized controlled trial. Chest 2015;148:128-37.
- 98 Martin SS, Feldman DI, Blumenthal RS, et al. mActive: a randomized clinical trial of an automated mHealth intervention for physical activity promotion. J Am Heart Assoc 2015;4. doi:10.1161/JAHA.115.002239. [Epub ahead of print: 09 Nov 2015].
- 99 Cadmus-Bertram LA, Marcus BH, Patterson RE, et al. Randomized trial of a fitbitbased physical activity intervention for women. Am J Prev Med 2015;49:414-8.
- 100 Wang JB, Cadmus-Bertram LA, Natarajan L, et al. Wearable sensor/device (Fitbit one) and SMS text-messaging prompts to increase physical activity in overweight and obese adults: a randomized controlled trial. Telemed J E Health 2015;21:782-92.
- 101 Kullgren JT, Harkins KA, Bellamy SL, et al. A mixed-methods randomized controlled trial of financial incentives and peer networks to promote walking among older adults. Health Educ Behav 2014;41:43S-50.
- 102 Dorough AE, Winett RA, Anderson ES, et al. Dash to wellness: emphasizing self-regulation through e-health in adults with prehypertension. Health Psychol 2014:33:249-54
- 103 Croteau KA, Suresh V, Farnham E. Efficacy of using physical activity mentors to increase the daily steps of older adults in the primary care setting: a pilot study. J Aging Phys Act 2014;22:16-24.
- 104 Andrade LF, Barry D, Litt MD, et al. Maintaining high activity levels in sedentary adults with a reinforcement-thinning schedule. J Appl Behav Anal 2014;47:523-36.
- 105 Suboc TB, Strath SJ, Dharmashankar K, et al. Relative importance of step count, intensity, and duration on physical activity's impact on vascular structure and function in previously sedentary older adults. J Am Heart Assoc 2014;3:e000702.
- 106 Bickmore TW, Silliman RA, Nelson K, et al. A randomized controlled trial of an automated exercise coach for older adults. J Am Geriatr Soc 2013;61:1676-83.
- 107 Petry NM, Andrade LF, Barry D, et al. A randomized study of reinforcing ambulatory exercise in older adults. Psychol Aging 2013;28:1164-73.
- 108 Plotnikoff RC, Karunamuni N, Courneya KS, et al. The alberta diabetes and physical activity trial (ADAPT): A randomized trial evaluating theory-based interventions to increase physical activity in adults with type 2 diabetes. ann. behav. med. 2013;45:45-56.
- 109 Morgan PJ, Callister R, Collins CE, et al. The SHED-IT community trial: a randomized controlled trial of internet- and paper-based weight loss programs tailored for overweight and obese men. Ann Behav Med 2013;45:139-52.
- 110 Watson A, Bickmore T, Cange A, et al. An internet-based virtual coach to promote physical activity adherence in overweight adults: randomized controlled trial. J Med Internet Res 2012:14:e1.
- 111 Fitzsimons CF, Baker G, Gray SR, et al. Does physical activity counselling enhance the effects of a pedometer-based intervention over the long-term: 12-month findings from the walking for wellbeing in the West study. BMC Public Health 2012;12:206.
- 112 Hornbuckle LM, Liu P-Y, Ilich JZ, et al. Effects of resistance training and walking on cardiovascular disease risk in African-American women. Med Sci Sports Exerc 2012;44:525-33.
- 113 De Cocker K, Spittaels H, Cardon G, et al. Web-based, computer-tailored, pedometerbased physical activity advice: development, dissemination through general practice, acceptability, and preliminary efficacy in a randomized controlled trial. J Med Internet Res 2012;14:e53.

11

- 114 Nakata Y, Okada M, Hashimoto K, et al. Comparison of education-only versus groupbased intervention in promoting weight loss: a randomised controlled trial. Obes Facts 2011;4:222–8.
- 115 Richardson CR, Buis LR, Janney AW, *et al*. An online community improves adherence in an internet-mediated walking program. Part 1: results of a randomized controlled trial. *J Med Internet Res* 2010;12:e71.
- 116 Hemmingsson E, Hellénius M-L, Ekelund U, et al. Impact of social support intensity on walking in the severely obese: a randomized clinical trial. *Obesity* 2008;16:1308–13.
- 117 Winett RA, Anderson ES, Wojcik JR, *et al*. Guide to health: nutrition and physical activity outcomes of a group-randomized trial of an internet-based intervention in churches. *Ann Behav Med* 2007;33:251–61.
- 118 Vallance JKH, Courneya KS, Plotnikoff RC, et al. Randomized controlled trial of the effects of print materials and step pedometers on physical activity and quality of life in breast cancer survivors. J Clin Oncol 2007;25:2352–9.
- 119 Moy ML, Martinez CH, Kadri R, *et al.* Long-term effects of an internet-mediated pedometer-based walking program for chronic obstructive pulmonary disease: randomized controlled trial. *J Med Internet Res* 2016;18:e215–14.
- 120 Schulz KF, Grimes DA. Sample size slippages in randomised trials: exclusions and the lost and wayward. *Lancet* 2002;359:781–5.
- 121 Schmidt FL. Statistical and measurement pitfalls in the use of meta-regression in meta-analysis. *CDI* 2017;22:469–76.
- 122 Kirk MA, Amiri M, Pirbaglou M, et al. Wearable technology and physical activity behavior change in adults with chronic cardiometabolic disease: a systematic review and meta-analysis. Am J Health Promot 2019;33:778–91.
- 123 Brickwood K-J, Watson G, O'Brien J, et al. Consumer-based wearable activity trackers increase physical activity participation: systematic review and meta-analysis. JMIR Mhealth Uhealth 2019;7:e11819.
- 124 Harris T, Limb ES, Hosking F, et al. Effect of pedometer-based walking interventions on long-term health outcomes: prospective 4-year follow-up of two randomised controlled trials using routine primary care data. PLoS Med 2019;16:e1002836.

- 125 Romeo A, Edney S, Plotnikoff R, *et al.* Can smartphone Apps increase physical activity? systematic review and meta-analysis. *J Med Internet Res* 2019;21:e12053.
- 126 Gal R, May AM, van Overmeeren EJ, *et al.* The effect of physical activity interventions comprising Wearables and smartphone applications on physical activity: a systematic review and meta-analysis. *Sports Med Open* 2018;4:42.
- Mitchell MS, Orstad SL, Biswas A, *et al.* Financial incentives for physical activity in adults: systematic review and meta-analysis. *Br J Sports Med* 2020;54:1259–68.
- 128 Kongstad MB, Valentiner LS, Ried-Larsen M, *et al*. Effectiveness of remote feedback on physical activity in persons with type 2 diabetes: a systematic review and meta-analysis of randomized controlled trials. *J Telemed Telecare* 2019;25:26–34.
- 129 Geraedts H, Zijlstra A, Bulstra SK, et al. Effects of remote feedback in home-based physical activity interventions for older adults: a systematic review. Patient Educ Couns 2013;91:14–24.
- 130 Vetrovsky T, Frybova T, Gant I, *et al.* The detrimental effect of COVID-19 nationwide quarantine on accelerometer-assessed physical activity of heart failure patients. *ESC Heart Fail* 2020;7:2093–7.
- 131 Head KJ, Noar SM, Iannarino NT, et al. Efficacy of text messaging-based interventions for health promotion: a meta-analysis. Soc Sci Med 2013;97:41–8.
- 132 Richards J, Hillsdon M, Thorogood M. Face-to-face interventions for promoting physical activity. *Cochrane Db Syst Rev* 2013;9:CD010392.
- 133 Gong Y, Trentadue TP, Shrestha S, et al. Financial incentives for objectively-measured physical activity or weight loss in adults with chronic health conditions: a metaanalysis. PLoS One 2018;13:e0203939.
- 134 Feter N, Dos Santos TS, Caputo EL, et al. What is the role of smartphones on physical activity promotion? a systematic review and meta-analysis. Int J Public Health 2019;64:679–90.
- 135 Michie S, Richardson M, Johnston M, et al. The behavior change technique taxonomy (V1) of 93 hierarchically clustered techniques: building an international consensus for the reporting of behavior change interventions. *Ann Behav Med* 2013;46:81–95.

PROSPERO International prospective register of systematic reviews



UNIVERSITY of York Centre for Reviews and Dissemination

Systematic review

1. * Review title.

Give the title of the review in English

Do physical activity interventions combining self-monitoring with other strategies provide an additional benefit

compared to self-monitoring alone?

2. Original language title.

For reviews in languages other than English, give the title in the original language. This will be displayed with the English language title.

3. * Anticipated or actual start date.

Give the date the systematic review started or is expected to start.

26/06/2020

4. * Anticipated completion date.

Give the date by which the review is expected to be completed.

28/02/2021

5. * Stage of review at time of this submission.

Tick the boxes to show which review tasks have been started and which have been completed. Update this field each time any amendments are made to a published record.

Reviews that have started data extraction (at the time of initial submission) are not eligible for inclusion in PROSPERO. If there is later evidence that incorrect status and/or completion date has been supplied, the published PROSPERO record will be marked as retracted.

This field uses answers to initial screening questions. It cannot be edited until after registration.

The review has not yet started: No

Page: 1 / 11

| PROSPERO International prospective register of systematic reviews | National Institute for Health Research | | |
|--|---|-----------|--|
| Review stage | Started | Completed | |
| Preliminary searches | Yes | No | |
| Piloting of the study selection process | No | No | |
| Formal screening of search results against eligibility criteria | No | No | |
| Data extraction | No | No | |
| Risk of bias (quality) assessment | No | No | |
| Data analysis | No | No | |

Provide any other relevant information about the stage of the review here.

6. * Named contact.

The named contact is the guarantor for the accuracy of the information in the register record. This may be any member of the review team.

Tomas Vetrovsky

Email salutation (e.g. "Dr Smith" or "Joanne") for correspondence:

Dr Vetrovsky

7. * Named contact email.

Give the electronic email address of the named contact.

tomas.vetrovsky@gmail.com

8. Named contact address

Give the full institutional/organisational postal address for the named contact.

Na Veselou 698, 26601 Beroun, Czech Republic

9. Named contact phone number.

Give the telephone number for the named contact, including international dialling code.

+420724600710

10. * Organisational affiliation of the review.

Full title of the organisational affiliations for this review and website address if available. This field may be completed as 'None' if the review is not affiliated to any organisation.

Charles University, Faculty of Physical Education and Sport, Prague, Czech Republic

Organisation web address:

11. * Review team members and their organisational affiliations.

Page: 2 / 11

International prospective register of systematic reviews



Give the personal details and the organisational affiliations of each member of the review team. Affiliation refers to groups or organisations to which review team members belong. **NOTE: email and country now MUST be entered for each person, unless you are amending a published record.**

Dr Tomas Vetrovsky. Charles University, Faculty of Physical Education and Sport, Prague, Czech Republic Dr Agnieszka Borowiec. Department of Epidemiology, Cardiovascular Disease Prevention and Health Promotion, National Institute of Cardiology, Warsaw, Poland

Mr Roman Jurik. Faculty of Physical Education and Sport, Charles University, Prague, Czech Republic Dr Charlotte Wahlich. Population Health Research Institute, St George's University of London, United Kingdom

Assistant/Associate Professor Witold Smigielski. Department of Demography and Social Gerontology, University of Lodz, Poland

Assistant/Associate Professor Michal Steffl. Faculty of Physical Education and Sport, Charles University, Prague, Czech Republic

Dr James Tufano. Faculty of Physical Education and Sport, Charles University, Prague, Czech Republic Professor Wojciech Drygas. Department of Epidemiology, Cardiovascular Disease Prevention and Health Promotion, National Institute of Cardiology, Warsaw, Poland

Assistant/Associate Professor Petr Stastny. Faculty of Physical Education and Sport, Charles University, Prague, Czech Republic

Professor Tess Harris. Population Health Research Institute, St George's University of London, United Kingdom

Assistant/Associate Professor Lukasz Malek. Department of Epidemiology, Cardiovascular Disease Prevention and Health Promotion, National Institute of Cardiology, Warsaw, Poland

12. * Funding sources/sponsors.

Details of the individuals, organizations, groups, companies or other legal entities who have funded or sponsored the review.

None

Grant number(s)

State the funder, grant or award number and the date of award

13. * Conflicts of interest.

List actual or perceived conflicts of interest (financial or academic).

None

14. Collaborators.

Give the name and affiliation of any individuals or organisations who are working on the review but who are not listed as review team members. **NOTE: email and country must be completed for each person**, **unless you are amending a published record**.

15. * Review question.

State the review question(s) clearly and precisely. It may be appropriate to break very broad questions down into a series of related more specific questions. Questions may be framed or refined using PI(E)COS or similar where relevant.

Do physical activity interventions combining self-monitoring with other strategies provide an additional benefit

compared to self-monitoring alone?

16. * Searches.

State the sources that will be searched (e.g. Medline). Give the search dates, and any restrictions (e.g. language or publication date). Do NOT enter the full search strategy (it may be provided as a link or

Page: 3 / 11

International prospective register of systematic reviews

NHS National Institute for Health Research

attachment below.)

We will search the following electronic bibliographic databases: PubMed, SPORTDiscus (via EBSCO), and Scopus, EMBASE. The search strategy will combine terms to identify physical activity interventions using self-monitoring ("pedometer", "activity monitor", "Fitbit", etc.) AND terms signalling the presence of the active control group using the self-monitoring alone ("active control", "three arms", "alone", "with and without", etc.). The search will be limited to the English language. Studies published from the inception of the databases until June 2020 will be sought. Additional studies will be identified employing the snowball search technique, i.e. going through the reference lists of eligible papers and previously published systematic reviews as well as through the studies citing the eligible papers.

17. URL to search strategy.

Upload a file with your search strategy, or an example of a search strategy for a specific database, (including the keywords) in pdf or word format. In doing so you are consenting to the file being made publicly accessible. Or provide a URL or link to the strategy. Do NOT provide links to your search **results**.

Alternatively, upload your search strategy to CRD in pdf format. Please note that by doing so you are consenting to the file being made publicly accessible.

Do not make this file publicly available until the review is complete

18. * Condition or domain being studied.

Give a short description of the disease, condition or healthcare domain being studied in your systematic review.

Physical activity interventions using self-monitoring.

19. * Participants/population.

Specify the participants or populations being studied in the review. The preferred format includes details of both inclusion and exclusion criteria.

All studies recruiting adults aged 18 or over will be included; i.e., studies in healthy adults, those at risk of

Exclasion rasriterilas sthilds end argandusies out it hans be diffic algae as 4 8 vill be included.

20. * Intervention(s), exposure(s).

Give full and clear descriptions or definitions of the interventions or the exposures to be reviewed. The preferred format includes details of both inclusion and exclusion criteria.

Physical activity interventions that combine objectively-assessed self-monitoring (using pedometers and

activity monitors) and at least one other intervention strategy (e.g. counselling, prompting, social support).

21. * Comparator(s)/control.

Where relevant, give details of the alternatives against which the intervention/exposure will be compared (e.g. another intervention or a non-exposed control group). The preferred format includes details of both inclusion and exclusion criteria.

Only studies with an active control group using self-monitoring alone will be included. As self-monitoring is

inherently related to goal setting, studies with an active control group using self-monitoring and goal-setting

Page: 4 / 11

International prospective register of systematic reviews



will also be included. Similarly, studies, where the active control group receives brief one-time advice related

to self-monitoring of physical activity, will be included as well. However, studies comparing two different

intensities of support (both including self-monitoring), but lacking the active control group will be excluded.

22. * Types of study to be included.

Give details of the study designs (e.g. RCT) that are eligible for inclusion in the review. The preferred format includes both inclusion and exclusion criteria. If there are no restrictions on the types of study, this should be stated.

Only randomised controlled trials will be included.

23. Context.

Give summary details of the setting or other relevant characteristics, which help define the inclusion or exclusion criteria.

24. * Main outcome(s).

Give the pre-specified main (most important) outcomes of the review, including details of how the outcome is defined and measured and when these measurement are made, if these are part of the review inclusion criteria.

Physical behaviour objectively assessed using pedometers or accelerometers (i.e., time spent in moderate-to-

vigorous physical activity, step count, sedentary time, etc.).

* Measures of effect

Please specify the effect measure(s) for you main outcome(s) e.g. relative risks, odds ratios, risk difference, and/or 'number needed to treat.

Effect sizes (Hedge's g)

25. * Additional outcome(s).

List the pre-specified additional outcomes of the review, with a similar level of detail to that required for main outcomes. Where there are no additional outcomes please state 'None' or 'Not applicable' as appropriate to the review

Patient-reported outcomes (i.e. health-related quality of life, measures of mental health, self-efficacy,

enjoyment). Adherence to study protocol.

* Measures of effect

Please specify the effect measure(s) for you additional outcome(s) e.g. relative risks, odds ratios, risk difference, and/or 'number needed to treat.

Effect sizes (Hedge's g)

26. * Data extraction (selection and coding).

Describe how studies will be selected for inclusion. State what data will be extracted or obtained. State how this will be done and recorded.

Two review authors will independently assess the risk of bias in included studies using the Cochrane Risk of

bias tool. Titles and abstracts of studies retrieved using the search strategy and those from hand-searching

the reference lists will be screened by two review authors to identify studies that potentially meet the

Page: 5 / 11

International prospective register of systematic reviews



eligibility criteria. The full text of these potentially eligible studies will be retrieved and assessed for eligibility by the same two review authors. Any disagreement will be resolved through discussion with a third reviewer. An excel spreadsheet will be used to extract data; extracted information will include among others: study population (number of participants, age, sex), details of the intervention (length, intervention components, behaviour change techniques), details of the comparison group, and outcomes and times of measurement.

27. * Risk of bias (quality) assessment.

State which characteristics of the studies will be assessed and/or any formal risk of bias/quality assessment tools that will be used.

Two review authors will independently assess the risk of bias in included studies using the Cochrane Risk of bias tool

28. * Strategy for data synthesis.

Describe the methods you plan to use to synthesise data. This **must not be generic text** but should be **specific to your review** and describe how the proposed approach will be applied to your data. If metaanalysis is planned, describe the models to be used, methods to explore statistical heterogeneity, and software package to be used.

Followingndataceteterotecis, the othick get biaso assessioness, ets seed and you be alwised (as followesspent in moderate-

to-vigorous physical activity, step count, sedentary time, etc.) at follow-up compared to baseline.

- Secondary outcomes may include patient-reported outcomes (i.e. health-related quality of life, measures of

mental health, self-efficacy, enjoyment) and adherence to study protocol.

- As the outcomes are measured on different scales (e.g., step count vs minutes spent in moderate-to-

vigorous physical activity), continuous data will be analysed using standardised mean difference and

reported with a 95% confidence interval. If dichotomous data are reported, odds ratios will be used and reported with a 95% confidence interval.

- As we expect to find between-study heterogeneity, a random-effects model will be most appropriate for the meta-analysis.

- If trials with multiple relevant arms are identified, we will perform the necessary adjustments to the data

before performing the meta-analysis, for example, splitting the comparator group to avoid double-counting.

- We will present data on forest plots where appropriate.

- Statistical heterogeneity will be assessed and reported using the I² statistic.
- We will formally test for subgroup differences when examining potential effect modifiers.
- If sufficient studies can be meta-analysed, a funnel plot to detect publication bias will be used.
- Meta-regression will be used to assess trends by different lengths of follow-up, if appropriate.
- All analyses will be performed using package metafor in R.

29. * Analysis of subgroups or subsets.

State any planned investigation of 'subgroups'. Be clear and specific about which type of study or

Page: 6 / 11

International prospective register of systematic reviews



participant will be included in each group or covariate investigated. State the planned analytic approach. The subgroup analyses according to intervention component (e.g. phone support), population (e.g. older adults), and length of intervention will be conducted.

30. * Type and method of review.

Select the type of review, review method and health area from the lists below.

Type of review Cost effectiveness No Diagnostic No Epidemiologic No Individual patient data (IPD) meta-analysis No Intervention Yes Meta-analysis Yes Methodology No Narrative synthesis No Network meta-analysis No Pre-clinical No Prevention Yes Prognostic No Prospective meta-analysis (PMA) No Review of reviews No Service delivery No Synthesis of qualitative studies No Systematic review Yes Other No

Page: 7 / 11

PROSPERO International prospective register of systematic reviews



Health area of the review

Alcohol/substance misuse/abuse No Blood and immune system No Cancer No Cardiovascular No Care of the elderly No Child health No Complementary therapies No COVID-19 No Crime and justice No Dental No Digestive system No Ear, nose and throat No Education No Endocrine and metabolic disorders No Eye disorders No General interest Yes Genetics No Health inequalities/health equity No Infections and infestations No International development No

Page: 8 / 11

International prospective register of systematic reviews



Mental health and behavioural conditions No Musculoskeletal No

Neurological No

Nursing No

Obstetrics and gynaecology No

Oral health No

Palliative care No

Perioperative care No

Physiotherapy No

Pregnancy and childbirth No

Public health (including social determinants of health) Yes

Rehabilitation Yes

Respiratory disorders No

Service delivery No

Skin disorders No

Social care No

Surgery No

Tropical Medicine No

Urological No

Wounds, injuries and accidents No

Violence and abuse No

Page: 9 / 11

International prospective register of systematic reviews



31. Language.

Select each language individually to add it to the list below, use the bin icon to remove any added in error. English

There is not an English language summary

32. * Country.

Select the country in which the review is being carried out. For multi-national collaborations select all the countries involved.

Czech Republic England Poland

33. Other registration details.

Name any other organisation where the systematic review title or protocol is registered (e.g. Campbell, or The Joanna Briggs Institute) together with any unique identification number assigned by them. If extracted data will be stored and made available through a repository such as the Systematic Review Data Repository (SRDR), details and a link should be included here. If none, leave blank.

34. Reference and/or URL for published protocol.

If the protocol for this review is published provide details (authors, title and journal details, preferably in Vancouver format)

Add web link to the published protocol.

Or, upload your published protocol here in pdf format. Note that the upload will be publicly accessible.

No I do not make this file publicly available until the review is complete

Please note that the information required in the PROSPERO registration form must be completed in full even if access to a protocol is given.

35. Dissemination plans.

Do you intend to publish the review on completion?

Yes

Give brief details of plans for communicating review findings.?

36. Keywords.

Give words or phrases that best describe the review. Separate keywords with a semicolon or new line. Keywords help PROSPERO users find your review (keywords do not appear in the public record but are included in searches). Be as specific and precise as possible. Avoid acronyms and abbreviations unless these are in wide use.

physical activity; pedometer; accelerometer; self-monitoring; activity tracker; activity monitor; Fitbit;

counselling; support; smartphone; smartwatch; intervention; MVPA; step; sedentary; walking

37. Details of any existing review of the same topic by the same authors.

If you are registering an update of an existing review give details of the earlier versions and include a full bibliographic reference, if available.

Page: 10 / 11

PROSPERO International prospective register of systematic reviews



38. * Current review status.

Update review status when the review is completed and when it is published.New registrations must be ongoing. Please provide anticipated publication date

Please provide anticipated publication da

Review_Ongoing

39. Any additional information.

Provide any other information relevant to the registration of this review.

40. Details of final report/publication(s) or preprints if available.

Leave empty until publication details are available OR you have a link to a preprint. List authors, title and journal details preferably in Vancouver format.

Give the link to the published review or preprint.

Page: 11 / 11

Supplemental file 2: Search strategy

SCOPUS:

TITLE-ABS-KEY ((pedometer* OR "activity monitor*" OR fitbit OR "activity track*") OR (("physical activity" OR "physical behavior" OR sedentary OR sitting OR walk* OR steps) AND (monitor* OR track* OR smartwatch* OR wearable* OR smartphone*)) AND randomized AND (alone OR plus OR added OR "active control" OR "three arm*" OR "three group*" OR "or without" OR "and without")) AND NOT TITLE (protocol OR review OR meta-analysis)

Limit to: Article, Journal, English

PUBMED:

((pedometer* [Title/Abstract] OR "activity monitor*" [Title/Abstract] OR fitbit [Title/Abstract] OR "activity track*" [Title/Abstract]) OR (("physical activity" [Title/Abstract] OR "physical behavior" [Title/Abstract] OR sedentary [Title/Abstract] OR sitting [Title/Abstract] OR walk* [Title/Abstract] OR steps [Title/Abstract]) AND (monitor* [Title/Abstract] OR track* [Title/Abstract] OR smartwatch* [Title/Abstract] OR wearable* [Title/Abstract] OR smartphone* [Title/Abstract]) AND randomized [Title/Abstract] AND (alone [Title/Abstract] OR plus [Title/Abstract] OR added [Title/Abstract] OR "active control" [Title/Abstract] OR "three arm*" [Title/Abstract] OR "three group*" [Title/Abstract])) NOT (protocol [Title] OR review [Title] OR meta-analysis [Title]) Limit to: Journal Article, Humans, English

DISCUS:

(AB (pedometer* OR "activity monitor*" OR fitbit OR "activity track*") OR AB ("physical activity" OR "physical behavior" OR sedentary OR sitting OR walk* OR steps) AND AB (monitor* OR track* OR smartwatch* OR wearable* OR smartphone*))) AND (AB randomized OR TI randomized) AND AB (alone OR plus OR added OR "active control" OR "three arm*" OR "three group*" OR "or without" OR "and without") NOT TI (protocol OR review OR meta-analysis)

Expanders: Apply related words, Apply equivalent subjects Limiters: English, Academic Journal, Article

ProQUEST:

((ab((pedometer* OR "activity monitor*" OR fitbit OR "activity track*")) OR (ab(("physical activity" OR "physical behavior" OR sedentary OR sitting OR walk* OR steps)) AND ab((monitor* OR track* OR smartwatch* OR wearable* OR smartphone*)))) AND (ab((alone OR plus OR added OR "active control" OR "three arm*" OR "three group*" OR "or without" OR "and without")) AND ab(randomized))) NOT ti(protocol OR review OR meta-analysis) Limit to: Scholarly journals, Article, English

WoS:

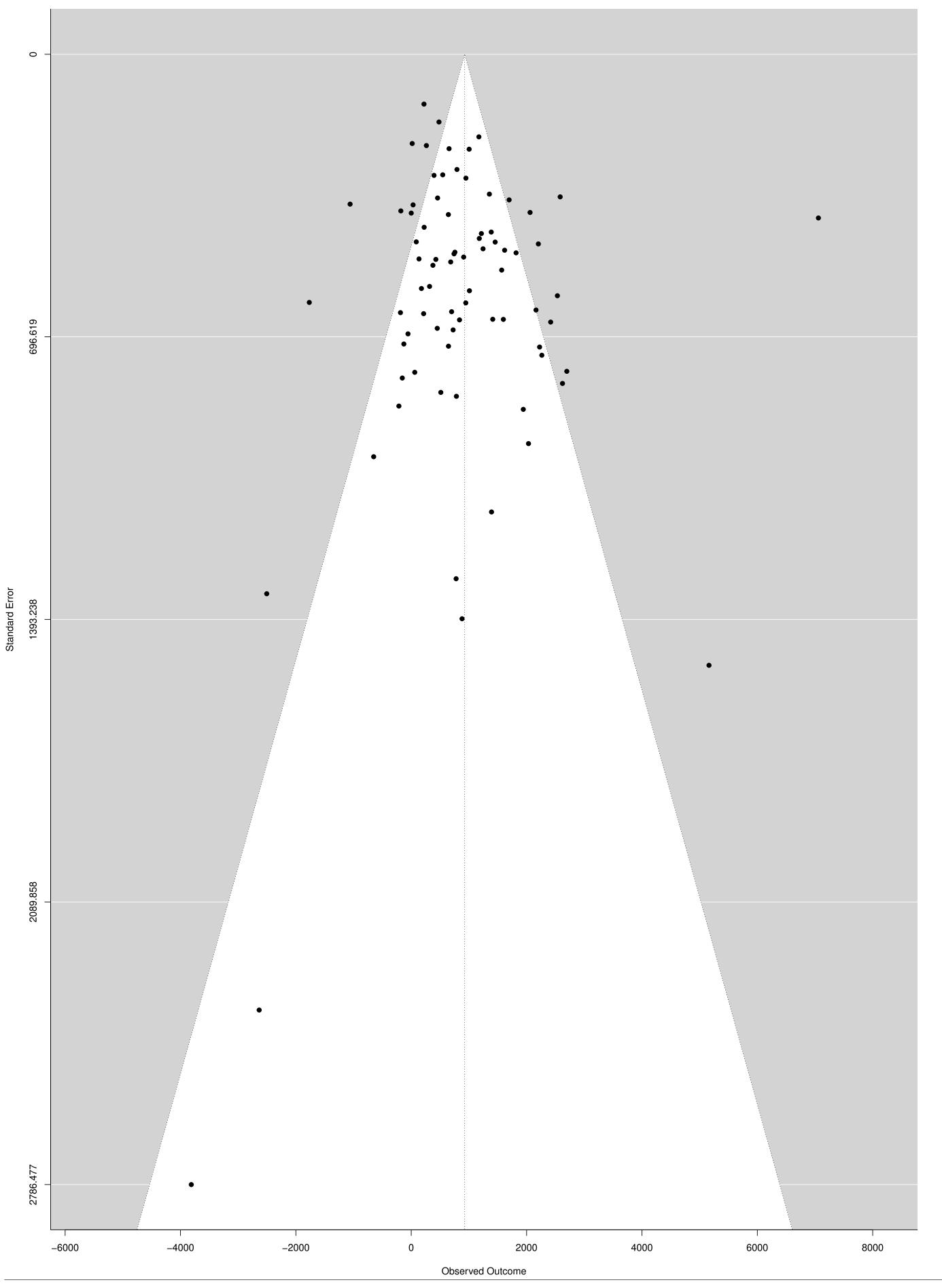
((AB=("physical activity" OR "physical behavior" OR sedentary OR sitting OR walk* OR steps)

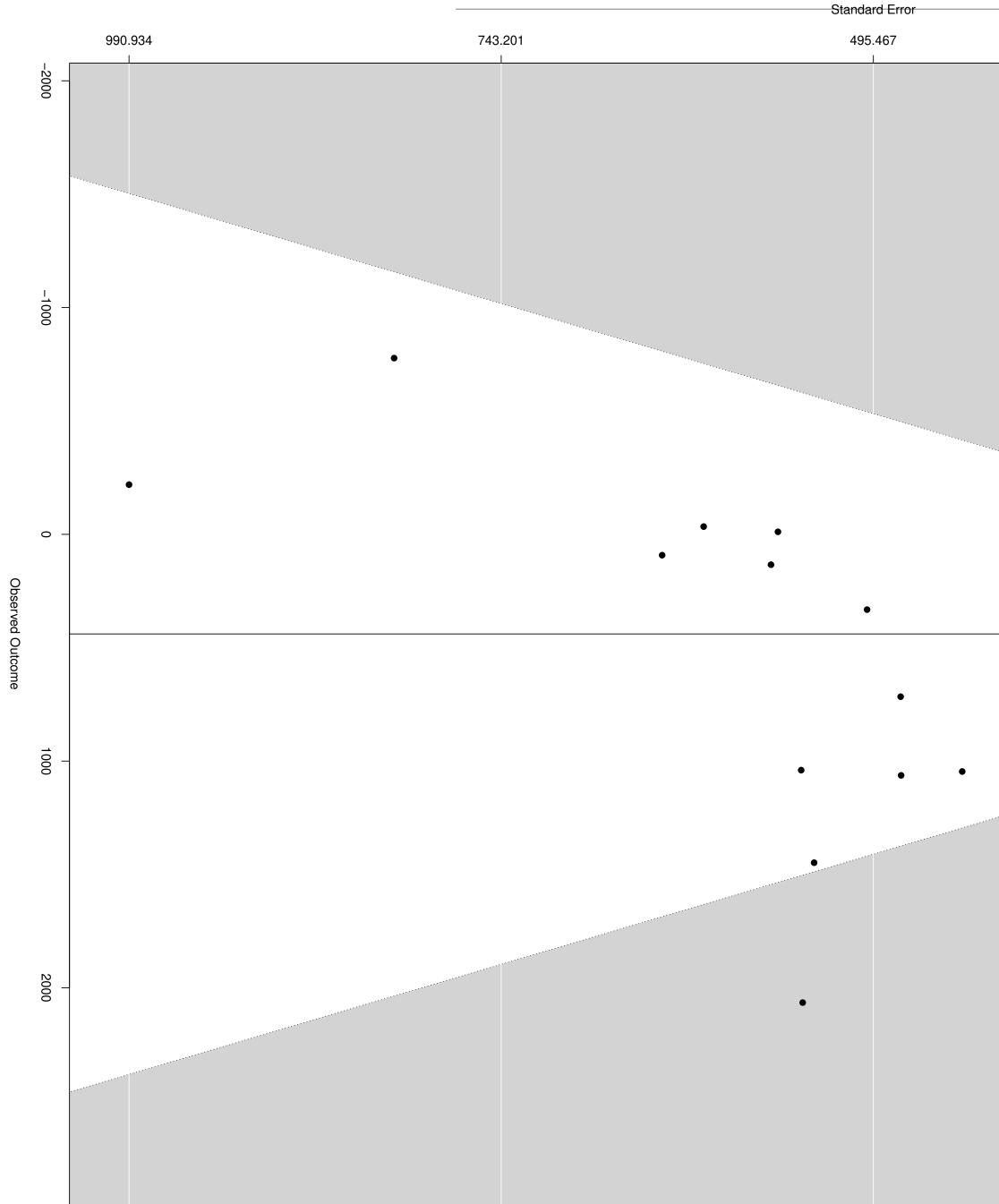
AND AB=(monitor* OR track* OR smartwatch* OR wearable* OR smartphone*)) OR (AB=(pedometer* OR "activity monitor*" OR fitbit OR "activity track*"))) AND ((AB=randomized OR TI=randomized) AND AB=(alone OR plus OR added OR "active control" OR "three arm*" OR "three group*" OR "or without" OR "and without") NOT TI=(protocol OR review OR meta-analysis)) Limit to: English, Article

Funnel plots

- 1) Funnel plot of studies reporting outcomes at post-intervention
- 2) Funnel plot of studies reporting outcomes at follow-up

placed on this supplemental material which has been supplied by the author(s)





placed on this supplemental material which has been supplied by the author(s)

BMJ Publishing Group Limited (BMJ) disclaims all liability and responsibility arising from any reliance

