Supplement

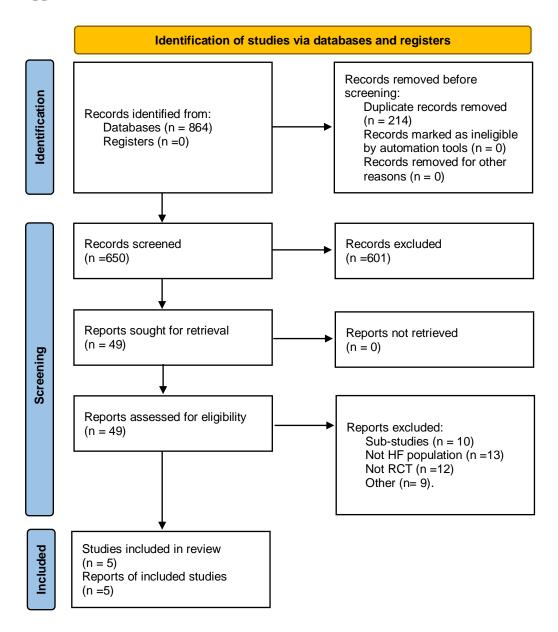


Figure S1. PRISMA flowchart for the studies included and reasons for studies excluded from the systematic review. HF: heart failure, RCT: randomized control trial.

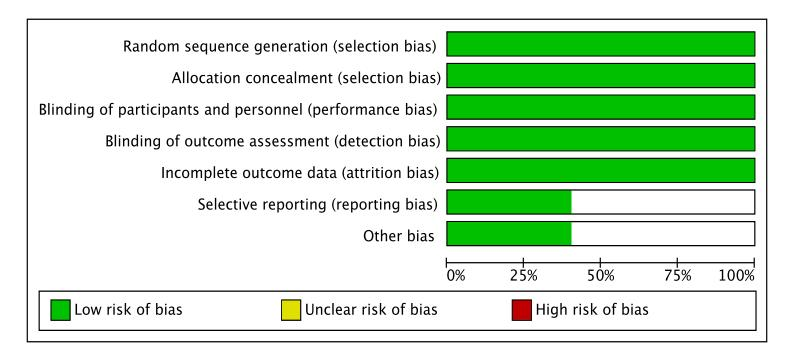


Figure S2. Cochrane tool for assessment of quality of the included studies

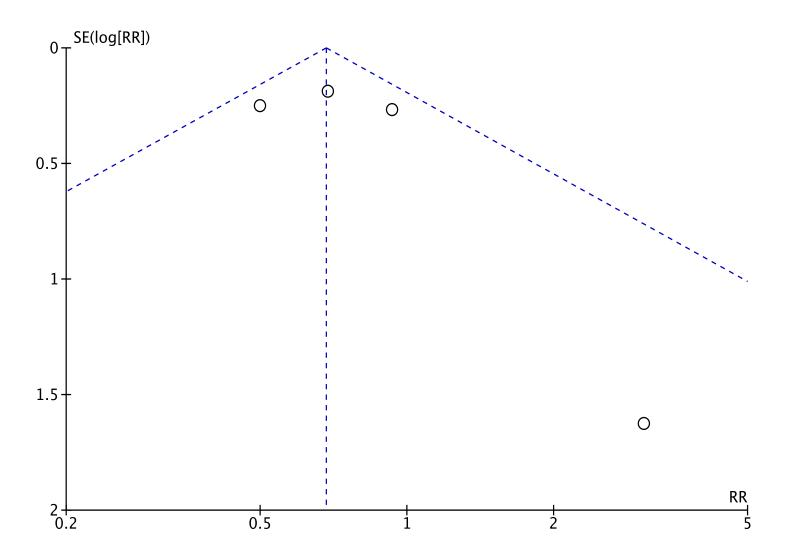


Figure S3. Funnel plot demonstrating no signs of publication bias for volume depletion

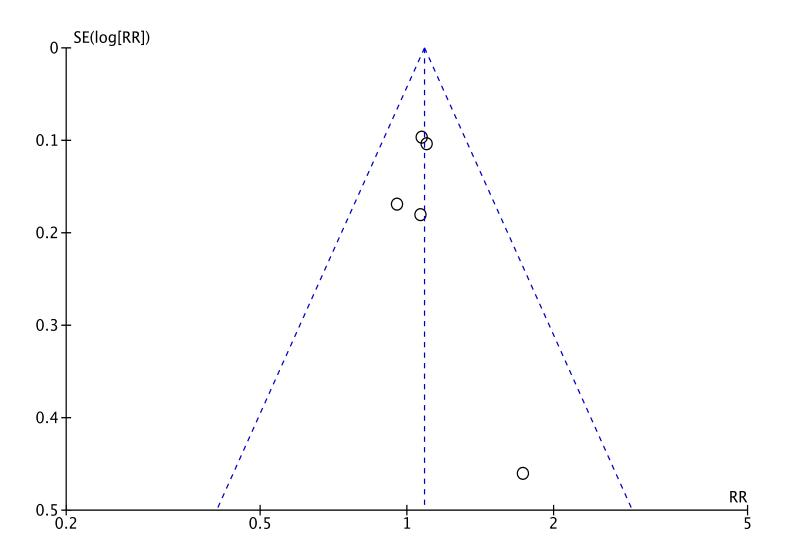


Figure S4. Funnel plot demonstrating no signs of publication bias for AKI

Table S1. Fragility of results from trials with SGLT2 inhibitor and meta-analysis of these trials

Outcome	Meta-analysis			
	Events/	Events/	FI/ RFI	FQ
	Total	Total		
	SGLT2i	Placebo		
Hypotension	219/4836	202/4846	21*	0.002
Volume depletion	473/5019	438/5031	19*	0.001
AKI	95/4888	140/4899	14	0.001

^{* -} Reverse fragility index/Reverse fragility quotient

Abbreviations: SGLT2i = sodium-glucose cotransporter 2 inhibitor; FI=fragility index; RFI= reverse fragility index; FQ= fragility quotient; AKI= acute kidney injury;