(2019) 17:7

RESEARCH

Thrombosis Journal

Open Access



International longitudinal registry of patients with atrial fibrillation and treated with rivaroxaban: RIVaroxaban Evaluation in Real life setting (RIVER)

Jan Beyer-Westendorf^{1,2*}, A. John Camm³, Keith A. A. Fox⁴, Jean-Yves Le Heuzey⁵, Sylvia Haas⁶, Alexander G. G. Turpie⁷, Saverio Virdone⁸, Ajay K. Kakkar^{8,9} and for the RIVER Registry Investigators

Abstract

Background: Real-world data on non-vitamin K oral anticoagulants (NOACs) are essential in determining whether evidence from randomised controlled clinical trials translate into meaningful clinical benefits for patients in everyday practice. RIVER (RIVaroxaban Evaluation in Real life setting) is an ongoing international, prospective registry of patients with newly diagnosed non-valvular atrial fibrillation (NVAF) and at least one investigator-determined risk factor for stroke who received rivaroxaban as an initial treatment for the prevention of thromboembolic stroke. The aim of this paper is to describe the design of the RIVER registry and baseline characteristics of patients with newly diagnosed NVAF who received rivaroxaban as an initial treatment.

Methods and results: Between January 2014 and June 2017, RIVER investigators recruited 5072 patients at 309 centres in 17 countries. The aim was to enroll consecutive patients at sites where rivaroxaban was already routinely prescribed for stroke prevention. Each patient is being followed up prospectively for a minimum of 2-years. The registry will capture data on the rate and nature of all thromboembolic events (stroke / systemic embolism), bleeding complications, all-cause mortality and other major cardiovascular events as they occur. Data quality is assured through a combination of remote electronic monitoring and onsite monitoring (including source data verification in 10% of cases). Patients were mostly enrolled by cardiologists (*n* = 3776, 74.6%), by internal medicine specialists 14.2% (*n* = 718) and by primary care/general practice physicians 8.2% (*n* = 417). The mean (SD) age of the population was 69.5 (11.0) years, 44.3% were women. Mean (SD) CHADS₂ score was 1.9 (1.2) and CHA₂DS₂-VASc scores was 3.2 (1.6). Almost all patients (98.5%) were prescribed with once daily dose of rivaroxaban, most commonly 20 mg (76.5%) and 15 mg (20.0%) as their initial treatment; 17.9% of patients received concomitant antiplatelet therapy. Most patients enrolled in RIVER met the recommended threshold for AC therapy (86.6% for 2012 ESC Guidelines, and 79.8% of patients according to 2016 ESC Guidelines).

Conclusions: The RIVER prospective registry will expand our knowledge of how rivaroxaban is prescribed in everyday practice and whether evidence from clinical trials can be translated to the broader cross-section of patients in the real world.

(Continued on next page)

* Correspondence: Jan.Beyer@uniklinikum-dresden.de

¹Thrombosis Research Unit, Department of Medicine I, Division Haematology, University Hospital "Carl Gustav Carus" Dresden, Dresden, Germany

²Kings Thrombosis Service, Department of Haematology, Kings College London, London, UK

Full list of author information is available at the end of the article



© The Author(s). 2019 **Open Access** This article is distributed under the terms of the Creative Commons Attribution 4.0 International License (http://creativecommons.org/licenses/by/4.0/), which permits unrestricted use, distribution, and reproduction in any medium, provided you give appropriate credit to the original author(s) and the source, provide a link to the Creative Commons license, and indicate if changes were made. The Creative Commons Public Domain Dedication waiver (http://creativecommons.org/publicdomain/zero/1.0/) applies to the data made available in this article, unless otherwise stated. (Continued from previous page)

Trial registration: Unique identifier: NCT02444221. Registerd 14 May 2015; Retrospectively Registered. **Keywords:** Anticoagulant, Antithrombotic, Atrial fibrillation, Outcomes, Registry, Rivaroxaban

Introduction

Atrial fibrillation (AF) is the most common sustained arrhythmia reported in adult patients [1] and is associated with an at least a five-fold increase in the risk of stroke [2]. Vitamin K antagonists (VKAs) formed the cornerstone of thromboembolic prophylaxis in patients with AF for many years. The introduction of non-vitamin K anticoagulants (NOACs), dabigatran, rivaroxaban, apixaban and edoxaban, provided physicians with agents with comparative efficacy and reduced potential for bleeding compared with vitamin K antagonists, while removing the need for dose titration, periodic laboratory testing and dietary restrictions that are necessary with VKAs [3-5]. Evidence from phase III studies showed that rivaroxaban, one of several oral direct Factor Xa inhibitors, is noninferior to warfarin for the reduction of stroke or systemic embolism in patients with AF [6] and significantly reduces rates of intracranial and fatal haemorrhages, but not rates of bleeding overall. Based on these results, rivaroxaban is now licensed in more than 130 countries worldwide for stroke prevention in patients with AF.

Real-world studies (such as Global Anticoagulant Registry in the FIELD-AF [GARFIELD-AF] [7], ORBIT-AF I & II) [8] and GLORIA-AF [9, 10] have demonstrated that NOAC use is increasing while post-marketing surveillance (such as Xarelto° for Prevention of Stroke in Patients with Atrial Fibrillation [XANTUS]) [11] and national studies (such as the EXPAND) [12, 13] have provided data on the safety and efficacy of rivaroxaban. However, most of these registries are disease-specific and evaluate treatment patterns and outcomes across different treatments. Therefore, additional drug-specific observational studies are needed to assess the clinical and health economic risk-benefits of specific NOACs and in particular, the factors that could potentially influence outcomes (e.g. compliance with prescribing guidelines, persistence and comorbidities) for each treatment alternative separately. This paper describes the design of the RIVaroxaban Evaluation in Real life setting (RIVER) registry and baseline characteristics of patients who received rivaroxaban as part of routine care. This paper also includes an initial analysis of the doses of rivaroxaban used in everyday practice as well as a description of the use of rivaroxaban in combination with antiplatelets in different clinical scenarios, such as patients with renal impairment.

Methods

Registry design

RIVER (NCT02444221) is an ongoing international, multicentre, prospective registry of patients with newly

diagnosed non-valvular AF and at least one investigatordetermined risk factor for stroke. All patients in this study are initiated on an anticoagulant treatment with rivaroxaban at the start of the study, as part of routine care, for the prevention of thromboembolic stroke.

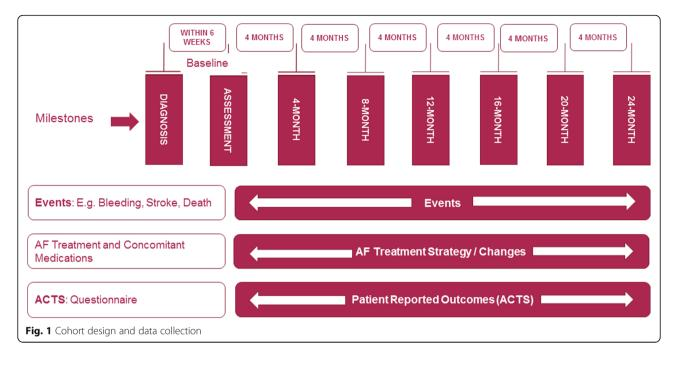
The goal of the RIVER registry is to provide insights into the clinical management and related outcomes of rivaroxaban-treated AF patients across a number of regions and across the spectrum of healthcare systems, in routine clinical management. Follow-up will be for a minimum of 2 years (and up to 3.5 years) after enrolment (Fig. 1). By capturing data from unselected patients treated in everyday practice, the registry has the potential to identify best practices as well as deficiencies in the use of rivaroxaban as an initial treatment for the prevention of thromboembolic events in patients with newly diagnosed AF. The decision to initiate treatment with rivaroxaban was based on clinicians' judgement. The study was designed such that the collection of data would not interfere with the clinical management of patients or with the prescribing behaviours of attending physicians. No specific treatments, tests, or procedures were mandated or withheld from patients, and patients were free to withdraw from the registry at any time. The registry will not only assess the rates of clinical outcomes such as stroke and systemic embolization (SE), all-cause mortality, other major cardiovascular events (Table 1) and bleeding complications, but will also evaluate therapy persistence (including discontinuation, interruption and changes to the treatment regimen). Patients' experiences using antithrombotic treatment will also be evaluated by the Anti-Clot Treatment Scale (ACTS) questionnaire.

Independent ethics committee and hospital-based institutional review board approvals were obtained, as necessary, for the registry protocol. The registry is being conducted in accordance with the Declaration of Helsinki, local regulatory requirements, and the International Conference on Harmonisation–Good Pharmacoepidemiological and Clinical Practice guidelines.

RIVER is an independent academic research initiative, sponsored by the Thrombosis Research Institute, London, UK and funded by an unrestricted research grant from Bayer AG, Berlin, Germany. The authors are responsible for the design and conduct of this study, data analyses and the final content of this paper.

Registry population and site selection

The study population consists of consecutive patients enrolled prospectively at sites where rivaroxaban was



already routinely prescribed for stroke prevention before the start of the study. Patients, receiving rivaroxaban as part of usual care, were eligible for enrolment in RIVER if they were 18 years of age or older, had a new diagnosis of non-valvular AF within the past 6 weeks and at least one additional risk factor for stroke as identified by the investigator. These risk factors were identified by clinicians and were not restricted to those in stroke prevention guidelines. Patients with a transient reversible cause of AF, those for whom follow-up is not foreseen or possible and all patients participating in interventional studies were excluded. All patients provided written informed consent to participate. Sites were chosen to be representative of AF care settings and included patients from multiple settings: office-based specialists, hospital departments (neurology, cardiology, geriatrics, internal medicine, and emergency room), anticoagulant clinics and general or family practice settings.

Data capture

Patient visits are not mandated, but data collection using the electronic case report form (eCRF) occurs at 4-monthly intervals and captures all relevant data from the patients' medical notes (Fig. 1).

A summary of the evaluations performed at baseline and at follow-up visits are outlined in Additional file 1: Table S1. At entry into the study, data are collected on the care setting, patients' demographics, vital signs, medical history, the nature of AF (paroxysmal versus persistent versus permanent), symptoms of AF, relevant medications, including antiplatelet and other concomitant therapy and investigator-identified risk factors for stroke. The results from investigations at diagnosis (including ECG morphology, left ventricular ejection fraction [LVEF] measurement, full blood count, haemoglobin, platelet count and creatinine) are recorded as well as the treatment strategy for AF (rate or rhythm control) and the date and outcome following cardioversion. Information is collected on initial rivaroxaban dosing regimen, start and stop dates, changes in therapy, compliance concerns and the reason for suspending or terminating therapy sooner than intended (such as bleeding, patient decision, and/or physician decision). Patients' experiences using antithrombotic treatment are recorded on the Anti-Clot Treatment Scale (ACTS) questionnaire at 4, 12 and 24 months.

At 4-monthly intervals, all routinely performed tests (including INR, haemoglobin, platelet count and creatinine), vital signs as well as all major events (stroke/transient ischaemic attack [TIA], bleeding / site of bleeding, death, myocardial infarction [MI], acute coronary syndrome [ACS], peripheral embolism) and hospitalizations/medical consultations are documented. For patients who switch to VKAs, data are also collected on INR, INR frequency and outcome related to INR fluctuation.

Based on the data collected from the eCRF, healthcare resource consumption will be captured so that the economic burden of AF can be computed both overall and per patient per year from the perspective of the payer, e.g. national health service, public/private/statutory insurance etc.

Data management

Data are captured using an electronic case report form (eCRF) designed by eClinicalHealth Services, Stirling, UK and submitted electronically via a secure website to

 Table 1 Main Outcome Measures in the RIVER Registry

Outcome	Category
Clinical events	Stroke (ischaemic and haemorrhagic)
	Transient ischaemic attack
	Peripheral/non-central nervous system embolism
	Pulmonary embolism
	Heart failure
	Myocardial infarction
	Hospitalization
	Sudden cardiac death
	Non-cardiovascular death
Bleeding events	
Severity	Major
	Non-major clinically relevant
	Minor
Location	Intracranial
	Ears, nose, throat
	Gastrointestinal
	Genitourinary
	Vascular access site
Outcome	Recovered
	Permanently disabled
	Fatal
Healthcare utilization used for	Hospitalization
bleeding event	Emergency room visit
	Surgery for bleeding
	Transfusion
	Physician consultation
Therapy persistence	Rate of discontinuation
	Duration of time on therapy
	Reasons for discontinuation
Hospitalization for any event	
Any other hospital visits	Inpatient, outpatient, and emergency room
Patients treated with	Frequency and timing of monitoring
vitamin K antagonists	INR recordings in relation to therapeutic range
	Location of testing (self-monitoring, general practitioner clinic, anticoagulant clinic, etc.)
	Dose adjustments
	Use of bridging anticoagulation necessitated by interruption of vitamin-K antagonist
	Outcomes in relation to INR fluctuation
Patients treated with additional antithrombotic therapy	Therapy changes (discontinuation, temporary interruptions and use of bridging therapy)

Table 1	Main Outcome Measures in the RIVER Regist	iry
(Continu	d)	

Outcome	Category
	Reasons of therapy changes (if applicable)
	Patient treatment satisfaction using the Anti-Clot Treatment Scale (ACTS), depending on the cohort and country (at 4, 12, 24 months)

INR International normalise ratio

the registry-coordinating centre at the Thrombosis Research Institute who were responsible for checking the completeness and accuracy of data collected from medical records. All patients are assigned a unique identifier and personal identifiable data will be removed at the hospital source, ensuring anonymity and protecting confidentiality.

Data quality is assured through a combination of remote electronic monitoring and more conventional onsite monitoring (including source data verification in 10% of all cases), based on the validated quality assurance programmes developed in GARFIELD-AF [14]. The milestones for study eCRFs will be examined by the registry-coordinating centre at TRI, to ascertain completeness, accuracy and data queries sent to participating sites.

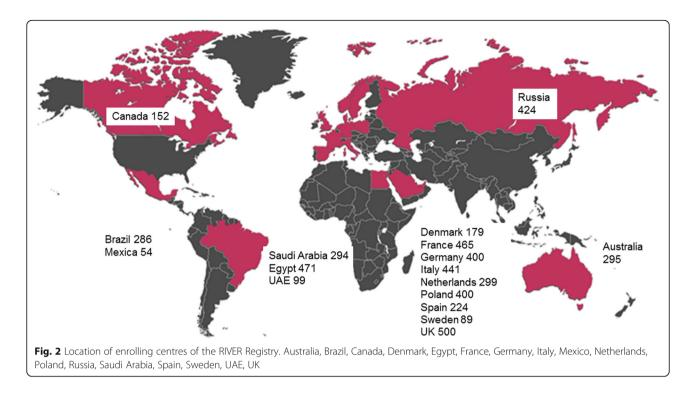
Statistical analysis

Continuous variables are expressed as mean ± standard deviation (SD). Categorical variables are expressed as frequencies and percentages. Statistical analysis was performed using SAS software version 9.4 (SAS Institute Inc., Cary, NC, USA).

Results

Baseline characteristics

A total of 5282 patients were screened for inclusion into RIVER between January 2014 and June 2017 and 5072 eligible patients were included in the analysis of baseline characteristics. Reasons for the exclusion of 210 patients after screening were: age ≤ 18 years (n = 4), alternative AC treatment before rivaroxaban after AF diagnosis (n = 68), no risk factor for stroke (n = 22), patients having transient AF secondary to a reversible cause (n = 10), difficulty in long-term follow-up (n = 24), patients participating in other interventional studies (n = 9) and, finally, patients whose enrolment was not confirmed due to either patient' decision (n = 27), death before consent (n = 1) or other reason (n = 77). Patients were recruited from 309 centres in 17 countries, including patients from Europe (67.5%) (Denmark, France, Germany, Italy, Netherlands, Poland, Russia, Spain, Sweden and UK), the Middle East (17.0%) (Egypt, Saudi Arabia and UAE), Australia (5.8%), Canada (3.0%), Brazil (5.6%) and Mexico (1.1%) (Fig. 2). Overall, 74.6% (n = 3779) of



patients were enrolled by cardiologists, 14.2% (n = 718) by internal medicine specialists and 8.2% (n = 417) by primary care/general practice physicians.

Approximately one-third of patients (36.3%) in RIVER had asymptomatic AF. Among patients with symptomatic AF, the most common symptoms identified were: palpitations (38.4%), shortness of breath (31.8%) and tiredness (14.8%). At the time of enrolment, 34.2% of patients had new or unclassified AF, 34.2% paroxysmal AF, 15.9% persistent AF and 15.7% permanent AF.

Baseline patient characteristics are described in Table 2. Caucasian patients represented the largest proportion of patients in RIVER (80.3%), followed by Asians (5.6%) and hispanic/latino (3.7%). Beyond the factors defined by CHA₂DS₂-VASc, physicians also considered the following as risk factors for stroke: smoking (12.8%), obesity (19.5%), renal impairment (5.9%), proteinuria (1.9%), enlarged left atrium (16.4%), thyroid disease (5.9%), thrombus in atrium (0.4%) and Chagas disease (0.3%) amongst others (5.3%).

Figure 3 describes the prescribing of rivaroxaban according to the post-hoc calculation of CHADS₂ and CHA₂DS₂-VASc risk scores. The mean (SD) CHADS₂ score for patients in the RIVER was 1.9 (1.2) and 58.2% of patients had a score of \geq 2. Mean (SD) CHA₂DS₂-VASc score was 3.2 (1.6). Most patients met the recommended threshold for AC therapy (86.6% for 2012 ESC Guidelines, and 79.8% of patients according to 2016 ESC Guidelines). The mean (SD) HAS-BLED score was 1.1 (0.8) and the most commonly observed bleeding risk factors were:

hypertension (77.0%), stroke (7.2%) and moderate-to-severe chronic renal disease (4.6%).

Rivaroxaban dosing

Almost all patients (98.5%) were prescribed a single daily dose of rivaroxaban, most commonly 20 mg (76.5%) and 15 mg (20.0%), while10 mg dose was prescribed in only 2.1% of patients. Creatinine clearance (CrCl) information at enrolment, estimated using the Cockcroft-Gault equation, was available for 3135 of 5072 (61.8%) patients. The mean (SD) CrCl was 83.7 (35.6) mL/min and 86.1% patients had CrCl \geq 50 mL/min. Among patients with normal or mild renal function (CrCl \geq 50 mL/min), 2246 (83.2%) were prescribed the recommended rivaroxaban dose of 20 mg once daily at baseline. Of patients with moderate or severe renal impairment (CrCl 15–49 mL/min), 246 (56.6%) patients received rivaroxaban 15 mg once daily, 173 (39.8%) 20 mg once daily and 16 (3.7%) 10 mg once daily as their initial treatment.

Concomitant antiplatelet therapy

Just under one in five (17.9%, n = 904) patients who were initiated on rivaroxaban at the time of diagnosis of AF also received concomitant antiplatelet therapy. Use of antiplatelets was higher in patients with a CHA₂DS₂-VASc score of 2–9 (19.4%) than in those with a score of 0 or 1 (9.2%) (Table 3); 229 (25.3%) had a coronary artery disease (CAD), peripheral artery disease (PAD) or carotid disease. The most frequently used antiplatelet was aspirin in 55.4%

Table 2 Patient baseline characteristics

Variable	All patients $(N = 5072)$
Age ^a , mean \pm SD, years	69.5 ± 11.0
Age group ^a , n (%)	
< 65	1444 (28.5)
65–74	1861 (36.8)
≥ 75	1758 (34.7)
Women, n (%)	2248 (44.3)
Body mass index ^b , mean \pm SD, kg/m ²	29.2 ± 5.7
Smoking status (current/previous) ^c , n (%)	1599 (35.3)
Pulse ^d , mean ± SD, bpm	85.1 ± 23.8
Medical history, n (%)	
Hypertension ^e	3899 (77.0)
Hypercholesterolemia ^f	2208 (43.9)
Diabetes mellitus ⁹	1227 (24.3)
Congestive heart failure ^h	1086 (21.5)
Family history of cardiac disease ⁱ	618 (19.5)
Coronary artery disease ^j	967 (19.2)
Current/History of myocardial infarction or unstable angina ^k	718 (14.2)
Chronic renal disease ¹	
Mild renal dysfunction (stage: I, II)	629 (13.5)
Moderate renal dysfunction (stage: III)	186 (4.0)
Severe renal dysfunction (stage: IV, V)	26 (0.6)
Left ventricular ejection fraction $< 40\%^{m}$	305 (9.5)
Stroke ⁿ	365 (7.2)
Transient ischaemic attack ^o	331 (6.5)
Aortic or peripheral artery disease ^p	252 (5.0)
Carotid disease ^q	212 (4.2)
History of bleeding ^r	118 (2.3)
Heavy alcohol consumption ^s	83 (2.1)
Venous thromboembolism ^t	103 (2.0)
Systemic embolization ^u	56 (1.1)
Cirrhosis ^v	20 (0.4)

^aData not available for 9 patients ^bData not available for 586 patients ^cData not available for 541 patients ^dData not available for 236 patients ^eData not available for 9 patients ^fData not available for 44 patients ⁹Data not available for 12 patients ^hData not available for 10 patients ⁱData not available for 1906 patients ^jData not available for 28 patients ^kData not available for 21 patients Data not available for 395 patients ^mData not available for 1870 patients ⁿData not available for 11 patients ^oData not available for 15 patients ^pData not available for 29 patients ^qData not available for 53 patients ^rData not available for 12 patients ^sData not available for 1087 patients ^tData not available for 15 patients ^uData not available for 17 patients ^vData not available for 24 patients

(501 of 904) of cases. Overall, 76 (1.5%) patients received dual AP therapy (ADP receptor/P2Y12 and aspirin).

Discussion

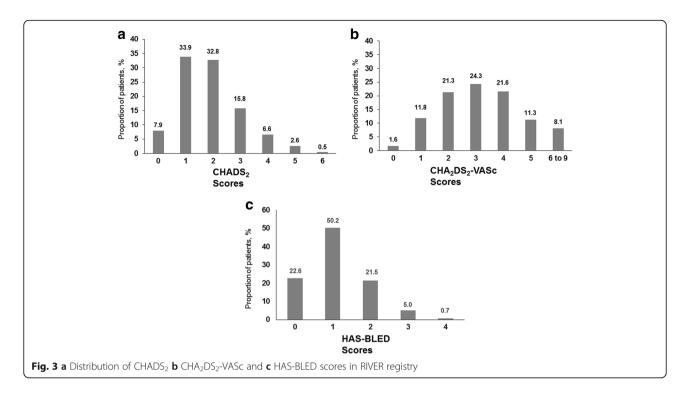
Observational or non-interventional studies play an important role in understanding and confirming the clinical effectiveness of interventions across the spectrum patients treated in routine practice.

RIVER is an independent treatment registry of patients from multiple care settings and patients were recruited from 17 countries. The RIVER registry provides an opportunity to examine the impact of different recruitment methodologies on the characteristics and treatment between the registries. RIVER will document the regional heterogeneity in the clinical presentation and assess the rate of stroke and systemic embolism and other outcomes with specific reference to the incidences of bleeding and therapy persistence. In addition to reporting on pre-specified clinical and economic outcomes, analyses from RIVER will be hypothesis generating, allowing the exploration of some aspects of the real world situation of AF treated with rivaroxaban and outcomes.

The degree of the patient involvement in the generation of data is expected to provide unique insights into the patients-reported outcomes. Patients' experiences using antithrombotic treatment are recorded on the Anti-Clot Treatment Scale (ACTS) questionnaire. It is important to recognise that registries differ in their design, recruitment strategies, care settings, geographical spread and duration of follow-up. Compared to other ongoing prospective registries, the RIVER registry has the potential to capture the medicosocial burden due to AF in large-scale populations by employing broad inclusion and exclusion criteria in widely representative populations of patients with AF who are treated with rivaroxaban, across a range of clinical settings and to capture long-term follow-up data. The value of RIVER registry is enhanced by a quality assurance programme and the supervision of an independent Audit Committee, which oversees site-dependent verification, remote site monitoring and electronic database monitoring to ensure data quality.

There are several phase IV studies (such as XANTUS [15], XAPASS [16], XASSURE (China; NCT02784717) and registries such as EXPAND [12]) are ongoing to investigate rivaroxaban in patients with NVAF in the real world clinical settings. The XANTUS program comprises three studies: the XANTUS (Europe, Israel plus enrollment in Canada; NCT01606995), XANTUS-EL (Eastern Europe, Eastern Mediterranean, Middle East, Latin America; NCT01800006) and XANAP (Asia-Pacific; NCT01750788) [15].

Other ongoing non-interventional registries also provide real-world data on the effectiveness and safety of



rivaroxaban, including the Global Anticoagulant Registry in the FIELD (GARFIELD)-AF [17], Outcomes Registry for Better Informed Treatment of Atrial Fibrillation (ORBIT)-AF I and ORBIT-AF II [18–21], the Global Registry on Long-Term Oral Anthithrombotic Treatment in pateints with Atrial Fribrillation (GLORIA-AF) [22–26] and the Dresden NOAC Registry [4, 5, 27] (Additional file 1: Table S2).

In the presence of all these observational studies, it is important to highlight that there are a number of important differences in the design (Additional file 1: Table S2) and recruitment of patients (Table 4) in RIVER compared with these registries. RIVER is a drug-specific registry which allows studying of drug utilisation patterns including off-label use whereas other registries like GARFIELD-AF, ORBIT-AF I and II, GLORIA-AF and Dresden NOAC are disease-specific registries which allows studying of burden, management and adverse event profile for different treatments related to a specific disease. Patients in XANTUS study were enrolled from Europe, Israel and Canada whereas EXPAND and XAPASS are Japanese registries and ORBIT-AF registries are restricted to USA [19]. By contrast, RIVER has recruited patients more broadly from 17 countries (outside Asia) including Europe, the Middle East, Latin America, Canada and Australia. RIVER provides long-term follow-up data of 2 years where as XANTUS had 1-year follow-up data. RIVER is a more contemporary population in which physicians' now have experience using the NOACs. It is a known phenomenon that, after approval of new treatments, physicians start to apply these first in well-defined, carefully selected populations and expand it to other populations only after a period of time, which is reflecting learning curves based on increased comfort levels, communication of real world evidence, newly reported and previously unknown side effects or changes in guideline recommendations [28-30] . As a consequence, treatment patterns and outcomes may shift over time, which is an additional justification for more

Table 3 Use of antithrombotic drugs at diagnosis, overall and according to CHA2DS2-VASc scores of 0 or 1 and 2–9

Antiplatelet drug ^a	All patients ($N = 5072$)	Patients with CHA_2DS_2 -VASc score of 0 or 1 ($N = 665$)	Patients with CHA_2DS_2 -VASc score 2–9 ($N = 4289$)
Acetylsalicylic acid (Aspirin/ASA)	501 (9.9)	28 (4.2)	465 (10.8)
ADP receptor/P2Y12 inhibitor	248 (4.9)	13 (2.0)	231 (5.4)
Glycoprotein IIb/IIIa inhibitor	9 (0.2)	2 (0.3)	6 (0.1)
Prostaglandin analogue	71 (1.4)	5 (0.8)	66 (1.5)
Other antiplatelet	8 (0.2)	2 (0.3)	6 (0.1)

^aCategories are not mutually exclusive

Table 4 Comparison of adjusted demographic and baseline clinical characteristics of patients from the international observational
studies (RIVER and XANTUS), studies from Japan (EXPAND and XAPASS)

	RIVER	XANTUS	EXPAND	XAPASS
Patients, n	5072	6784	7141	11,308
Patient characteristics				
Sex, male (%)	55.7	59.2	67.7	61.9
Age, mean (SD)	69.5 (11.0)	71.5 (10.0)	71.6 (9.4)	73.1 (9.9)
BMI (Kg/m ²), mean (SD)	29.2 (5.7)	28.3 (5.0)	NA	23.7 (3.8)
Creatinine clearance (mL/min), mean (SD)	83.7 (35.6)	NA	69.7 (26.2)	67.7 (28.9)
< 15 mL/min (%)	0.02	0.3	NA	0.03
≥ 15 to < 30 mL/min (%)	0.7	1.1	1.9	2.8
≥ 30 to < 50 mL/min (%)	7.9	8.0	18.9	21.1
≥ 50 mL/min (%)	53.4	56.2	74.6	68.0
Missing (%)	38.0	34.4	4.7	8.2
Rivaroxaban dose/dosing frequency				
10 mg once daily	105 (2.1)	NA	NA	NA
15 mg once daily	1008 (20.0)	1410 (20.8)	NA	NA
20 mg once daily	3867 (76.5)	5336 (78.7)	NA	NA
10 mg twice daily	10 (0.2)	NA	NA	NA
15 mg twice daily	29 (0.6)	NA	NA	NA
20 mg twice daily	22 (0.4)	NA	NA	NA
10/15/20 mg other dosing Regimen	12 (0.2)	35 (0.5)	NA	NA
CHADS ₂ score, mean (SD)	1.9 (1.2)	2.0 (1.3)	2.1 (1.3)	2.2 (1.3)
CHA ₂ DS ₂ -VASc score, mean (SD)	3.2 (1.6)	3.4 (1.7)	3.4 (1.7)	NA
Comorbidity/medical history				
Congestive heart failure (%)	21.5	18.6	26.1	25.0
Hypertension (%)	77.0	74.7	70.9	74.3
Diabetes mellitus (%)	24.3	19.6	24.3	22.3
History of stroke/systemic embolism/TIA (%)	13.4	19.0	24.1	23.7
Type of AF				
Paroxysmal (%)	34.2	40.7	44.8	NA
Non-paroxysmal (persistent/permanent) (%)	31.6	40.8	55.2	NA
First diagnosed (%)	34.2	18.5	NA	NA

contemporary registries in SPAF. All of these factors may have contributed to the observed differences in patients characteristics, compared to other observational studies. Patients in RIVER are younger (mean age: 69.5 years) than patients in EXPAND (72 yrs), XANTUS (71.5 yrs), and XAPASS (73.1 yrs). The mean BMI of patients in RIVER (29.2 ± 5.7) is higher than the Japanese cohort in XAPASS (23.7 ± 3.8) (Table 4). Patients studied in RIVER also had a lower risk of stroke, with a mean CHADS₂ scores of 1.9 and 13.4% had a prior episode of stroke/TIA/SE when compared to XANTUS (2.0, 19%) and XAPASS (2.2; 23.7%) (Additional file 1: Table S3) and other NOAC trials, such as RE-LY (2.1; 20.0%) and ARISTOTLE (2.1; 19.4%) [31, 32]. Nevertheless, patients in RIVER had high rates of comorbid conditions, including hypertension, hypercholesterolemia, diabetes mellitus, heart failure and coronary artery disease. However, the proportion of patients (8.6%) with renal dysfunction (CrCl < 50 mL/min) in RIVER was similar to XANTUS (9.4%) and lower than Japanese cohorts in EXPAND (20.8%) and XAPASS (23.9%); although this observation may be due to the higher rates of missing CrCl measurements in both RIVER (38.0%) and XANTUS (34.4%). Patients in RIVER and XANTUS received higher doses of rivaroxaban (20 mg/day [76.5 and 78.7% patients, respectively], 15 mg/day [20.0 and 20.8% patients, respectively]) than those in EXPAND (15 mg/day [56.6% patients], 10 mg/day [43.4% patients]), suggesting differences in the guideline recommendations, which are based on patient characteristics and ethnicities. In Japan, the regular dosage of rivaroxaban is 15 mg od, which is lower than the global recommended dosage of 20 mg od [33].

Limitations

Centres for recruitment of patients in RIVER are limited to the care settings where rivaroxaban is the standard of care and includes sites beyond those included in the clinical trials. Comparison of different treatments are not possible, as there is no comparator drug, while larger prospective disease registries such as GARFIELD-AF and drug registries such as GLORIA-AF and ORBIT-II have the potential to conduct comparative effectiveness studies between different treatment approaches in newly diagnosed patients with AF. Due to the observational design of the study, laboratory and other investigations could not mandated.

Strengths

RIVER is an independent academic research initiative. This prospective registry was designed with a novel approach to outcomes research, including the following features: sites representation of national AF care settings, randomised site selection, unselected eligible patients enrolled consecutively with a follow-up period of minimum 2 years and extensive monitoring and audit including source data verification of 10% of all eCRFs. Like other prospective registries, such as GARFIELD-AF [34], RIVER aims to overcome the inherent bias of retrospective cohort studies from national registries and claims databases [35–39].

Conclusion

The RIVER prospective registry will expand our knowledge of how rivaroxaban is prescribed in everyday practice and whether evidence from clinical trials can be translated to the broader cross-section of patients treated in the real world.

Additional file

Additional file 1: Table S1. Evaluations performed at Baseline and at Follow-Up Visits. **Table S2.** Study design of ongoing real-world studies of rivaroxaban. **Table S3.** Comparison of distribution of baseline CHADS₂, CHA₂DS₂-VASc or HAS-BLED scores of patients from observational RIVER, XANTUS, EXPAND and XAPASS studies. (DOC 155 kb)

Abbreviations

AC: Anticoagulant; ACTS: Anti-Clot Treatment Scale; AF: Atrial fibrillation; AP: Antiplatelet; CAD: Coronary artery disease; CHF: Congestive heart failure; CrCl: Creatinine clearance; LVEF: Left ventricular ejection fraction; MI: Myocardial infarction; NOACs: Non-vitamin K anticoagulants; NVAF: Nonvalvular atrial fibrillation; PAD: Peripheral artery disease; SE: Systemic embolism; TIA: Transient ischaemic attack; VKA: Vitamin K antagonist

Acknowledgments

We thank the physicians, nurses, and patients involved in the RIVER Registry. SAS programming support was provided by Madhusudana Rao (Thrombosis Research Institute, London, UK). Editorial support was provided by Surekha Damineni (Thrombosis Research Institute, London, UK).

RIVER Registry Investigators Global Steering Committee

Ajay K. Kakkar (UK) (Chair), A. John Camm (UK), Jean-Yves Le Heuzey (France), Keith A.A. Fox (UK), Jan Beyer-Westendorf (Germany), Sylvia Haas (Germany), Alexander G.G. Turpie (Canada).

Publications Committee

A. John Camm (UK) (Chair), Ajay K. Kakkar (UK), Karen S. Pieper (USA), Gloria Kayani (UK).

Audit Committee

Keith A.A. Fox (UK), Bernard J. Gersh (USA). RIVER Principal Investigators

Europe

Denmark: P. Hildebrandt, H. Dominguez, W. Comuth, L. Frost, D.S. Moller, H. Christensen, L.M. Bruun.

France: A. Milhem, J. Gauthier, C. Mielot, S. Chanseaume, S. Chopra, A. Amlaiky, O. Tricot, V. Sierra, A. Dompnier, N. Zannad, A. Pinzani, A. Quatre, J. Mansourati, L. Fauchier, N. Badenco, E. Gandjbakhch, K.F. Chachoua, V. Malquarti, F. Pierron, F. Sacher, J. Taieb, J.M. Davy, E. Marijon, N. Lellouche, A. Leenhardt, A. Salem, I. Lesto, J.J. Muller, R. Garcia, J.P. Neau, J.B. Berneau. *Germany:* N. Schön, D. Gulba, K.F. Appel, J. Merke, J. Dshabrailov, C. Bauknecht, O. Scheuermann, T. Schröder, W. Jung, A. Kopf, J. Brachmann, M. Leschke, J. Taggeselle, M. Seige, T. Läßig, S. Appel, M. Schmiedl, K. Müller, G.U. Heinz, C. Axthelm, K. Eberhard, B. Hügl, T. Schwarz, U. Sechtem. *Italy:* A. Falanga, V. Rubino, L. Calo, W. Ageno, F. Massari, D. Imberti, L. Di Gennaro, F. Gaita, A. Margonato, G. Cannava, F. Capasso, I. Diemberger, F. Pelliccia, A. Cafolla, S. Bardari, L. Mattei, L. Ruocco, G. Boriani, D. Poli, S. Testa, C. Indolfi, R. Quintavalla, L. Mos.

Netherlands: G. Ladyjanskaia, I. Aksoy, M. Van De Wetering, L. Theunissen, F. Den Hartog, R. Nijmeijer, R. Van De Wal, S. Reinders, M. Patterson, E.D. Melker, R. Troquay. *Poland*: J. Korecki, A. Szyszka, F. Diks, J. Sumis, J. Cygler, B. Miklaszewicz, E. Litwiejko-Pietrynczak, P. Napora, G. Drelich, T. Kawka-Urbanek, J.K. Wranicz, M. Mierzejewski, A. Drzewiecka, D. Wronska, I. Fares, J. Baska, K. Stania, W. Krzyzanowski, P. Miekus, M. Tyminski.

Russia: D. Dronov, S. Zenin, E. Isaeva, A. Lopukhov, V. Yakusevich, D. Kuznetsov, T. Kameneva, E. Pokushalov, V. Karetnikova, I. Dik, I. Karpushina, D. Nikolin, A. Doletsky, A. Ardashev, A. Timofeeva, O. Miller, N. Lyamina, Y. Shubik, S. Boldueva.

Spain: J.L. Blanco Coronado, C. Gonzalez Juanatey, E. Otero, D. Alonso, J. Torres Llergo, J. Gonzalez Lama, J.A.V. De Prada Tiffe, F.J. Garcia Seara, J.J. Gomez Doblas, J.A. Riancho, J.L. Clua-Espuny, J. Motero, V.I. Arrarte, D. Martin Raymondi, G. Isasti Aizpurua, F. Marin, J.A. Nieto, J. Fernandez Portales, P. Alvarez Garcia. *Sweden*: I. Torstensson, B. Cederin, T. Kalm, U. Rosenqvist, J. Thulin, A. Hajimirsadeghi, M. Crisby.

UK: A. Manoj, A. Bakhai, A. Mistri, M. Krishnan, S. Kurnar, S. Kirubakaran, H. Thomas, J. Camm, F. Ahmed, A.M. Ross, K. Barry, R. Stockwell, A. Broadley, M. Mamun, K. Chatterjee, J. Cooke, J. McCready, D. Dutta, K. John, P. Pandya, R. Howlett, P.Vinson, Lim, P. Foley, D. Bruce, A. Dixit, D. Broughton, J. Taylor, R. Schilling. *Middle East*

Egypt: K. Leon, K. Saeed, S. Shaheen, M. Tawfik, A. Mortadda, M. Seleem, M.S.I Aly, G. Kazamel, M. Elbadry, S. Kamal, M. Hassan, M. Mostafa, M.E.S. Medhat, Ekhlas, R. Ghaleb, M.O. Taha, I. Daoud, H. Al Din, A.M. Imam, M.A. El Hameed, Helmy.

Saudi Arabia: M. Al-Murayeh, N. Akhtar, B.M. Matto, M.A. Ghani, O.A. Amoudi, M.M. Morsy, A.A.F Bashir, Y. M. Al Hossni, B. Al Ghamdi, Zia-ul-Sabah, S. Mir, D. Dardir, A. Masswary, A.R. Al Shehri, A. Masswary, J. Iqbal, M.A.J. Almansori. *UAE*: C.G Venkitachalam, J. Kurian, J. Rao, A. Aisheh, A.A. Albawab, B. Subbaraman, A. Amanat, K.J. Esfehani, R. Lochan, A. Bin Brek, B. Mittal, Y. Ghazi, M. Krishna, S.B. Tabatabaei, P.S. Thoppil, S. Nasim, S. El Khider Nour. *Latin America*

Brazil: P. Barros, A.P. Almeida, M. Andrade, B. Garbelini Jr., T.L. Silvestrini, Á.R. Alves Junior, C.E.B. de Lima, A. Kormann, G.G. de Lima, C. Halperin, D. Salvadori Junior, A.F. Freitas Jr., J.R. Gemelli, C.E. Ornelas, J.M.M. Dantas, J.L. Aziz, L.M. Backes, W.S. Barroso, M.S. Paiva, J. A. de Figueiredo Neto, F.R. dos Santos, J.A. de Lima Neto, R. Bergo, P.R. Salvador Junior.

Mexico: A.G. López, J.C.P Alva, M.A.A. Gamba, F.G. Padilla-Padilla, A.E.B. Ruiz. Other countries:

Canada: J. Berlingieri, A. Bakbak, M. Gupta, K. Saunders, A. Costa-Vitali, P.R. Beaudry, R. Bhargava, Y. Khaykin, J.S. Healey, E. Crystal, Nadeau, Dhillon. *Australia*: Alistair Begg, C. Anderson, S. Baveja, D. Cross, A. Catanchin, D. Brieger, K.T. Lim, P. Davidson, R. Tan, R. Bhindi, J. Hickey, J. Layland, M. Bloch, C. Itty, B. Singh, P. Carroll, A. Lee, G. Starmer, R. Lehman.

Funding

This work is supported by an unrestricted research grant from Bayer AG (Berlin, Germany) to the Thrombosis Research Institute (London, UK), which sponsors the RIVER registry. The funding source had no involvement in the data collection, data analysis or data interpretation.

Availability of data and materials

No additional data is available.

Authors' contributions

JBW, AJC, KAAF, JYLH, SH, AGGT and AKK contributed to the study design. SV analysed the data. All authors contributed to data interpretation. JBW and AJC drafted the report. All authors critically reviewed the report and approved the final manuscript.

Ethics approval and consent to participate

Independent ethics committee and hospital-based institutional review board approvals were obtained, as necessary, for the registry protocol.

Consent for publication

Not applicable.

Competing interests

JB-W has received grants and personal fees from Bayer, Daiichi, Janssen, Pfizer and Portola and has received grants from Boehringer. AJC has received personal fees from Bayer, Boehringer Ingelheim, Pfizer/BMS, Daiichi Sankyo, Portola and Verseon and has received grants from Bayer, Boehringer Ingelheim, Pfizer/BMS and Daiichi Sankyo. KAAF has received grants and personal fees from Bayer/Janssen and AstraZeneca and personal fees from Sanofi/Regeneron and Verseon outside the submitted work. JYLH has received personal fee from AstraZeneca, Bayer, Boehringer Ingelheim, BMS/ Pfizer, Daiichi Sankyo, Meda, Sanofi, and Servier. SH has received personal fees from Aspen, Bayer Healthcare, BMS/Pfizer, Daiichi-Sankyo, Portola and Sanofi. AGGT has received personal fees from Bayer Healthcare, Janssen Pharmaceutical Research & Development LLC, Astellas, Portola, and Takeda.SV has no disclosures. AKK has received research support from Bayer AG; personal fees from Bayer AG, Boehringer-Ingelheim Pharma, Daiichi Sankyo Europe, Janssen Pharma, Sanofi SA and Verseon.

Publisher's Note

Springer Nature remains neutral with regard to jurisdictional claims in published maps and institutional affiliations.

Author details

¹Thrombosis Research Unit, Department of Medicine I, Division Haematology, University Hospital "Carl Gustav Carus" Dresden, Dresden, Germany. ²Kings Thrombosis Service, Department of Haematology, Kings College London, London, UK. ³Cardiology Clinical Academic Group, Molecular and Clinical Sciences Institute, St. George's University of London, London, UK. ⁴Centre for Cardiovascular Science, University of Edinburgh, Edinburgh, UK. ⁵Georges Pompidou Hospital, René Descartes University, Paris, France. ⁶Formerly Klinikum rechts der Isar, Technical University of Munich, Munich, Germany. ⁷McMaster University, Hamilton, Canada. ⁸Thrombosis Research Institute, London, UK. ⁹University College of London, London, UK.

Received: 20 November 2018 Accepted: 18 March 2019 Published online: 25 April 2019

References

- Franken RA, Rosa RF, Santos SC. Atrial fibrillation in the elderly. J Geriatr Cardiol. 2012;9(2):91–100.
- Ezekowitz MD. Atrial fibrillation: the epidemic of the new millennium. Ann Intern Med. 1999;131(7):537–8.
- Ruff CT, Giugliano RP, Braunwald E, Hoffman EB, Deenadayalu N, Ezekowitz MD, et al. Comparison of the efficacy and safety of new oral anticoagulants with warfarin in patients with atrial fibrillation: a meta-analysis of randomised trials. Lancet. 2014;383(9921):955–62.
- Beyer-Westendorf J, Ebertz F, Forster K, Gelbricht V, Michalski F, Kohler C, et al. Effectiveness and safety of dabigatran therapy in daily-care patients with atrial fibrillation. Results from the Dresden NOAC registry. Thromb Haemost. 2015;113(6):1247–57.
- Helmert S, Marten S, Mizera H, Reitter A, Sahin K, Tittl L, et al. Effectiveness and safety of apixaban therapy in daily-care patients with atrial fibrillation: results from the Dresden NOAC registry. J Thromb Thrombolysis. 2017;44(2):169–78.
- Patel P, Pandya J, Goldberg M. NOACs vs. Warfarin for stroke prevention in nonvalvular atrial fibrillation. Cureus. 2017;9(6):e1395.

- Camm AJ, Accetta G, Ambrosio G, Atar D, Bassand JP, Berge E, et al. Evolving antithrombotic treatment patterns for patients with newly diagnosed atrial fibrillation. Heart. 2017;103(4):307–14.
- Steinberg BA, Gao H, Shrader P, Pieper K, Thomas L, Camm AJ, et al. International trends in clinical characteristics and oral anticoagulation treatment for patients with atrial fibrillation: results from the GARFIELD-AF, ORBIT-AF I, and ORBIT-AF II registries. Am Heart J. 2017;194:132–40.
- Huisman MV, Rothman KJ, Paquette M, Teutsch C, Diener HC, Dubner SJ, et al. The changing landscape for stroke prevention in AF: findings from the GLORIA-AF registry phase 2. J Am Coll Cardiol. 2017;69(7):777–85.
- Huisman MV, Lip GY, Diener HC, Dubner SJ, Halperin JL, Ma CS, et al. Design and rationale of global registry on long-term Oral antithrombotic treatment in patients with atrial fibrillation: a global registry program on long-term oral antithrombotic treatment in patients with atrial fibrillation. Am Heart J. 2014;167(3):329–34.
- Camm AJ, Amarenco P, Haas S, Hess S, Kirchhof P, Kuhls S, et al. XANTUS: a real-world, prospective, observational study of patients treated with rivaroxaban for stroke prevention in atrial fibrillation. Eur Heart J. 2016; 37(14):1145–53.
- Shimokawa H, Yamashita T, Uchiyama S, Kitazono T, Shimizu W, Ikeda T, et al. The EXPAND study: efficacy and safety of rivaroxaban in Japanese patients with non-valvular atrial fibrillation. Int J Cardiol. 2018;258:126–32.
- Ikeda T, Atarashi H, Inoue H, Uchiyama S, Kitazono T, Yamashita T, et al. Study design and baseline characteristics of the EXPAND study: evaluation of effectiveness and safety of Xa inhibitor, rivaroxaban for the prevention of stroke and systemic embolism in a Nationwide cohort of Japanese patients diagnosed as non-Valvular atrial fibrillation. Tohoku J Exp Med. 2016;240(4):259–68.
- Fox KAA, Gersh BJ, Traore S, Camm AJ, Kayani G, Krogh A, et al. Evolving quality standards for large-scale registries: the GARFIELD-AF experience. Eur Heart J Qual Care Clin Outcomes. 2017;3:114–22.
- Camm AJ, Amarenco P, Haas S, Hess S, Kirchhof P, van Eickels M, et al. XANTUS: rationale and design of a noninterventional study of rivaroxaban for the prevention of stroke in patients with atrial fibrillation. Vasc Health Risk Manaq. 2014;10:425–34.
- Ogawa S, Minematsu K, Ikeda T, Kitazono T, Nakagawara J, Miyamoto S, et al. Design and baseline characteristics of the xarelto post-authorization safety & effectiveness study in Japanese patients with atrial fibrillation (XAPASS). J Arrhythm. 2018;34(2):167–175.
- Kakkar AK, Mueller I, Bassand JP, Fitzmaurice DA, Goldhaber SZ, Goto S, et al. International longitudinal registry of patients with atrial fibrillation at risk of stroke: global anticoagulant registry in the FIELD (GARFIELD). Am Heart J. 2012;163(1):13–9.e1.
- Piccini JP, Fraulo ES, Ansell JE, Fonarow GC, Gersh BJ, Go AS, et al. Outcomes registry for better informed treatment of atrial fibrillation: rationale and design of ORBIT-AF. Am Heart J. 2011;162(4):606–12.e1.
- Steinberg BA, Blanco RG, Ollis D, Kim S, Holmes DN, Kowey PR, et al. Outcomes registry for better informed treatment of atrial fibrillation II: rationale and design of the ORBIT-AF II registry. Am Heart J. 2014;168(2):160–7.
- Steinberg BA, Shrader P, Thomas L, Ansell J, Fonarow GC, Gersh BJ, et al. Offlabel dosing of non-vitamin K antagonist Oral anticoagulants and adverse outcomes: the ORBIT-AF II registry. J Am Coll Cardiol. 2016;68(24):2597–604.
- Kaufman BG, Kim S, Pieper K, Allen LA, Gersh BJ, Naccarelli GV, et al. Disease understanding in patients newly diagnosed with atrial fibrillation. Heart. 2018;104(6):494–501.
- Mazurek M, Huisman MV, Rothman KJ, Paquette M, Teutsch C, Diener HC, et al. Gender differences in antithrombotic treatment for newly diagnosed atrial fibrillation: the GLORIA-AF registry program. Am J Med. 2018;131(8): 945–55.e3.
- Huisman MV, Rothman KJ, Paquette M, Teutsch C, Diener HC, Dubner SJ, et al. Two-year follow-up of patients treated with dabigatran for stroke prevention in atrial fibrillation: global registry on long-term antithrombotic treatment in patients with atrial fibrillation (GLORIA-AF) registry. Am Heart J. 2018;198:55–63.
- McIntyre WF, Conen D, Olshansky B, Halperin JL, Hayek E, Huisman MV, et al. Stroke-prevention strategies in north American patients with atrial fibrillation: the GLORIA-AF registry program. Clin Cardiol. 2018;41(6):744–51.
- Huisman MV, Ma CS, Diener HC, Dubner SJ, Halperin JL, Rothman KJ, et al. Antithrombotic therapy use in patients with atrial fibrillation before the era of non-vitamin K antagonist Oral anticoagulants: the global registry on long-term oral antithrombotic treatment in patients with atrial fibrillation (GLORIA-AF) phase I cohort. Europace. 2016;18(9):1308–18.

- Mazurek M, Huisman MV, Rothman KJ, Paquette M, Teutsch C, Diener HC, et al. Regional differences in antithrombotic treatment for atrial fibrillation: insights from the GLORIA-AF phase II registry. Thromb Haemost. 2017; 117(12):2376–88.
- Hecker J, Marten S, Keller L, Helmert S, Michalski F, Werth S, et al. Effectiveness and safety of rivaroxaban therapy in daily-care patients with atrial fibrillation. Results from the Dresden NOAC registry. Thromb Haemost. 2016;115(5):939–49.
- Anderson TS, Lo-Ciganic WH, Gellad WF, Zhang R, Huskamp HA, Choudhry NK, et al. Patterns and predictors of physician adoption of new cardiovascular drugs. Healthc (Amst). 2018;6(1):33–40.
- Loo SY, Dell'Aniello S, Huiart L, Renoux C. Trends in the prescription of novel oral anticoagulants in UK primary care. Br J Clin Pharmacol. 2017; 83(9):2096–106.
- Lubloy A. Factors affecting the uptake of new medicines: a systematic literature review. BMC Health Serv Res. 2014;14:469.
- Connolly SJ, Ezekowitz MD, Yusuf S, Eikelboom J, Oldgren J, Parekh A, et al. Dabigatran versus warfarin in patients with atrial fibrillation. N Engl J Med. 2009;361(12):1139–51.
- Granger CB, Alexander JH, McMurray JJ, Lopes RD, Hylek EM, Hanna M, et al. Apixaban versus warfarin in patients with atrial fibrillation. N Engl J Med. 2011;365(11):981–92.
- JCS Joint Working Group. Guidelines for pharmacotherapy of atrial fibrillation (JCS 2013). Circ J. 2014;78(8):1997–2021.
- Fox KAA, Accetta G, Pieper KS, Bassand JP, Camm AJ, Fitzmaurice DA, et al. Why are outcomes different for registry patients enrolled prospectively and retrospectively? Insights from the global anticoagulant registry in the FIELDatrial fibrillation (GARFIELD-AF). Eur Heart J Qual Care Clin Outcomes. 2018; 4(1):27–35.
- Chan YH, See LC, Tu HT, Yeh YH, Chang SH, Wu LS, et al. Efficacy and safety of apixaban, dabigatran, rivaroxaban, and warfarin in Asians with nonvalvular atrial fibrillation. J Am Heart Assoc. 2018;7(8). https://doi.org/10. 1161/JAHA.117.008150.
- Lip GYH, Pan X, Kamble S, Kawabata H, Mardekian J, Masseria C, et al. Discontinuation risk comparison among 'real-world' newly anticoagulated atrial fibrillation patients: Apixaban, warfarin, dabigatran, or rivaroxaban. PLoS One. 2018;13(4):e0195950.
- 37. Lip GY, Pan X, Kamble S, Kawabata H, Mardekian J, Masseria C, et al. Major bleeding risk among non-valvular atrial fibrillation patients initiated on apixaban, dabigatran, rivaroxaban or warfarin: a "real-world" observational study in the United States. Int J Clin Pract. 2016;70(9):752–63.
- Nielsen PB, Skjoth F, Sogaard M, Kjaeldgaard JN, Lip GY, Larsen TB. Effectiveness and safety of reduced dose non-vitamin K antagonist oral anticoagulants and warfarin in patients with atrial fibrillation: propensity weighted nationwide cohort study. BMJ. 2017;356;j510.
- Beyer-Westendorf J, Gelbricht V, Forster K, Ebertz F, Kohler C, Werth S, et al. Peri-interventional management of novel oral anticoagulants in daily care: results from the prospective Dresden NOAC registry. Eur Heart J. 2014; 35(28):1888–96.

Ready to submit your research? Choose BMC and benefit from:

- fast, convenient online submission
- thorough peer review by experienced researchers in your field
- rapid publication on acceptance
- support for research data, including large and complex data types
- gold Open Access which fosters wider collaboration and increased citations
- maximum visibility for your research: over 100M website views per year

At BMC, research is always in progress.

Learn more biomedcentral.com/submissions

