## **CLINICAL INVESTIGATIONS**





# Impact of gender: Rivaroxaban for patients with atrial fibrillation in the XANTUS real-world prospective study

A. John Camm<sup>1</sup> | Pierre Amarenco<sup>2</sup> | Sylvia Haas<sup>3</sup> | Miriam Bach<sup>4</sup> | Paulus Kirchhof<sup>5,6</sup> | Silvia Kuhls<sup>7</sup> | Marc Lambelet<sup>8</sup> | Alexander G.G. Turpie<sup>9</sup> | XANTUS Investigators

#### Correspondence

A. John Camm, Cardiovascular and Cell Sciences Research Institute, St George's, University of London, Cranmer Terrace, London, SW17 ORE, UK. Email: jcamm@sgul.ac.uk

### **Funding information**

Bayer; Janssen Research and Development

#### **Abstract**

**Background:** The XANTUS study (NCT01606995) demonstrated low rates of stroke and major bleeding in patients with atrial fibrillation (AF) receiving rivaroxaban in clinical practice for the prevention of thromboembolic events (N = 6784).

**Hypothesis:** Because previous real-world studies have not reported gender-dependent responses to rivaroxaban treatment, this sub-analysis of the XANTUS study investigated the effect of gender on outcomes.

**Methods:** The centrally adjudicated outcomes were compared between genders. Primary outcomes were major bleeding and all-cause death. Secondary outcomes included symptomatic thromboembolic events. Multivariable Cox regression analysis was performed to assess the effect of risk factors on outcomes between genders.

Results: A total of 2765 female and 4016 male patients were included in the analysis. Baseline characteristics were generally similar. No nominally significant interaction between gender and risk factors for the study outcomes was observed. Rates of major bleeding, all-cause death and symptomatic thromboembolic events in patients with non-valvular AF receiving rivaroxaban for stroke prevention were similar in men and women; no significant differences in risk factors for these outcomes were observed between genders.

Conclusions: Further research is needed to better characterize the relative importance of different risk factors on outcomes in men vs women and to determine whether gender differences exist in patients treated with non-vitamin K antagonist oral anticoagulants.

#### KEYWORDS

anticoagulant, atrial fibrillation, real-world evidence, stroke

# 1 | INTRODUCTION

Atrial fibrillation (AF) is a common cardiac arrhythmia. <sup>1</sup> Its reported prevalence has increased in recent years, due to the aging population

and perhaps partly due to improved detection. <sup>1,2</sup> AF is associated with a 5-fold increase in the risk of stroke. The risk of AF is higher in men than women, with a ratio of 1.2:1.<sup>3</sup> According to data from the Framingham Heart Study, the prevalence of AF in men is nearly twice

This is an open access article under the terms of the Creative Commons Attribution License, which permits use, distribution and reproduction in any medium, provided the original work is properly cited.

© 2020 The Authors. Clinical Cardiology published by Wiley Periodicals LLC.

Clin Cardiol. 2020;1–9. wileyonlinelibrary.com/journal/clc

<sup>&</sup>lt;sup>1</sup>Cardiovascular and Cell Sciences Research Institute, St George's, University of London, London, UK

<sup>&</sup>lt;sup>2</sup>Department of Neurology and Stroke Centre, Paris-Diderot-Sorbonne University, Paris, France

<sup>&</sup>lt;sup>3</sup>Formerly Technical University Munich, Munich, Germany

<sup>&</sup>lt;sup>4</sup>Medical Affairs, Bayer AG, Berlin, Germany

<sup>&</sup>lt;sup>5</sup>Institute of Cardiovascular Sciences, University of Birmingham, University Hospital Birmingham NHS Foundation Trust and Sandwell and West Birmingham Hospitals NHS Trust, Birmingham, UK

<sup>&</sup>lt;sup>6</sup>Department of Cardiology, University Heart and Vascular Center UKE, Hamburg, Germany

<sup>&</sup>lt;sup>7</sup>Integrated Analysis Statistics, Bayer AG, Wuppertal, Germany

<sup>&</sup>lt;sup>8</sup>Chrestos Concept GmbH and Co KG, Essen, Germany

<sup>&</sup>lt;sup>9</sup>Department of Medicine, McMaster University, Hamilton, ON, Canada

that in women when adjusting for age.<sup>4</sup> However, because the prevalence of AF increases with age and, on average, women live longer than men, it is estimated that at least as many women as men have AF.<sup>5,6</sup> In contrast, women with AF have a higher risk of stroke than men with AF, and AF-related strokes appear to be more severe in women.<sup>7,8</sup> Female gender is a recognized risk factor in the CHA<sub>2</sub>DS<sub>2</sub>-VASc stroke risk stratification scheme.<sup>1,7</sup>

XANTUS was an international, prospective, observational study designed to assess the safety and effectiveness of rivaroxaban for stroke prevention in routine clinical practice in patients with non-valvular AF newly initiated on rivaroxaban (N = 6784). In this study, patients taking rivaroxaban had low rates of stroke and major bleeding; most patients (96.1%) did not experience a major event (major bleeding, death or stroke/systemic embolism [SE]) during the study.

There is some evidence that gender-dependent responses to anticoagulant treatment may exist, such as a smaller reduction in stroke/ SE risk with anticoagulation in women compared with men.<sup>10</sup> Because this could have important clinical implications, we performed an analysis of the XANTUS data to investigate the impact of gender on the rates of major bleeding, symptomatic thromboembolic events and death in patients with AF receiving rivaroxaban in clinical practice.

#### 2 | METHODS

The design of the international, noninterventional, observational XANTUS study was approved by the European Medicines Agency. The study design and main results have been published previously. 9.11 Briefly, men and women (aged ≥18 years) with AF initiated on rivaroxaban therapy for stroke/SE prevention were enrolled. Patients had follow-up visits at approximately 3month intervals for 1 year; or approximately 30 days after permanent discontinuation of rivaroxaban, if treatment was discontinued before 1 year.

Primary outcomes were chosen to assess the safety of rivaroxaban in clinical practice and consisted of major bleeding events (International Society on Thrombosis and Haemostasis definition 12) and all-cause death. Secondary outcomes included symptomatic thromboembolic events: stroke, noncentral nervous system SE (non-CNS SE), transient ischemic attack (TIA) and myocardial infarction. These outcomes were adjudicated by a Central Adjudication Committee.

The analyses were based on the safety population, which included all patients who received at least one dose of rivaroxaban. Only treatment-emergent events were included in the analyses. An event was considered treatment emergent if it occurred on or after the day of the first dose of rivaroxaban and up to 2 days after the last dose. No imputation of missing data was applied, that is, patients with missing data for the variables required for multivariable Cox regression modeling were not included in the analyses. However, a large proportion of patients (34.4%) had missing creatinine clearance (CrCl) measurements. Because the rates of treatment-emergent major outcomes were lower in patients with missing CrCl data (compared with patients with available CrCl measurements) and their baseline

characteristics were similar to those of patients with CrCl ≥50 mL/minute, these patients were included in the analysis by grouping them with patients with CrCl ≥50 mL/minute.

To identify differences in the influence of risk factors on outcomes between genders, a multivariable Cox regression model was fitted; it included the risk factors of interest as well as gender interactions. Based on this model, the effect of risk factors on outcomes was displayed separately for women and men, with interaction *P* values indicated. Risk factors for each outcome were selected based on medical judgment, and included risk factors in the CHADS<sub>2</sub>, HAS-BLED, and CHA<sub>2</sub>DS<sub>2</sub>-VASc scores as well as risk factors identified in previous studies.<sup>10</sup> This sub-analysis was of an exploratory, descriptive nature. Hazard ratios (HRs) with 95% confidence intervals (CIs) were calculated before and after adjusting for differences in baseline risk factors to explore directional trends.

## 3 | RESULTS

Of the 6784 patients included in the safety population, 4016 (59.2%), were male and 2765 (40.8%) were female. On average, women were older than men (mean 73.7 vs 70.0 years old, respectively: P < .0001). and more women were aged >75 years (46.3% vs 30.9%; P < .0001) (Table 1). Compared with men, women had higher risk scores for stroke (mean CHADS2 score 2.1 vs 1.9 in men; P < .0001) and bleeding (mean HAS-BLED score 2.1 vs 2.0 in men; P < .0001), as well as higher rates of hypertension (77.0% vs 73.1% in men: P = .0002). The mean CHA<sub>2</sub>DS<sub>2</sub>-VASc score was 4.1 in women and 2.9 in men (P < .0001). However, being female adds one point to this score: after excluding gender, the mean CHA<sub>2</sub>DS<sub>2</sub>-VASc scores were 3.1 for women and 2.9 for men (P < .0001). Because female gender accounted for most of the difference in CHA2DS2-VASc score, it is unlikely that other factors such as age > 75 years contributed substantially to the difference in CHA2DS2-VASc score between men and women.

Some differences in baseline co-morbidities were apparent between men and women (Table 1): women were more likely to have a history of stroke/TIA/nonCNS SE (20.7% vs 17.9% in men; P = .0050), but fewer had diabetes (18.0% of women vs 20.8% of men; P = .0038) or a history of myocardial infarction (6.2% of women vs 12.8% of men; P < .0001). Similar proportions of women (66.2%) and men (65.2%) had available CrCl measurements (first available CrCl, Table 1). Among patients with available CrCl measurements, more women than men had moderate-to-severe renal impairment (CrCl <50 mL/minute; 13.2% of women vs 6.9% of men), qualifying them for a reduced dose of rivaroxaban according to the label recommendation. 13 A total of 3279 men (81.6%) and 2054 women (74.3%) received rivaroxaban 20 mg once daily, while 717 men (17.9%) and 693 women (25.1%) received a reduced dose of rivaroxaban 15 mg once daily. Less than 1% of patients received other or unknown doses.

Before adjusting for baseline differences, men and women had a similar risk of major bleeding (HR = 1.18 for men vs women; 95% CI

 TABLE 1
 Baseline characteristics of patients treated with rivaroxaban in XANTUS with available data relating to gender

aseline characteristic	Men(n = 4016)	Women(n = 2765)	P Valu
Age, years, mean ± SD	70.0 ± 10.0	73.7 ± 9.5	<.000
<65 y, n (%)	1051 (26.2)	427 (15.4)	<.000
≥65-≤ 75 y, n (%)	1723 (42.9)	1058 (38.3)	
>75 y, n (%)	1242 (30.9)	1280 (46.3)	
irst available weight, kg, mean ± SD	88.6 ± 16.3	74.8 ± 15.4	<.000
ody mass index, mean ± SD	28.5 ± 4.6	28.0 ± 5.5	.0004
irst available creatinine clearance, n (%)			<.000
<15 mL/minute	12 (0.3)	8 (0.3)	
15 to < 30 mL/minute	32 (0.8)	43 (1.6)	
≥30 to < 50 mL/minute	232 (5.8)	313 (11.3)	
≥50 to ≤ 80 mL/minute	1331 (33.1)	1022 (37.0)	
>80 mL/minute	1013 (25.2)	444 (16.1)	
Data missing	1396 (34.8)	935 (33.8)	
Existing co-morbidities, n (%)			
Hypertension	2934 (73.1)	2129 (77.0)	.0002
Diabetes	836 (20.8)	497 (18.0)	.0038
Congestive heart failure	753 (18.8)	512 (18.5)	.8089
Prior stroke/TIA/nonCNS SE	720 (17.9)	571 (20.7)	.0050
Prior myocardial infarction	516 (12.8)	172 (6.2)	<.000
Vascular disease <sup>b</sup>	1109 (27.6)	576 (20.8)	<.000
Type of atrial fibrillation, n (%)			<.000
First diagnosed	728 (18.1)	524 (19.0)	
Paroxysmal	1537 (38.3)	1218 (44.1)	
Persistent	601 (15.0)	322 (11.6)	
Permanent	1144 (28.5)	691 (25.0)	
Data missing	6 (0.1)	10 (0.4)	
CHADS <sub>2</sub> score, mean ± SD	1.9 (1.3)	2.1 (1.3)	<.000
CHA <sub>2</sub> DS <sub>2</sub> -VASc score, mean ± SD	2.9 (1.6)	4.1 (1.6)	<.000
HAS-BLED score, mean ± SD	2.0 (1.0)	2.1 (1.0)	<.000
Prior antithrombotic therapy, n (%)	2.0 (1.0)	2.1 (1.0)	.000
Yes	2998 (74.7)	1960 (70.9)	.0000
No	1018 (25.3)	805 (29.1)	
Type of prior antithrombotic therapy, n (%)	1010 (23.0)	000 (Z7.1)	.0046
Vitamin K antagonist	1649 (41.1)	1118 (40.4)	.0040
Direct thrombin inhibitor	122 (3.0)	86 (3.1)	
Direct Factor Xa inhibitor	8 (0.2)	2 (0.1)	
Acetylsalicylic acid	744 (18.5)	479 (17.3)	
, ,	744 (18.5) 51 (1.3)	479 (17.3) 17 (0.6)	
Dual antiplatelet therapy			
Heparin	130 (3.2)	87 (3.1)	
Other antithrombotic therapy	36 (0.9)	19 (0.7)	
Multiple	258 (6.4)	152 (5.5)	0.45
Hospitalized at baseline, n (%)	(05 (15 5)	FAT *** **	.042
Yes	689 (17.2)	537 (19.4)	
No	3326 (82.8)	2228 (80.6)	
Data missing	1 (< 0.05)	0 (0.0)	

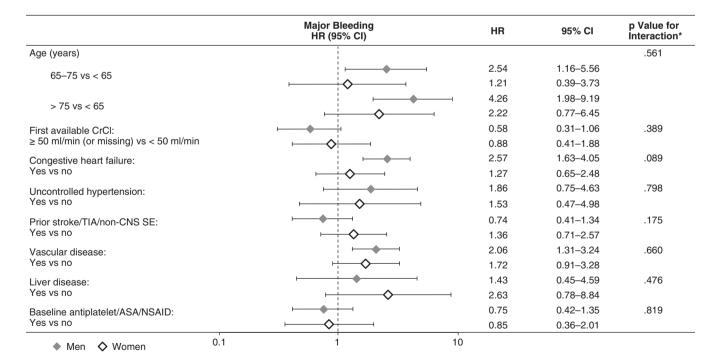
Abbreviations: NonCNS SE, noncentral nervous system systemic embolism; SD, standard deviation; TIA, transient ischemic attack.

 $<sup>^{\</sup>mathrm{a}}$ Based on chi-square test for categorical variables and t-test for continuous variables.

 $<sup>^{\</sup>rm b} {\rm Defined}$  as peripheral artery disease, is chemic heart disease or cerebrovascular disease.

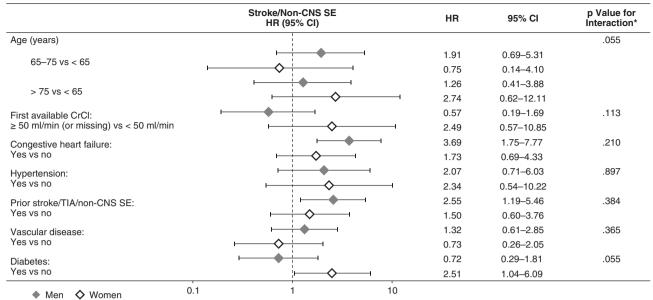
Outcome	Men (N = 4016)		Women (N = 2765)					
	n (%)	Events/100 Patient- Years (95% CI)	n (%)	Events/100 Patient- Years (95% CI)	aHR	95% CI	aHR (95% CI)	p Value
Major bleeding	81 (2.0)	2.2 (1.8–2.8)	47 (1.7)	1.9 (1.4–2.5)	1.39*	0.96–2.01	-	.080
Stroke/non-CNS SE	29 (0.7)	0.8 (0.5–1.1)	22 (0.8)	0.9 (0.6–1.3)	1.04 <sup>†</sup>	0.59–1.84	<b>—</b>	.893
All-cause death	66 (1.6)	1.8 (1.4–2.3)	52 (1.9)	2.1 (1.6–2.7)	1.07 <sup>‡</sup>	0.73–1.58	-	.713
Composite outcome (major bleeding, stroke/non-CNS SE or all-cause death)	152 (3.8)	4.2 (3.6–4.9)	112 (4.1)	4.5 (3.7–5.5)	1.11 <sup>§</sup>	0.85–1.43	<b></b>	.442
Myocardial infarction	18 (0.4)	0.5 (0.3–0.8)	9 (0.3)	0.4 (0.2–0.7)	1.17 <sup>¶</sup>	0.51–2.68	<b>—</b>	.718
						0.1	1	10
						Higher	risk in women Higher risk	in men

FIGURE 1 Adjusted outcomes by gender\*Adjusted for age, first available CrCl, CHF, uncontrolled hypertension, prior stroke/TIA/nonCNS SE, prior bleeding, vascular disease, liver disease and baseline antiplatelets/acetylsalicylic acid/nonsteroidal anti-inflammatory drugs; †adjusted for age, first available CrCl, CHF, hypertension, prior stroke/TIA/nonCNS SE, vascular disease and diabetes mellitus; ‡adjusted for age, first available CrCl, CHF, hypertension, prior stroke/TIA/nonCNS SE, vascular disease mellitus and current smoker; §adjusted for age, first available CrCl, CHF, hypertension, prior bleeding, prior stroke/TIA/nonCNS SE, vascular disease, diabetes mellitus, current smoker, baseline antiplatelets/acetylsalicylic acid/nonsteroidal anti-inflammatory drugs and liver disease; ¶adjusted for age, hypertension, vascular disease, diabetes mellitus and current smoker aHR, adjusted hazard ratio (men vs women); CHF, congestive heart failure; CI, confidence interval; CrCl, creatinine clearance; HR, hazard ratio; nonCNS SE, noncentral nervous system systemic embolism; TIA, transient ischemic attack

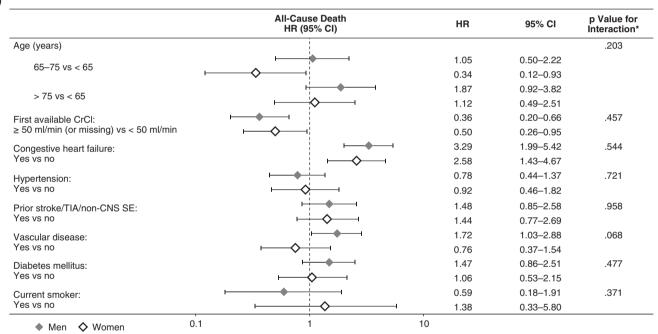


**FIGURE 2** Influence of risk factors on major bleeding by gender \*P value is based on the interaction between gender and the individual risk factor. ASA, acetylsalicylic acid; CI, confidence interval; CrCI, creatinine clearance; HR, hazard ratio; nonCNS SE, noncentral nervous system systemic embolism; NSAID, nonsteroidal anti-inflammatory drug; TIA, transient ischemic attack









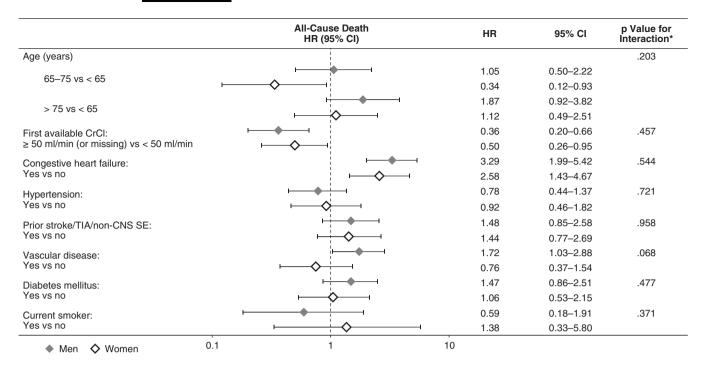
**FIGURE 3** Influence of risk factors on A, stroke/nonCNS SE by gender and B, all-cause death by gender\*P value is based on the interaction between gender and the individual risk factor. CI, confidence interval; CrCl, creatinine clearance; HR, hazard ratio; nonCNS SE, noncentral nervous system systemic embolism; TIA, transient ischemic attack

0.82-1.69; P=.368), stroke/nonCNS SE (HR = 0.90; 95% CI 0.52-1.57; P=.714), all-cause death (HR = 0.87; 95% CI 0.60-1.25; P=.449), the composite of major bleeding, all-cause death, stroke or nonCNS SE (HR = 0.93; 95% CI 0.73-1.18; P=.539), myocardial infarction (HR = 1.37; 95% CI 0.62-3.05; P=.440) or ischemic stroke (HR = .68; 95% CI 0.34-1.37; P=.284).

After adjustment for differences in baseline risk factors, men and women still had similar risks of all major outcomes (Figure 1). There was a nonsignificant trend towards a higher risk of major bleeding in men compared with women (HR = 1.39; 95% CI 0.96-2.01; P = .080).

The risk of stroke/nonCNS SE (HR 1.04; 95% CI 0.59-1.84; P = .893) and all-cause death (HR = 1.07; 95% CI 0.73-1.58; P = .713) were similar between genders. Finally, there were no nominally significant differences between genders in the risk of the composite of major bleeding, all-cause death, stroke or nonCNS SE (HR = 1.11; 95% CI 0.85-1.43; P = .442) or the individual outcomes of myocardial infarction (HR = 1.17; 95% CI 0.51-2.68; P = .718) or ischemic stroke (HR = 0.79; 95% CI 0.39-1.61; P = .518).

Analysis of the influence of different risk factors on major bleeding, stroke/SE, all cause-death and the composite outcome revealed



**FIGURE 4** Influence of risk factors on the composite outcome of major bleeding, all-cause death, stroke or nonCNS SE by gender \*P value is based on the interaction between gender and the individual risk factor. ASA, acetylsalicylic acid; CI, confidence interval; CrCl, creatinine clearance; HR, hazard ratio; nonCNS SE, noncentral nervous system systemic embolism; NSAID, nonsteroidal anti-inflammatory drug; TIA, transient ischemic attack

broadly consistent results between genders. Several nonsignificant trends were observed. Advancing age and congestive heart failure (CHF) tended to be associated with a greater increase in the risk of major bleeding in men than in women, while a history of vascular disease was associated with a nonsignificant increase in the risk of major bleeding in both genders (Figure 2).

No significant interactions were found between gender and risk factors for stroke/SE (Figure 3A). In women, but not men, advancing age tended to increase the risk of stroke/SE, while CHF tended to increase the risk of stroke/SE to a greater extent in men than in women. In women, there was a nonsignificant increase in the risk of stroke/SE for those with diabetes mellitus compared with those without; in contrast, in men there was a nonsignificant decrease in risk of stroke/SE for those with diabetes mellitus compared with those without diabetes.

CHF was an equally important risk factor for death in men and women (Figure 3B), while the risk of death in patients with vascular disease appeared to be nonsignificantly elevated in men but not women. In addition, CHF and advancing age (> 75 years vs < 65 years) were potential risk factors for the composite outcome of major bleeding, stroke/nonCNS SE or death in both genders, while vascular disease and liver disease were associated with a nonsignificant increase in the risk of the composite outcome in men but not women (Figure 4).

## 4 | DISCUSSION

This XANTUS sub-analysis showed that, in this cohort of rivaroxabantreated patients with AF, gender did not affect outcomes and the influence of different risk factors on outcomes was broadly similar between men and women.

At baseline, women were more likely than men to have a history of stroke/TIA/SE, perhaps partly due to their higher mean age. However, these rivaroxaban-treated women were not at higher risk of stroke/SE than men, which is at odds with the inclusion of female gender as a risk factor in the CHA<sub>2</sub>DS<sub>2</sub>-VASc scoring system. <sup>14</sup> Based on the literature, however, there are contradictory data regarding the influence of female gender on stroke risk. In a recent review of 30 studies published since 1999, 17 studies identified female gender as a significant risk factor for stroke, whereas 12 of the remaining 13 studies reporting no differences in stroke risk between men and women.<sup>15</sup> Meta-analyses that predominantly included data from cohort studies have reported women to have a 1.3- to 2-fold higher risk of stroke compared with men.<sup>7,16</sup> In our study, the similar risk of stroke/SE in both genders could also indicate greater effectiveness of rivaroxaban in women compared with men. Because all patients in the study received rivaroxaban treatment, this cannot be assessed by comparison with a control group.

Contemporary prospective registry data report disparate findings on the influence of gender on stroke outcomes; whereas data from the multinational GARFIELD AF and the US-based ORBIT AF registries show a 1.3- to 1.4-fold higher risk of stroke/SE in women compared with men after adjustments for baseline characteristics, in the European PREFER-in-AF registry, men and women had a similar age-and country-adjusted risk of ischemic stroke/TIA/arterial embolism at 1-year follow-up. In all three of the aforementioned registries, anticoagulant use at baseline was similar between men and women. 10,17,18

TABLE 2 Summary of studies assessing the effect of gender on outcomes in patients with atrial fibrillation

	Population age <sup>a</sup> and gender	Reported effect of gender on outcome(s) <sup>b</sup>				
Study	distribution	Stroke/SE	Major bleeding	Mortality		
Randomized controlled trials	5					
Subanalysis of risk factors for major bleeding in ROCKET AF <sup>24</sup>	Median age 73 years, IQR 65,78 40% female patients	NR	Lower risk in women	NR		
Subanalysis of risk factors for major bleeding in ARISTOTLE <sup>25,26</sup>	Median age 70 years, IQR 63,76 35% female patients	NR	Lower risk in women	NR		
Observational studies						
Prospective GARFIELD-AF registry study <sup>10</sup>	Mean age $72 \pm 10.4$ years in women and $68 \pm 11.7$ years in men 44% female patients	Higher risk in women <sup>c</sup>	No significant difference <sup>c</sup>	No significant difference <sup>c</sup>		
Prospective ORBIT AF registry study <sup>17</sup>	Median age 77 (69,83) years in women and 73 (65,80) years in men 42% female patients	Higher risk in women <sup>c</sup>	No significant difference	Lower risk in womer (all-cause and CV death) <sup>c</sup>		
Prospective PREFER registry study <sup>18</sup>	Mean age 70 $\pm$ 10.7 years in men and 74 $\pm$ 9.7 years in women 40% female patients	No significant difference <sup>c</sup>	No significant difference <sup>c</sup>	NR		
Reviews and meta-analyses						
Review of 30 observational and randomized controlled trials <sup>15</sup>	Overall age and gender distribution in patients with AF not reported	Higher risk in women (17 studies); no significant difference (12 studies); higher risk in men (one study)	NR	NR		
Meta-analysis of 30 cohort studies <sup>7</sup>	Age 45 to 83 years Overall proportion of female patients with AF not reported	Higher risk in women	NR	Higher risk in wome (all-cause and CV death)		
Meta-analysis of five randomized controlled trials and 12 prospective observational studies <sup>9</sup>	Mean age 62 to 83 years 28% to 53% female patients	Higher risk in women	NR	NR		
Meta-analysis of six randomized controlled trials <sup>19</sup>	Mean age 70 to 81 years Overall proportion of female patients not reported	No significant difference (with NOACs), or higher risk in women (with VKA therapy)	Lower risk in women (with NOACs), or no difference between genders (with VKA therapy)	NR		

Abbreviations: AF, atrial fibrillation; CV, cardiovascular; IQR, interquartile range; NOAC, nonvitamin K antagonist oral anticoagulant; NR, not reported; SE, systemic embolism; TIA, transient ischemic attack; VKA, vitamin K antagonist.

Consistent with the results of this XANTUS analysis, a meta-analysis of phase III data from the RE-LY, ROCKET AF, AVERROES and ARISTOTLE trials reported that, in patients receiving non-vitamin K antagonist oral anticoagulants, the risk of stroke/SE was similar between men and women. In the same meta-analysis, data from patients treated with vitamin K antagonists in the SPORTIF III-IV, RE-LY, ARISTOTLE, ROCKET AF and BAFTA trials showed that the risk of stroke/SE was higher in women than men. <sup>19</sup> Interestingly, in GARFIELD AF, anticoagulation (which consisted of vitamin K antagonists in about

73% of patients treated, irrespective of gender) appeared to be less effective at reducing the risk of stroke/SE in women than in men.  $^{10}$  Together, these data suggest that gender differences in stroke risk may be more pronounced with vitamin K antagonists than non-vitamin K antagonist oral anticoagulants. The reasons for this are unclear, but may reflect poorer vitamin K antagonist control in women compared with men - indeed, female gender is included as a risk factor in the SAMe-TT<sub>2</sub>R<sub>2</sub> score, which can predict poor international normalized ratio control.  $^{20}$  Further research is needed to investigate

<sup>&</sup>lt;sup>a</sup>Where reported, age is shown as median (IQR) or mean ± SD.

<sup>&</sup>lt;sup>b</sup>Outcome definitions may differ between studies.

<sup>&</sup>lt;sup>c</sup>Adjusted for differences in baseline characteristics.

whether gender differences in stroke risk may be influenced by class of oral anticoagulant.

A recent meta-analysis of data from cohort studies reported a 12% higher risk of all-cause mortality in women compared with men with AF. However, consistent with data from GARFIELD AF, no differences in mortality between genders were found in our study. In contrast, in ORBIT AF, after adjustment for differences in baseline characteristics, mortality was more than 40% lower in women than men. Gender is not included as a risk factor for major bleeding in the HAS-BLED, ATRIA or ORBIT bleeding scores. 21-23 Accordingly, data from the GARFIELD AF, ORBIT AF and PREFER-in-AF registries show no differences in major bleeding outcomes between women and men. 10,17,18 In our study, men tended to have a higher risk of major bleeding than women, although this did not reach nominal statistical significance. Nonetheless, this is broadly consistent with post hoc analyses from ROCKET AF and ARIS-TOTLE trials, which report female gender to be associated with a lower risk of major bleeding in multivariate analyses. 24,25 A meta-analysis has also shown women with AF treated with non-vitamin K antagonist oral anticoagulants have a lower risk of major bleeding than men.<sup>19</sup> Because the ages and gender distributions in the phase III trials, meta-analyses of phase III trials and registry studies were broadly similar, it is unlikely that these characteristics contributed substantially to the different findings of the studies (Table 2).

Our analysis also investigated the influence of different risk factors on treatment-emergent outcomes in men and women, an approach used in the GARFIELD AF study to investigate the influence of gender on outcomes. Although not statistically significant, CHF was a potential risk factor for death in both genders, consistent with GARFIELD AF.<sup>10</sup> Vascular disease tended to be more often associated with worse outcomes in men than women, while diabetes tended to increase the risk of stroke in women, consistent with observations from a cohort of patients without AF.<sup>27</sup> However, trends were not statistically significant and the low event rates (particularly for the individual endpoints) resulted in wide confidence intervals, meaning our findings should be interpreted with caution.

## 4.1 | Limitations

Enrolment into XANTUS was based on voluntary participation by centers and patients, which might have created patient or physician selection bias. Predefined criteria for events and central adjudication are means to ensure internal validity of the results, but replication in independent cohorts is warranted.

Lack of information is a common drawback of real-world studies, and a limitation of this analysis is the fact that data, such as CrCl levels, were missing for some patients. Because the baseline characteristics of patients with unknown CrCl were very similar to those with CrCl >50 mL/minutes, they were included in the same group of patients. Furthermore, the low burden of cardiovascular disease in the group with missing CrCl suggests renal impairment is unlikely to be present in most of these patients. However, the missing CrCl levels in the current study add some uncertainty to the results.

Additionally, because event rates were generally low, the lack of differences in the study outcomes between men and women does not entirely exclude the possibility that there may in fact be some differences between genders in rivaroxaban-treated patients with AF.

#### 5 | CONCLUSIONS

This XANTUS sub-analysis showed that the rates of major bleeding, symptomatic thromboembolic events and death in patients with AF receiving rivaroxaban were similar in men and women; there were no significant differences in risk factors for these outcomes between genders. Further research is needed to better characterize the relative importance of different risk factors on outcomes in men vs women and to determine whether gender differences exist in patients treated with vitamin K antagonists or non-vitamin K antagonist oral anticoagulants.

#### **ACKNOWLEDGEMENTS**

The XANTUS steering committee thanks all patients, caregivers and families who participated in the study as well as the XANTUS investigators and their associated teams. The authors thank Lizahn Zwart for editorial assistance in the preparation of the manuscript, with funding from Bayer AG and Janssen Scientific Affairs, LLC.

#### **CONFLICT OF INTEREST**

A. John Camm has received institutional research grants and personal fees as an advisor or speaker from Bayer, Boehringer Ingelheim, Pfizer/ BristolMyers Squibb and Daiichi Sankyo. Pierre Amarenco has served as a consultant for Bayer, BristolMyers Squibb, Pfizer, Boehringer Ingelheim, Daiichi Sankyo, AstraZeneca, Sanofi, Boston Scientific, Edwards, Lundbeck, Merck and Kowa Pharmaceutical. Sylvia Haas has served as a consultant for Aspen, Bayer, BristolMyers Squibb, Daiichi Sankyo, Pfizer, Portola and Sanofi. Miriam Bach and Silvia Kuhls are employees of Bayer AG. Paulus Kirchhof has received research support from the European Union, the British Heart Foundation (London, UK), the Leducg Foundation (Paris, France), the German Centre for Cardiovascular Research (DZHK, Berlin, Germany) and from several drug and device companies active in AF; he has also received honoraria from several such companies, including Bayer, Boehringer Ingelheim, Pfizer/BristolMyers Squibb and Daiichi Sankyo. He is listed as an inventor on two pending patents held by the University of Birmingham. Marc Lambelet is an employee of Chrestos Concept, which received funding for this analysis from Bayer AG. Alexander G.G. Turpie has been a consultant for Bayer, Janssen Pharmaceutical Research & Development LLC, Astellas, Portola and Takeda.

#### ORCID

A. John Camm https://orcid.org/0000-0002-2536-2871

Paulus Kirchhof https://orcid.org/0000-0002-1881-0197

#### **REFERENCES**

 Kirchhof P, Benussi S, Kotecha D, et al. 2016 ESC Guidelines for the management of atrial fibrillation developed in collaboration with EACTS. Eur Heart J. 2016;37:2893-2962.

- Chugh SS, Havmoeller R, Narayanan K, et al. Worldwide epidemiology of atrial fibrillation: a global burden of disease 2010 study. Circulation. 2014:129:837-847.
- Zoni-Berisso M, Lercari F, Carazza T, Domenicucci S. Epidemiology of atrial fibrillation: European perspective. Clin Epidemiol. 2014;6: 213-220
- 4. Schnabel RB, Yin X, Gona P, et al. 50 year trends in atrial fibrillation prevalence, incidence, risk factors, and mortality in the Framingham Heart Study: a cohort study. *Lancet*. 2015;386:154-162.
- Feinberg WM, Blackshear JL, Laupacis A, Kronmal R, Hart RG. Prevalence, age distribution, and gender of patients with atrial fibrillation. Analysis and implications. Arch Intern Med. 1995;155:469-473.
- Gillis AM. Atrial fibrillation and ventricular arrhythmias: sex differences in electrophysiology, epidemiology, clinical presentation, and clinical outcomes. Circulation. 2017;135:593-608.
- Emdin CA, Wong CX, Hsiao AJ, et al. Atrial fibrillation as risk factor for cardiovascular disease and death in women compared with men: systematic review and meta-analysis of cohort studies. BMJ. 2016;532:h7013.
- Lang C, Seyfang L, Ferrari J, et al. Austrian Stroke Registry Collaborators. Do women with atrial fibrillation experience more severe strokes? Results from the Austrian stroke unit registry. Stroke. 2017:48:778-780.
- Camm AJ, Amarenco P, Haas S, et al. XANTUS: a real-world, prospective, observational study of patients treated with rivaroxaban for stroke prevention in atrial fibrillation. Eur Heart J. 2016;37:1145-1153.
- Camm AJ, Accetta G, Al Mahmeed W, et al. Impact of gender on event rates at 1 year in patients with newly diagnosed non-valvular atrial fibrillation: contemporary perspective from the GARFIELD-AF registry. BMJ Open. 2017;7:e014579.
- Camm AJ, Amarenco P, Haas S, et al. XANTUS: rationale and design of a noninterventional study of rivaroxaban for the prevention of stroke in patients with atrial fibrillation. Vasc Health Risk Manag. 2014;10:425-434.
- Schulman S, Kearon C. Definition of major bleeding in clinical investigations of antihemostatic medicinal products in non-surgical patients. J Thromb Haemost. 2005;3:692-694.
- Bayer AG. Xarelto® (rivaroxaban) Summary of Product Characteristics.
   Bayer AG: Leverkusen, Germany 2020. https://www.ema.europa.eu/documents/product-information/xarelto-epar-product-information\_en.pdf.
- Lip GYH, Nieuwlaat R, Pisters R, Lane DA, Crijns HJGM. Refining clinical risk stratification for predicting stroke and thromboembolism in atrial fibrillation using a novel risk factor based approach: The Euro Heart Survey on Atrial Fibrillation. Chest. 2010;137:263-272.
- Cheng EY, Kong MH. Gender differences of thromboembolic events in atrial fibrillation. Am J Cardiol. 2016;117:1021-1027.
- Wagstaff AJ, Overvad TF, Lip GYH, Lane DA. Is female sex a risk factor for stroke and thromboembolism in patients with atrial fibrillation? A systematic review and meta-analysis. QJM. 2014;107:955-967.
- Piccini JP, Simon DN, Steinberg BA, et al. Differences in clinical and functional outcomes of atrial fibrillation in women and men: two-year results from the ORBIT-AF registry. JAMA Cardiol. 2016;1:282-291.

- Schnabel RB, Pecen L, Ojeda FM, et al. Gender differences in clinical presentation and 1-year outcomes in atrial fibrillation. *Heart*. 2017; 103:1024-1030
- Pancholy SB, Sharma PS, Pancholy DS, Patel TM, Callans DJ, Marchlinski FE. Meta-analysis of gender differences in residual stroke risk and major bleeding in patients with nonvalvular atrial fibrillation treated with oral anticoagulants. *Am J Cardiol*. 2014;113: 485-490.
- Apostolakis S, Sullivan RM, Olshansky B, Lip GYH. Factors affecting quality of anticoagulation control among patients with atrial fibrillation on warfarin: the SAMe-TT<sub>2</sub>R<sub>2</sub> score. *Chest*. 2013;144:1555-1563.
- Pisters R, Lane DA, Nieuwlaat R, de Vos CB, Crijns HJGM, Lip GYH. A novel user-friendly score (HAS-BLED) to assess 1-year risk of major bleeding in patients with atrial fibrillation: the Euro Heart Survey. Chest. 2010;138:1093-1100.
- Fang MC, Go AS, Chang Y, et al. A new risk scheme to predict warfarinassociated hemorrhage: The ATRIA (Anticoagulation and Risk Factors in Atrial Fibrillation) Study. J Am Coll Cardiol. 2011;58:395-401.
- O'Brien EC, Simon DN, Thomas LE, et al. The ORBIT bleeding score: a simple bedside score to assess bleeding risk in atrial fibrillation. Eur Heart J. 2015;36:3258-3264.
- 24. Goodman SG, Wojdyla DM, Piccini JP, et al. ROCKET AF Investigators. Factors associated with major bleeding events: insights from the ROCKET AF trial (rivaroxaban once-daily oral direct factor Xa inhibition compared with vitamin K antagonism for prevention of stroke and embolism trial in atrial fibrillation). J Am Coll Cardiol. 2014;63: 891-900.
- Hylek EM, Held C, Alexander JH, et al. Major bleeding in patients with atrial fibrillation receiving apixaban or warfarin: The ARISTOTLE Trial (Apixaban for reduction in stroke and other thromboembolic events in atrial fibrillation): predictors, characteristics, and clinical outcomes. J Am Coll Cardiol. 2014;63:2141-2147.
- Hylek EM, Held C, Alexander JH, et al. Major bleeding in patients with atrial fibrillation receiving apixaban or warfarin: The ARISTOTLE Trial (Apixaban for Reduction in Stroke and Other Thromboembolic Events in Atrial Fibrillation): predictors, characteristics, and clinical outcomes. J Am Coll Cardiol. 2014;63:2141-2147.
- Almdal T, Scharling H, Jensen JS, Vestergaard H. The independent effect of type 2 diabetes mellitus on ischemic heart disease, stroke, and death: a population-based study of 13,000 men and women with 20 years of follow-up. Arch Intern Med. 2004;164: 1422-1426.

How to cite this article: Camm AJ, Amarenco P, Haas S, et al. Impact of gender: Rivaroxaban for patients with atrial fibrillation in the XANTUS real-world prospective study. *Clin Cardiol.* 2020;1–9. https://doi.org/10.1002/clc.23452